

Chipsmall Limited consists of a professional team with an average of over 10 year of expertise in the distribution of electronic components. Based in Hongkong, we have already established firm and mutual-benefit business relationships with customers from, Europe, America and south Asia, supplying obsolete and hard-to-find components to meet their specific needs.

With the principle of "Quality Parts, Customers Priority, Honest Operation, and Considerate Service", our business mainly focus on the distribution of electronic components. Line cards we deal with include Microchip, ALPS, ROHM, Xilinx, Pulse, ON, Everlight and Freescale. Main products comprise IC, Modules, Potentiometer, IC Socket, Relay, Connector. Our parts cover such applications as commercial, industrial, and automotives areas.

We are looking forward to setting up business relationship with you and hope to provide you with the best service and solution. Let us make a better world for our industry!



### Contact us

Tel: +86-755-8981 8866 Fax: +86-755-8427 6832

Email & Skype: info@chipsmall.com Web: www.chipsmall.com

Address: A1208, Overseas Decoration Building, #122 Zhenhua RD., Futian, Shenzhen, China







#### Features/Benefits

- Sealed against solder and cleaning process contaminants
- Rocker, bushing & case-UL 94V-0
- Small footprint—saves space
- RoHS compliant

#### Typical Applications

- Telecommunications
- Instrumentation
- Computers & peripherals





#### **Specifications**

CONTACT RATING: B contact material: 0.4 VA max. @ 20 V AC or DC max. Q contact material: Copper alloy, silver plated. See page G-43 for additional ratings.

ELECTRICAL LIFE: ETX1 models: 60,000 make-and-break cycles at full load. All other models: 30,000 cycles.

CONTACT RESISTANCE: Below 20 m  $\Omega$  typ. initial @ 2-4 V DC, 100 mA, for both silver and gold plated contacts.

INSULATION RESISTANCE: 10 $^9~\Omega$  min.

DIELECTRIC STRENGTH: 1000 Vrms min. @ sea level.

OPERATING TEMPERATURE: -30°C to 85°C.

SOLDERABILITY: Per MIL-STD-202F method 208D, or EIA RS-186E method 9 (1 hour steam aging).

PACKAGING: Surface mount switches standard in tape and reel packaging, see page G-45 for drawings and reel information.

#### **Materials**

CASE & BUSHING: Glass filled nylon 6/6, flame retardant, heat stabilized (UL 94V-0) or glass filled 4/6 nylon, flame retardant, heat stabilized (UL 94V-0).

ACTUATOR: Nylon, black standard. Internal o-ring seal standard with all actuators. SA surface mount: High temperature material, glass filled 46 nylon, flame retardant, heat stabilized (UL 94V-0).

SWITCH SUPPORT: Brass, matte-tin plated.

CONTACTS & TERMINALS: B contact material: Copper alloy, with gold plate over nickel plate. Q contact material: Copper alloy, silver plated. See page G-43 for additional contact materials.

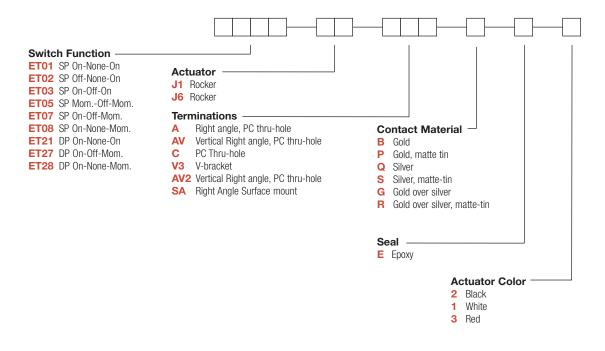
TERMINAL SEAL: Epoxy.

NOTE: Any models supplied with Q. B. G. S. P & R contact material are RoHS compliant.

NOTE: Specifications and materials listed above are for switches with standard options. For information on specific and custom switches, consult Customer Service Cent

#### **Build-A-Switch**

To order, simply select desired option from each category and place in the appropriate box. Available options are shown and described on pages G-40 thru G-44. For additional options not shown in catalog, consult Customer Service Center. All models are process sealed to withstand machine soldering temperatures and pressure wash cleaning methods.





Dimensions are shown: Inches (mm) Specifications and dimensions subject to change

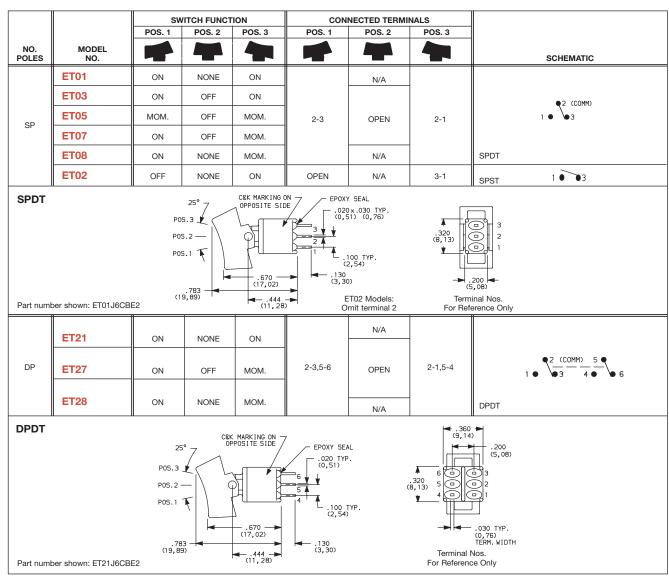




# Rocker

## **ET Series Sealed Subminiature Rocker Switches**

#### SWITCH FUNCTION -----



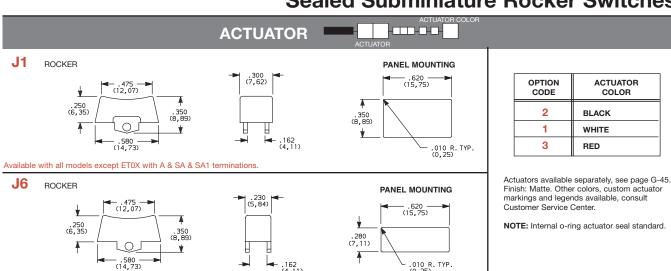
MOM. = Momentary

All models c with all options when ordered with G, S, R or Q contact material.



Dimensions are shown: Inches (mm) Specifications and dimensions subject to change





NOTE: Internal o-ring actuator seal standard.

ACTUATOR COLOR

BLACK

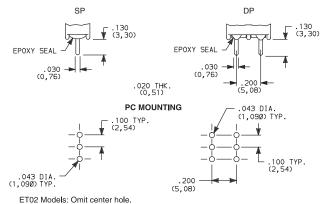
WHITE

RED

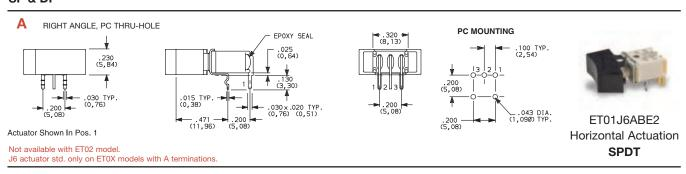
#### **TERMINATIONS**

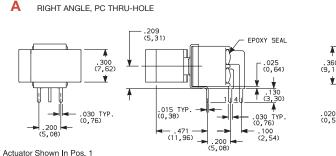


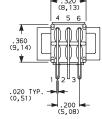
Standard with ET0X model with A & SA & SA1 terminations



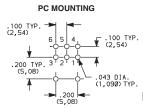
#### SP & DP







G-41

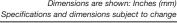




ET21J1ABE2 Horizontal Actuation

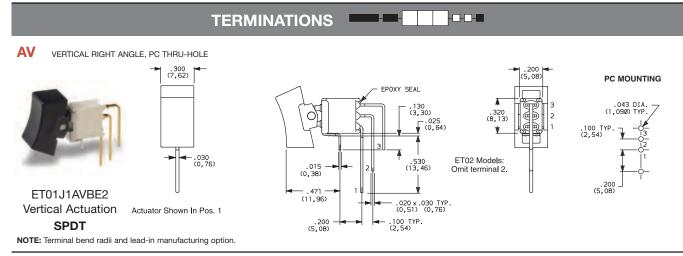
**DPDT** 







Rocker



PC MOUNTING

7, 300

10, 11)

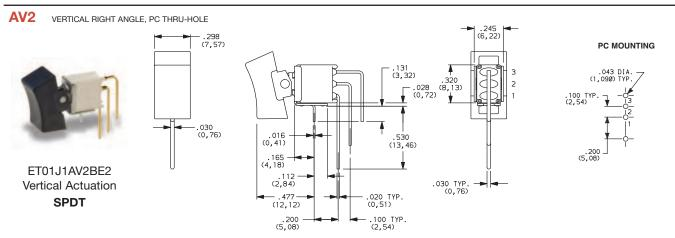
PC MOUNTING

130

1, 200 TYP.

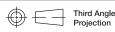
1, 200 TY

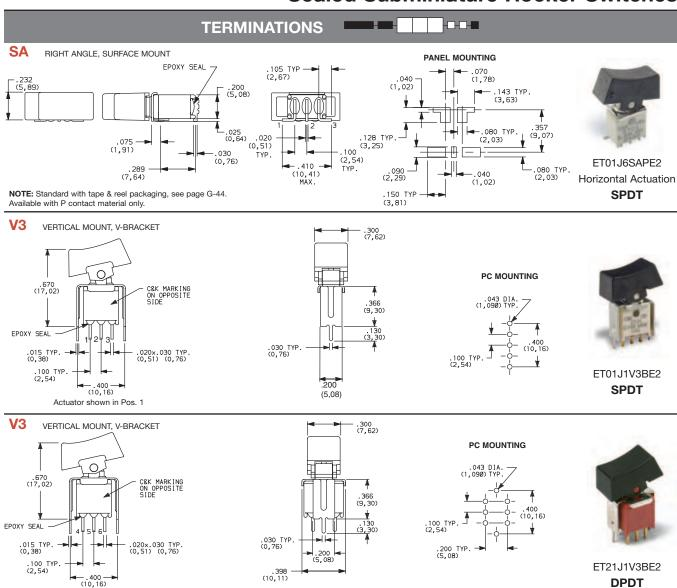
NOTE: Terminal bend radii and lead-in manufacturing option.











#### **CONTACT MATERIAL**

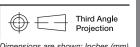
OPTION CODE	CONTACT MATERIAL	TERMINAL PLATING		RATINGS
В	GOLD <sup>1</sup>	GOLD <sup>1</sup>	LOW LEVEL/	O A VA MAY & SO V AO OD DO MAY
Р	GOLD	MATTE-TIN <sup>6</sup>	DRY CIRCUIT	0.4 VA MAX. @ 20 V AC OR DC MAX.
Q	SILVER <sup>4,5</sup>	SILVER 5	POWER	ETX1 MODELS: 3 AMPS @ 120 V AC OR 28 V DC.
S	0.2.2.	MATTE-TIN <sup>6</sup>		ALL OTHER MODELS: 2 AMPS @ 120 V AC OR 28 V DC.
G	GOLD OVER SILVER <sup>2,3</sup>	GOLD <sup>3</sup>	LOW LEVEL/DRY MAX. OR 3 AMPS @120 V AC C CIRCUIT OR POWER ALL OTHER MODELS: 0.4 VA M	ETX1 MODELS: 0.4 VA MAX @ 20 V AC OR DC MAX. OR 3 AMPS @120 V AC OR 28 V DC.
R		MATTE-TIN <sup>6</sup>		ALL OTHER MODELS: 0.4 VA MAX @ 20 V AC OR DC MAX. OR 2 AMPS @ 120 V AC OR 28 V DC.

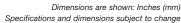
G-43

Actuator shown in Pos. 1

NOTE: Any models supplied with Q, B, G, S, P & R contact material are RoHS compliant.

All models c with all options when ordered with G, Q, S & R contact material.







<sup>\*</sup> Note: See Technical Data section of this catalog for RoHS compliant and compatible definitions and specifications.

<sup>&</sup>lt;sup>1</sup> CONTACTS & TERMINALS: Copper alloy, with gold plate over nickel plate.

 $<sup>^{2}</sup>$  END CONTACTS: Coin silver, with gold plate over nickel plate.

 $<sup>^{\</sup>mbox{\scriptsize 3}}$  CENTER CONTACTS & ALL TERMINALS: Copper alloy, with gold plate

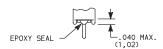
 $<sup>^{\</sup>rm 4}$  END CONTACTS: Coin silver, silver plated.

<sup>&</sup>lt;sup>5</sup> CENTER CONTACT & ALL TERMINALS: Copper alloy, silver plated.

<sup>&</sup>lt;sup>6</sup> TERMINALS: Copper alloy, with matte-tin over nickel plate.



E EPOXY SEAL



#### **AVAILABLE HARDWARE**

J1 Actuator



PART NO.

261A01000 WHITE 261A02263 BLACK 261A03000 RED

Material: Nylon Finish: Matte

NOT AVAILABLE WITH A, SA, SA1

J6 Actuator



PART NO.

621C01000 WHITE 621C02263 BLACK 621C03000 RED

Material: Nylon Finish: Matte

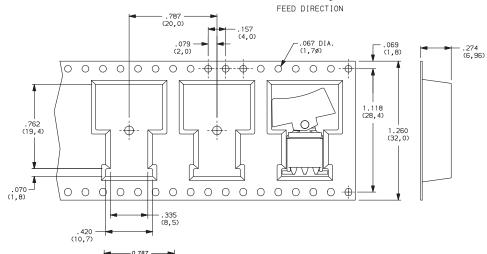
For Hi Temp, Consult Factory

**NOTE:** Other colors available, consult Customer Service Center.

#### **TAPE & REEL SA TERMINATION**

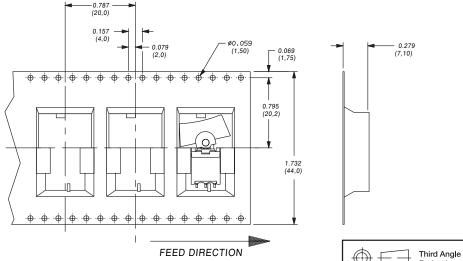


REEL INFORMATION			
OUTSIDE DIAMETER	13.00 (330,0)		
PILOT HOLE	.512 (13,0)		
QUANTITY PER REEL	500		



ET01J6SA1BE (SHOWN)

REEL INFORMATION				
OUTSIDE DIAMETER	13.00 (330,0)			
PILOT HOLE	.795 (20,20)			
QUANTITY PER REEL	450			



Rocker



Dimensions are shown: Inches (mm) Specifications and dimensions subject to change