imall

Chipsmall Limited consists of a professional team with an average of over 10 year of expertise in the distribution of electronic components. Based in Hongkong, we have already established firm and mutual-benefit business relationships with customers from, Europe, America and south Asia, supplying obsolete and hard-to-find components to meet their specific needs.

With the principle of "Quality Parts, Customers Priority, Honest Operation, and Considerate Service", our business mainly focus on the distribution of electronic components. Line cards we deal with include Microchip, ALPS, ROHM, Xilinx, Pulse, ON, Everlight and Freescale. Main products comprise IC, Modules, Potentiometer, IC Socket, Relay, Connector. Our parts cover such applications as commercial, industrial, and automotives areas.

We are looking forward to setting up business relationship with you and hope to provide you with the best service and solution. Let us make a better world for our industry!



Contact us

Tel: +86-755-8981 8866 Fax: +86-755-8427 6832 Email & Skype: info@chipsmall.com Web: www.chipsmall.com Address: A1208, Overseas Decoration Building, #122 Zhenhua RD., Futian, Shenzhen, China





Amplifier Built-in Ultra-minute Photoelectric Sensor





The World's No. 1 in Compactness

* Among photoelectric sensors with built-in amplifier, as of June 2015 (survey by our company)





EX-Z SERIES

Ultra-minute Photoelectric Sensor Amplifier Built-in

The World's Smallest* Size

* Among photoelectric sensors with built-in amplifier, as of June 2015 (survey by our company)

Unit volume ratio reduced by about 50%*


* As compared to EX-10 series

The world's thinnest* sensor dimension of 3 mm 0.118 in has been achieved by utilizing new semiconductor packaging technology that does not use wire bonding. The small unit size allows installation of sensors in a narrow space where only a conventional fiber sensor head could be installed before. The built-in amplifier also saves on installation space.

* Among photoelectric sensors with built-in amplifier, as of June 2015 (survey by our company)

EX-Z13

Sensing range: 500 mm 19.685 in Repeatability: 0.05 mm 0.002 in or less Minimum sensing object: ø1.0 mm ø0.039 in opaque object



EX-Z12□

Sensing range: 200 mm 7.874 in Repeatability: 0.03 mm 0.001 in or less Minimum sensing object: ø0.5 mm ø0.020 in opaque object

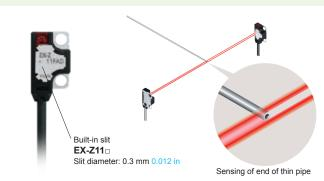
EX-Z11

Sensing range: 50 mm 1.969 in Repeatability: 0.02 mm 0.001 in or less Minimum sensing object: ø0.3 mm ø0.012 in opaque object

Small-object sensing capability

Capable of sensing an extremely small ø0.3 mm ø0.012 in object without slit EX-Z11

A slit is provided on the front side of the main sensor body. The sensor can detect a Ø0.3 mm Ø0.012 in object (the smallest-object sensing capability in the industry*) without using an optional slit. *Among photoelectric sensors with built-in amplifier, as of June 2015 (survey by our company)



Capability to sense a small ø1.0 mm ø0.039 in object over long distance EX-Z13


The high-brightness 4-element red LED provides strong light emission stably over a long period of time. In spite of the extremely small size, both front sensing and side sensing units can sense a small $\emptyset 1.0 \text{ mm } \emptyset 0.039 \text{ in object from a long distance of 500 mm}$ 19.685 in. Since the spotlight is clearly visible, the sensing position can be easily confirmed.




A wide range of applications

Inflection resistant cable type available for all models

Inflection resistant cable type with improved flex resistance is available for all models. Select the model suitable for your specific application. The standard type comes with lead wires with the same diameter as previous models, but the outside diameter of the cable is 2.0 mm 0.079 in and thinner than the cables of the **EX-10** series. This facilitates cable routing.



Examples of applications



Detection of parts in parts feeder

IP67 protective structure

The sensors features an IP67 protective structure to allow their use in process lines where water is used or splashed.

Rust-resistant stainless steel sensor mounting brackets and screws are available.

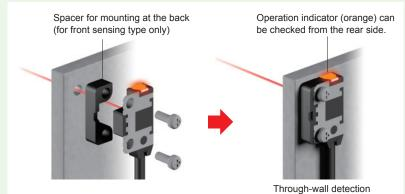
Note: If water splashes on the sensor during sensing operation, it may sense water as an object.







A variety of mounting brackets are available!

A spacer for mounting at the back (1 type) for through-wall sensing and sensor mounting brackets (3 types) are available to meet a diversity of sensor installation needs.





Detection of presence / absence of test tube tray



ORDER GUIDE

Turne		A		Model No. (Note)		Output
	Туре	Appearance	Sensing range	NPN output	PNP output	operation
			50 mm 1.969 in	EX-Z11FA	EX-Z11FA-P	Light-ON
			50 mm 1.969 m	EX-Z11FB	EX-Z11FB-P	Dark-ON
			200 mm 7.874 in	EX-Z12FA	EX-Z12FA-P	Light-ON
				EX-Z12FB	EX-Z12FB-P	Dark-ON
	þ		500 mm 19.685 in	EX-Z13FA	EX-Z13FA-P	Light-ON
	ensir			EX-Z13FB	EX-Z13FB-P	Dark-ON
	Front sensing		50 mm 1.969 in	EX-Z11FA-R	EX-Z11FA-P-R	Light-ON
	Front Inflection resistant cable			EX-Z11FB-R	EX-Z11FB-P-R	Dark-ON
	istan			EX-Z12FA-R	EX-Z12FA-P-R	Light-ON
	u res		200 mm 7.874 in	EX-Z12FB-R	EX-Z12FB-P-R	Dark-ON
_	sction		500 mm 19.685 in	EX-Z13FA-R	EX-Z13FA-P-R	Light-ON
Thru-beam	Infle			EX-Z13FB-R	EX-Z13FB-P-R	Dark-ON
hru-t	I			EX-Z11A	EX-Z11A-P	Light-ON
-			50 mm 1.969 in	EX-Z11B	EX-Z11B-P	Dark-ON
			200 mm 7.874 in	EX-Z12A	EX-Z12A-P	Light-ON
				EX-Z12B	EX-Z12B-P	Dark-ON
	0		500 mm 19.685 in	EX-Z13A	EX-Z13A-P	Light-ON
	Side sensing			EX-Z13B	EX-Z13B-P	Dark-ON
	de se			EX-Z11A-R	EX-Z11A-P-R	Light-ON
	Sid Sid		50 mm 1.969 in	EX-Z11B-R	EX-Z11B-P-R	Dark-ON
	Side Inflection resistant cable			EX-Z12A-R	EX-Z12A-P-R	Light-ON
	L res		200 mm 7.874 in	EX-Z12B-R	EX-Z12B-P-R	Dark-ON
	ction		500 mm 19.685 in	EX-Z13A-R	EX-Z13A-P-R	Light-ON
	Infle			EX-Z13B-R	EX-Z13B-P-R	Dark-ON

Note: Mounting bracket is not supplied with the sensor. Please select from the range of optional sensor mounting brackets (**MS-EXZ-**□).

Note: The model No. with "E" shown on the label affixed to the thru-beam type sensor is the emitter, "D" shown on the label is the receiver.

OPTIONS

Designation	Model No.	Description		
	MS-EXZ-1	L-shaped mounting bracket (SUS304) for front sensing and side sensing ty (2 sets are required)		
Sensor mounting bracket	MS-EXZ-2 Mounting bracket (SUS304) for front sensing type (2 sets are required)			
	MS-EXZ-3	Mounting bracket (SUS304) for side sensing type (2 sets are required)		
Spacer for mounting at the back	MS-EXZ-4	Spacer for mounting at the back (polyacetal) for front sensing type		

Sensor mounting bracket

Spacer for mounting at the back • MS-EXZ-1 • MS-EXZ-2 • MS-EXZ-4 • MS-EXZ-3 1 Material: Stainless steel Material: Polyacetal (SUS304) Material: Stainless steel Material: Stainless steel Two M2 (length 4 mm M2 (length: 10 mm 0.394 in) (SUS304) (SUS304) 0.157 in) pan head screws and two M2 (length 8 mm screws, nuts, spring washers and flat washers Two M2 (length 4 mm Two M2 (length 8 mm 0.315 in) pan head screws are attached. 0.157 in) pan head screws are attached. 0.315 in) pan head screws are attached. are attached. (20 pieces each)

SPECIFICATIONS

//		Turne	Thru-beam						
	、 、	Туре	Front sensing	Side sensing	Front sensing	Side sensing	Front sensing	Side sensing	
Item	Model No. (Note 2)	Light-ON	EX-Z11FA(-P)(-R)	EX-Z11A(-P)(-R)	EX-Z12FA(-P)(-R)	EX-Z12A(-P)(-R)	EX-Z13FA(-P)(-R)	EX-Z13A(-P)(-R)	
		Dark-ON	EX-Z11FB(-P)(-R)	EX-Z11B(-P)(-R)	EX-Z12FB(-P)(-R)	EX-Z12B(-P)(-R)	EX-Z13FB(-P)(-R)	EX-Z13B(-P)(-R)	
Sens	sing distanc	е	50 mm ⁻	1.969 in	200 mm	7.874 in	500 mm	19.685 in	
Minimum sensing object			(Completely beam interrupted object) (Completely beam interrupted object) (Completely beam interrupted object) (Completely beam interrupted object) (Setting distance between emitter) (Setting distance between emitter) (Setting distance between emitter)		(Completely beam (Setting distance	in opaque object interrupted object) between emitter 00 mm 19.685 in			
Hyst	teresis				·		1		
	eatability pendicular t	o sensing axis)	0.02 mm 0.0	01 in or less	0.03 mm 0.0	01 in or less	0.05 mm 0.002 in or less		
Sup	ply voltage		12 to 24 V DC ±10 % Ripple P-P 10 % or less						
Curr	ent consum	ption	Emitter: 10 mA or less, Receiver: 10 mA or less						
Output			<npn output="" type=""> <pnp output="" type=""> NPN open-collector transistor PNP open-collector transistor • Maximum sink current: 20 mA • Maximum source current: 20 mA • Applied voltage: 30 V DC or less (between output and 0 V) • Residual voltage: 1.5 V or less (at 20 mA sink current) • Residual voltage: 1.5 V or less (at 20 mA sink current) • Residual voltage: 1.5 V or less (at 20 mA sink current)</pnp></npn>						
	Short-circu	it protection	Incorporated						
Res	ponse time		0.5 ms or less						
Ope	ration indica	ator	Orange LED (Lights up when the sensing output is ON)						
Stab	ility indicato	r	Green LED (Lights up under the stable light received condition or the stable dark condition)						
	Protection		IP67 (IEC)						
nce	Ambient te	emperature	-10 to +55 °C 14 to +131 °F (No dew condensation or icing allowed), Storage: -30 to +70 °C -22 to +158 °F						
Environment resistance	Ambient h	umidity	35 to 85 % RH, Storage: 35 to 85 % RH						
it res	Ambient ill	uminance	Incandescent light: 5,000 {x at the light-receiving face						
mer	Voltage wit	thstandability	1,000 V AC for one min. between all supply terminals connected together and er			ogether and enclosure	9		
/iron	Insulation	resistance	20 M Ω or more, with 250 V DC megger between all supply terminals connected together and				nclosure		
Еŋ	Vibration r	esistance	10 to 500 Hz frequency, 3 mm 0.118 in amplitude in X, Y and Z directions for two hours each						
	Shock resi	stance	500 m/s ² acceleration (50 G approx.) in X, Y and Z directions for three times each						
Ligh	t emitting el	ement	Red LED (Peak emission wavelength: 650 nm 0.026 mil, modulated)						
Grou	Grounding		Floating						
Material			Enclosure: PBT, Lens: Polycarbonate, Metallic part: Stainless steel (SUS304) (SUS301 for rear side of front sensing type)						
Cable (Note 3)		0.1 mm ² 3-core (emitter: 2-core) cabtyre cable, 2 m 6.562 ft long							
Cable extension			Extension up to total 50 m 164 ft is possible with 0.3 mm ² , or more, cable (both emitter and receiver).						
Weight			Net weight (each emitter and receiver): 15 g approx., Gross weight: 35 g approx.						
Acce	essories		M2 mounting screws: 1 set (front sensing type: 6 mm 0.236 in in length; side sensing type: 10 mm 0.394 in in length)						

Notes: 1) Where measurement conditions have not been specified precisely, the conditions used were an ambient temperature of +23°C 73°F.

2) Model Nos. having the "-P" are PNP output type and model Nos. having the "-R" are inflection resistant cable type.

3) The inflection resistant cable type has a 0.1 mm² 3-core (thru-beam type emitter: 2-core) flexible cabtyre cable, 2 m 6.562 ft long.

PRECAUTIONS FOR PROPER USE

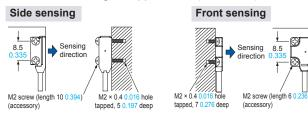
• Never use this product as a sensing device for personnel protection.

In case of using sensing devices for personnel protection, use products which meet laws and standards, such as OSHA, ANSI
or IEC etc., for personnel protection applicable in each region or country.

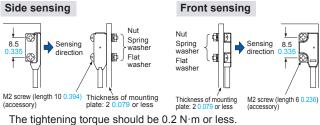
Mounting

.

• In case of mounting on tapped holes (Unit: mm in)



In case of using attached screws and nuts (Unit: mm in)



The tightening torque should be 0.2 $\textrm{N}{\cdot}\textrm{m}$ or less.

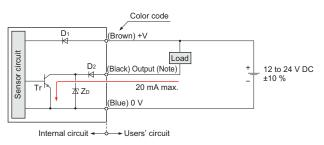
Other

• Do not use during the initial transient time (0.5 sec. approx.) after the power supply is switched on.

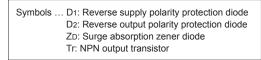
I/O CIRCUIT DIAGRAMS

NPN output type

I/O circuit diagram

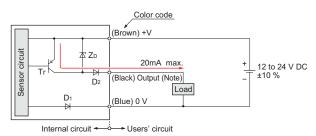


Note: The emitter does not incorporate the output.

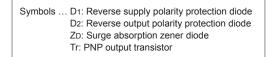


PNP output type

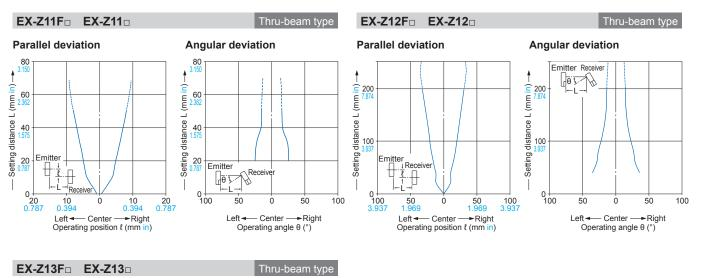
I/O circuit diagram



Note: The emitter does not incorporate the output.

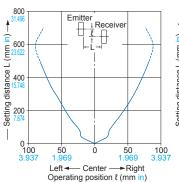


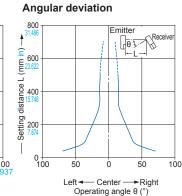
SENSING CHARACTERISTICS (TYPICAL)



Parallel deviation

n Δn

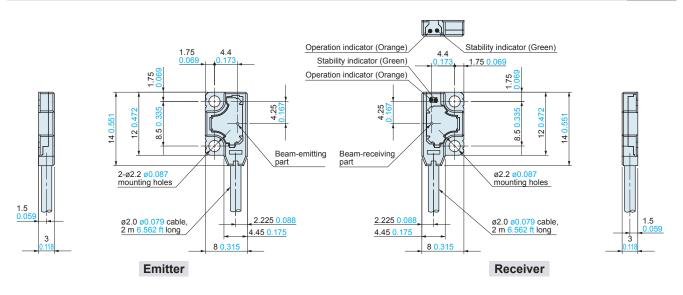




DIMENSIONS (Unit: mm in)

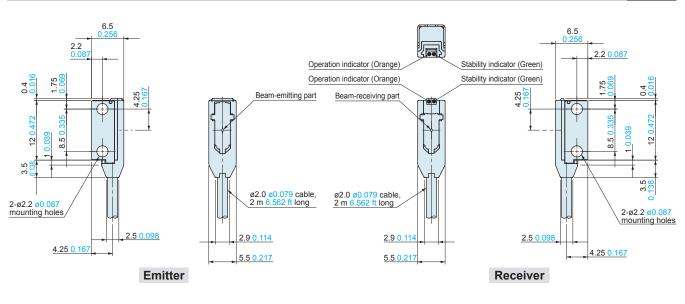
The CAD data can be downloaded from the website.

EX-Z11F EX-Z12F EX-Z13F



Sensor

Sensor

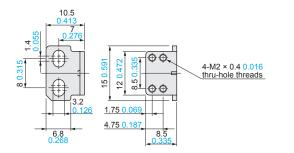


MS-EXZ-1

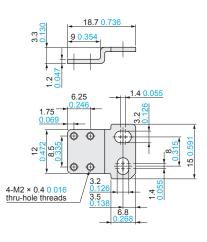
Sensor mounting bracket (Optional)

MS-EXZ-2

Sensor mounting bracket (Optional)



Material: Stainless steel (SUS304) Two M2 (length 4 mm 0.157 in) pan head screws and two M2 (length 8 mm 0.315 in) pan head screws are attached.



Material: Stainless steel (SUS304) Two M2 (length 4 mm $0.157\ \text{in})$ pan head screws are attached.

DIMENSIONS (Unit: mm in)

MS-EXZ-3

Sensor mounting bracket (Optional)

17.7 0.697 7.5 0.295 0.138 0.35 0.390 0.138 0.055 0.126 0.126 0.126 0.268



EX Family Products



Disclaimer

The applications described in the catalog are all intended for examples only. The purchase of our products described in the catalog shall not be regarded as granting of a license to use our products in the described applications. We do NOT warrant that we have obtained some intellectual properties, such as patent rights, with respect to such applications, or that the described applications may not infringe any intellectual property rights, such as patent rights, of a third party.

Please contact:

Panasonic Industrial Devices SUNX Co., Ltd.

2431-1 Ushiyama-cho, Kasugai-shi, Aichi, 486-0901, Japan Global Sales Department Telephone: +81-568-33-7861 Facsimile: +81-568-33-8591 panasonic.net/id/pidsx/global



All Rights Reserved © Panasonic Industrial Devices SUNX Co., Ltd. 2015

Spacer for mounting at the back (Optional)

The CAD data can be downloaded from the website.

MS-EXZ-4

Material: Polyacetal Set of 10 pieces M2 (length: 10 mm 0.394 in) screws, nuts, spring washers and flat washers are attached. (20 pieces each)