imall

Chipsmall Limited consists of a professional team with an average of over 10 year of expertise in the distribution of electronic components. Based in Hongkong, we have already established firm and mutual-benefit business relationships with customers from, Europe, America and south Asia, supplying obsolete and hard-to-find components to meet their specific needs.

With the principle of "Quality Parts, Customers Priority, Honest Operation, and Considerate Service", our business mainly focus on the distribution of electronic components. Line cards we deal with include Microchip, ALPS, ROHM, Xilinx, Pulse, ON, Everlight and Freescale. Main products comprise IC, Modules, Potentiometer, IC Socket, Relay, Connector. Our parts cover such applications as commercial, industrial, and automotives areas.

We are looking forward to setting up business relationship with you and hope to provide you with the best service and solution. Let us make a better world for our industry!



Contact us

Tel: +86-755-8981 8866 Fax: +86-755-8427 6832 Email & Skype: info@chipsmall.com Web: www.chipsmall.com Address: A1208, Overseas Decoration Building, #122 Zhenhua RD., Futian, Shenzhen, China



Chip Attenuator 0404

Type: EXB24AT (Unbalanced π type)

Type: **EXB24AB (Balanced O type)**

Features

EXB24AT type : Unbalanced π type

- Unbalanced π type attenuator circuit in one chip(1.0 mm × 1.0 mm)
- Mounting occupation area reduction : about 50 % reduction compared with an attenuator circuit consisting of three 0402 chip resistors, almost equal to an attenuator circuit consisting of three 0201 chip resistors
- \bullet Mounting cost reduction : Mounting times 3 times \rightarrow 1 time
- Attenuation : 1 dB to 10 dB

EXB24AB type : Balanced O type

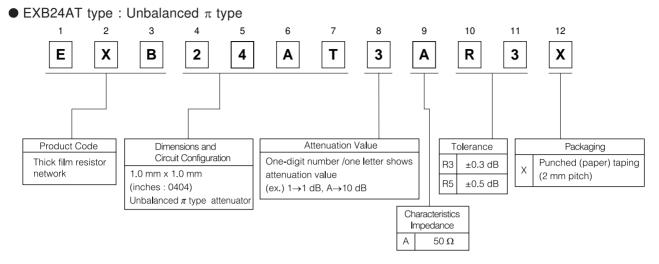
- Balanced O type attenuator circuit in one chip(1.0 mm × 1.0 mm)
- Mounting occupation area reduction : about 64 % reduction compared with an attenuator circuit consisting of four 0402 chip resistors, about 26 % reduction compared with attenuator circuit consisting of four 0201 chip resistors
- Mounting cost reduction : Mounting times 4 times \rightarrow 1 time
- Attenuation : 0 dB to 10 dB

Recommended Applications

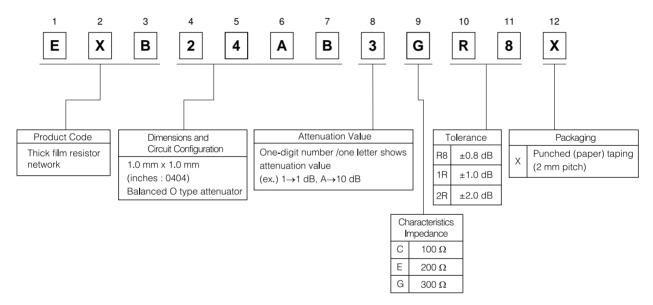
 Attenuation / level control / impedance matching of high frequency signals of communication equipment; cellular phones(GSM, CDMA, PDC, etc.), PHS, PDA, for example.

Chip Attenuator

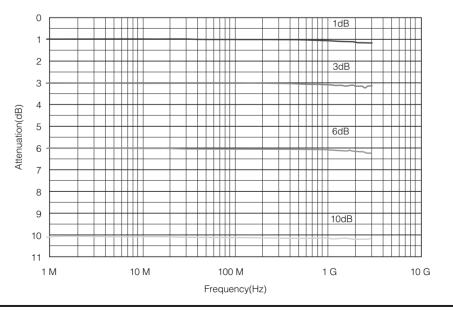
Explanation of Part Numbers



• EXB24AB type : Balanced O type

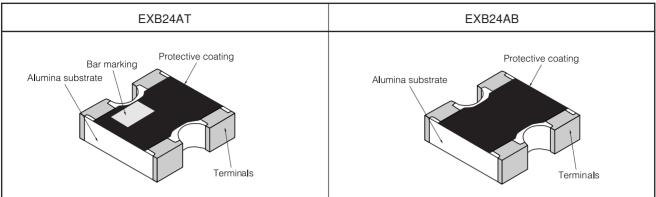


Attenuation-Frequency Characteristics (typical) (EXB24AT type)




Design, Specifications are subject to change without notice. Ask factory for technical specifications before purchase and/or use. Whenever a doubt about safety arises from this product, please inform us immediately for technical consultation without fail.

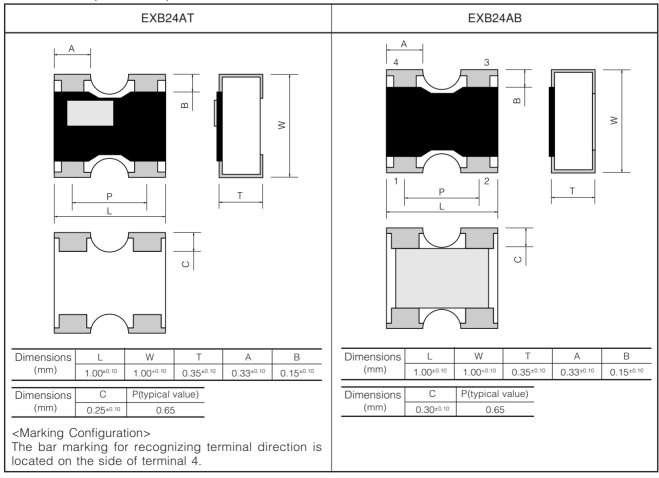
Construction



Circuit Configuration



Dimensions (not to scale)



Design, Specifications are subject to change without notice. Ask factory for technical specifications before purchase and/or use. Whenever a doubt about safety arises from this product, please inform us immediately for technical consultation without fail.

Chip Attenuator

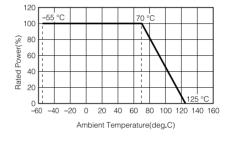
Ratings

Item	EXB24AT	EXB24AB	
Attenuation Value	1 dB, 2 dB, 3 dB, 4 dB, 5 dB, 6 dB, 10 dB* 0 dB, 1 dB, 2 dB, 3 dB, 6 dB, 10 dB*		
Attenuation Value Tolerance	1 dB, 2 dB, 3 dB, 4 dB, 5 dB : ± 0.3 dB	0 dB to 3 dB : ± 0.8 dB	
	6 dB, 10 dB : ± 0.5 dB	6 dB : ± 1.0 dB	
		10 dB : ± 2.0 dB	
Characteristic Impedance	50 Ω*	100 Ω, 200 Ω, 300 Ω*	
Power Rating	0.04 W /package 0.04 W /package		
Frequency Range	DC to 2 GHz	DC to 2.5 GHz	
VSWR	10.14	1.2 Max.(typical value)	
(Voltage Standing Wave Ratio)	1.3 Max.	1.5 Max.(0 dB, typical value)	
Number of Resistors	3 resistors	4 resistors	
Number of Terminals	4 terminals 4 terminals		
Category Temperature Range		−55 °C to +125 °C	
(Operating Temperature Range)	–55 °C to +125 °C		

*Please inquire about the other attenuator value / characteristics impedance.

Power Derating Curve

For resistors operated in ambient temperature above 70°C, power rating shall be derated in accordance with the figure on the right.



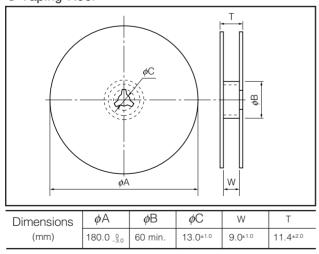
Packaging Methods

• Standard Quantity

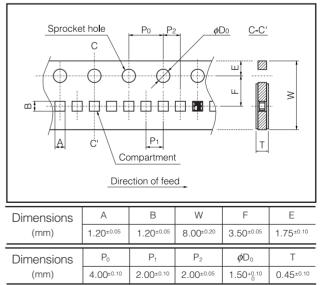
Type (inches)	Thickness (mm)	Weight (mg)	Punched (Paper) Taping (2 mm Pitch)
EXB24AT/AB (0404)	0.35	1.1	10000 pcs./reel

Taping Dimensions

• Taping Reel



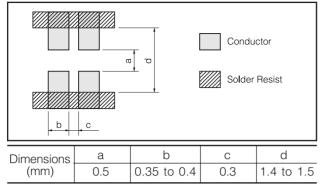
• Punched (Paper) Taping



<Product direction in the chip pocket of carrier tape> Products shall be sealed so as to locate the terminal 1 and 2 on the side of feeding direction in the chip pocket.

Design, Specifications are subject to change without notice. Ask factory for technical specifications before purchase and/or use. Whenever a doubt about safety arises from this product, please inform us immediately for technical consultation without fail.

Recommend Land Pattern



▲ Safety Precautions

1. Soldering

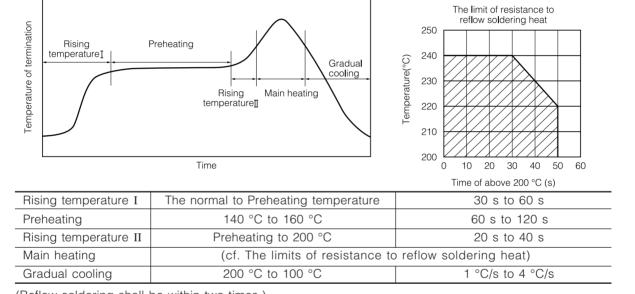
Recommendation for soldering method is noted below.

Reflow soldering

Precautions and recommendations are described below.

•Please inquire with us when you use the different conditions.

•Please measure a temperature of terminations and study the solderability for every type of board before using.



(Reflow soldering shall be within two times.)

 Flow soldering We cannot recommend the flow soldering, because a solder bridge may occur owing to narrow 0.65 mm pitch.

- Iron soldering
 ①Solder at 280 °C max. and 3 seconds max. with the soldering iron tip.
 ②The soldering iron tip shall not touch the protective coating of the part.
- Use rosin type flux. Do not use high-activity flux (the chlorine content is 0.2 wt % or more).
- Allow enough preheating so that the difference of soldering temperature and temperature of surface of the part is 100 °C or less. This temperature difference shall be kept in rapid cooling by immersion into solvent.

• Use of more solder results in more mechanical stress to the part resulting in cracking or impaired characteristics. Avoid excessive amount of solder.

- 2. Cleaning
 - Residual flux after board washing may cause solder migration. Carefully check the status of board washing.

Study the type and amount of flux to be used when no washing is made. Study the type of water-soluble flux and cleaning agent and drying condition when water washing is done. Confirm they will not cause any trouble.

- 3. Others
 - Take necessary precautions to avoid any abnormal stress caused by bending of board.
 - Do not use the product in dewy atmosphere.