

Chipsmall Limited consists of a professional team with an average of over 10 year of expertise in the distribution of electronic components. Based in Hongkong, we have already established firm and mutual-benefit business relationships with customers from, Europe, America and south Asia, supplying obsolete and hard-to-find components to meet their specific needs.

With the principle of "Quality Parts, Customers Priority, Honest Operation, and Considerate Service", our business mainly focus on the distribution of electronic components. Line cards we deal with include Microchip, ALPS, ROHM, Xilinx, Pulse, ON, Everlight and Freescale. Main products comprise IC, Modules, Potentiometer, IC Socket, Relay, Connector. Our parts cover such applications as commercial, industrial, and automotives areas.

We are looking forward to setting up business relationship with you and hope to provide you with the best service and solution. Let us make a better world for our industry!



Contact us

Tel: +86-755-8981 8866 Fax: +86-755-8427 6832

Email & Skype: info@chipsmall.com Web: www.chipsmall.com

Address: A1208, Overseas Decoration Building, #122 Zhenhua RD., Futian, Shenzhen, China










Chip Resistor Array

Type: **EXB 14V, 18V, 24V, 28V, N8V, 2HV, 34V, V4V, 38V, V8V, S8V**

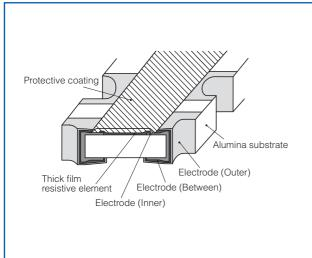


Features

- High density
 - 2 resistors in 0.8 mm \times 0.6 mm size / 0302 inch size : EXB14V 4 resistors in 1.4 mm \times 0.6 mm size / 0502 inch size : EXB18V
 - 2 resistors in 1.0 mm × 1.0 mm size / 0404 inch size : EXB24V
 - 4 resistors in 2.0 mm × 1.0 mm size / 0804 inch size : EXB28V, EXBN8V
 - 8 resistors in 3.8 mm × 1.6 mm size / 1506 inch size : EXB2HV
 - 2 resistors in 1.6 mm \times 1.6 mm size / 0606 inch size : EXB34V, EXBV4V
 - 4 resistors in 3.2 mm × 1.6 mm size / 1206 inch size : EXB38V, EXBV8V
 - 4 resistors in 5.1 mm × 2.2 mm size / 2009 inch size : EXBS8V
- Improvement of placement efficiency
 - Placement efficiency of Chip Resistor Array is two, four or eight times of the flat type chip resistor
- Reference Standard...IEC 60115-9, JIS C 5201-9, EIAJ RC-2129
- AEC-Q200 qualified (EXB2, EXB3)
- RoHS compliant
- As for Packaging Methods, Land Pattern, Soldering Conditions and Safety Precautions, Please see Data Files

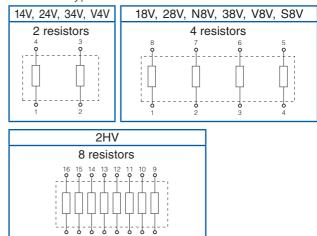


Construction (Example : Concave Terminal)



Schematics

Isolated type



Ratings

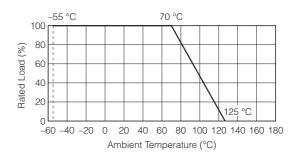
Ite	Specifications			
Resistance Range	10 Ω to 1 $\text{M}\Omega$: E24 series			
Resistance Toleran	J:±5 %			
	14V,24V,V4V,34V	4 terminal		
Number of Terminals	18V,28V,N8V,38V,V8V,S8V	8 terminal		
	2HV	16 terminal		
Number of Resistors	14V,24V,V4V,34V	2 element		
	18V,28V,N8V,38V,V8V,S8V	4 element		
	2HV	8 element		
	14V,N8V	0.031 W/element		
Power Rating at 70 °C	18V	0.031 W/element (0.1 W/package)		
	24V,28V,V4V,34V,V8V,38V	0.063 W/element		
	S8V	0.1 W/element		
	2HV	0.063 W/element (0.25 W/package)		

	ı	Specifications			
		14V,18V	12.5 V		
	iting Element	2HV	25 V		
	Voltage ⁽¹⁾	24V,28V,N8V,38V,34V,V4V,V8V	50 V		
		S8V	100 V		
		14V,18V	25 V		
Max	imum Overload	2HV	50 V		
	Voltage (2)	24V,28V,N8V,38V,34V,V4V,V8V	100 V		
		S8V	200 V		
	Т	±200×10 ⁻⁶ /°C			
Category Temperature Range		mperature Range	–55 °C to 125 °C		
		14V,18V	0.5 A		
ray	Rated Current	2HV,24V,28V,N8V,38V,34V,V4V,V8V	1 A		
Jumper Array		S8V	2 A		
npe	Maximum	14V,18V	1 A		
Jur	Overload	2HV,24V,28V,N8V,38V,34V,V4V,V8V	2 A		
	Current	S8V	4 A		

⁽¹⁾ Rated Continuous Working Voltage (RCWV) shall be determined from RCWV=√Power Rating × Resistance Value, or Limiting Element Voltage listed above, whichever less.

Power Derating Curve

For resistors operated in ambient temperatures above 70 °C, power rating shall be derated in accordance with the figure on the right.

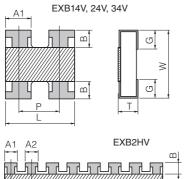


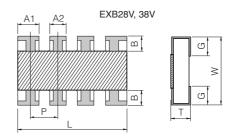
⁽²⁾ Overload (Short-time Overload) Test Voltage (SOTV) shall be determined from SOTV=2.5 × RCWV or max. Overload Voltage listed above whichever less.

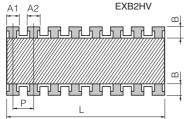


Dimensions in mm (not to scale)

(1) Convex Terminal type







Part No. (inch size)	Dimensions (mm)								Mass (Weight)
	L	W	T	A1	A2	В	Р	G	[g/1000 pcs.]
EXB14V (0201×2)	0.80 ^{±0.10}	0.60 ^{±0.10}	0.35 ^{±0.10}	0.35 ^{±0.10}	_	0.15 ^{±0.10}	(0.50)	0.15 ^{±0.10}	0.5
EXB24V (0402×2)	1.00 ^{±0.10}	1.00 ^{±0.10}	0.35 ^{±0.10}	0.40 ^{±0.10}	_	0.18 ^{±0.10}	(0.65)	0.25 ^{±0.10}	1.2
EXB28V (0402×4)	2.00 ^{±0.10}	1.00 ^{±0.10}	0.35 ^{±0.10}	0.45 ^{±0.10}	0.35 ^{±0.10}	0.20 ^{±0.10}	(0.50)	0.25 ^{±0.10}	2.0
EXB2HV (0402×8)	3.80 ^{±0.10}	1.60 ^{±0.10}	0.45 ^{±0.10}	0.35 ^{±0.10}	0.35 ^{±0.10}	0.30 ^{±0.10}	(0.50)	0.30 ^{±0.10}	9.0
EXB34V (0603×2)	1.60 ^{±0.20}	1.60 ^{±0.15}	0.50 ^{±0.10}	0.65 ^{±0.15}	_	0.30 ^{±0.20}	(0.80)	0.30 ^{±0.20}	3.5
EXB38V (0603×4)	3.20 ^{±0.20}	1.60 ^{±0.15}	0.50 ^{±0.10}	0.65 ^{±0.15}	0.45 ^{±0.15}	0.30 ^{±0.20}	(0.80)	0.35 ^{±0.20}	7.0

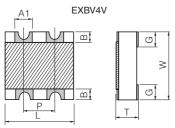
σį

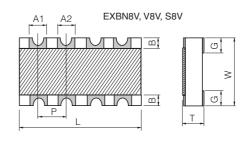
O,

≷

(2) Concave Terminal type

() Reference





Part No.	Dimensions (mm)								Mass (Weight)
(inch size)	L	W	Т	A1	A2	В	Р	G	[g/1000 pcs.]
EXBN8V (0402×4)	2.00 ^{±0.10}	1.00 ^{±0.10}	0.45 ^{±0.10}	0.30 ^{±0.10}	0.30 ^{±0.10}	0.20 ^{±0.15}	(0.50)	0.30 ^{±0.15}	3.0
EXBV4V (0603×2)	1.60+0.20	1.60+0.20	0.60 ^{±0.10}	0.60 ^{±0.10}	_	0.30 ^{±0.15}	(0.80)	0.45 ^{±0.15}	5.0
EXBV8V (0603×4)	3.20+0.20	1.60+0.20	0.60 ^{±0.10}	0.60 ^{±0.10}	0.60 ^{±0.10}	0.30 ^{±0.15}	(0.80)	0.45 ^{±0.15}	10
EXBS8V (0805×4)	5.08+0.20	2.20+0.20	0.70 ^{±0.20}	0.80 ^{±0.15}	0.80 ^{±0.15}	0.50 ^{±0.15}	(1.27)	0.55 ^{±0.15}	30

(3) Flat Terminal type

A1 A2	EXB18V	
		5
		5
P		T

Part No. (inch size)	Dimensions (mm)						Mass (Weight)		
	L	W	Т	A1	A2	В	Р	G	[g/1000 pcs.]
EXB18V (0201×4)	1.40±0.10	0.60±0.10	0.35±0.10	0.20±0.10	0.20±0.10	0.10±0.10	(0.40)	0.20±0.10	1.0

) Reference

() Reference