

Chipsmall Limited consists of a professional team with an average of over 10 year of expertise in the distribution of electronic components. Based in Hongkong, we have already established firm and mutual-benefit business relationships with customers from, Europe, America and south Asia, supplying obsolete and hard-to-find components to meet their specific needs.

With the principle of "Quality Parts, Customers Priority, Honest Operation, and Considerate Service", our business mainly focus on the distribution of electronic components. Line cards we deal with include Microchip, ALPS, ROHM, Xilinx, Pulse, ON, Everlight and Freescale. Main products comprise IC, Modules, Potentiometer, IC Socket, Relay, Connector. Our parts cover such applications as commercial, industrial, and automotives areas.

We are looking forward to setting up business relationship with you and hope to provide you with the best service and solution. Let us make a better world for our industry!



Contact us

Tel: +86-755-8981 8866 Fax: +86-755-8427 6832

Email & Skype: info@chipsmall.com Web: www.chipsmall.com

Address: A1208, Overseas Decoration Building, #122 Zhenhua RD., Futian, Shenzhen, China









PSE Technology Corporation

SPECIFICATION FOR APPROVAL

CUSTOMER	
NOMINAL FREQUENCY	8.000000 MHz
PRODUCT TYPE	TYPE F9 5x3.2 GLASS SEALED CRYSTAL
PART NUMBER	F90800021
CUSTOMER P/N	
ISSUE DATE	May 16, 2013
VERSION	В

APPROVED	PREPARED	QA			
Brenda	Nikbi Lu	Bedrycri			
APPROVED BY CUSTOMER					

PSE Technology Corporation

No.2, Tzu-Chiang 5th Rd., Chung Li Industrial Park, Chung Li City, Taoyuan County, Taiwan (R.O.C.) TEL:886-3-451-8888 FAX:886-3-461-3865 http://www.saronix-ecera.com.tw/

*RoHS Exemption

Please return one copy with approval to PSE-TW

*HF-Halogen Free

*REACH Compliant

A Company of PERICOM Semiconductor Corporation

E0-R-4-014 Rev.E

VER.B 16-MAY-13

VERSION HISTORY

Version No.	Version Date	Customer Receipt Date	Supplier Receipt Date	Description	Notes
Α	Jan. 6, 2012			Initial Release	
В	May. 16, 2013			Updated mechanical drawing	

VER.B 16-MAY-13

ELECTRICAL SPECIFICATIONS

Item	Symbol	Specifications	Units	Notes
Nominal Frequency	Fn	8.000000	MHz	
Mode of Oscillation	MO	AT Cut-Fundamental		
Calibration Load Capacitance	CL	18	pF	
Calibration Tolerance	FL	± 20	ppm	at 25°C±3°C
Operating Temperature Range	TR	-40 to +85	°C	
Frequency Stability(Frequency Deviation over the Operating Temperature Range)	F/T	± 30	ppm	Reference to the Frequency at 25°C
Operating Drive Level		10	μW	
Maximum Drive Level		100	μW	
Equivalent Series Resistance	ESR	100	Ω	Max.
Shunt Capacitance	C0	5	pF	Max.
Aging at 25°C		± 5	ppm	Max, 1st year
Storage Temperature		-55 to +125	°C	
Insulation Resistance		500	МΩ	Min

VER.B 16-MAY-13

RELIABILITY SPECIFICATIONS

MECHANICAL AND ENVIRONMENTAL RATINGS:

a)FINE LEAK TEST: JESD22-A109 (Condition 1A)

b)GROSS LEAK TEST: JESD22-A109 (Condition C)

c)MOISTURE RESISTANCE: JESD22-A113

d)SHOCK: JESD22-B104 (Condition B)

e)SOLDERABILITY: (RoHS version): J-STD-002

f)VIBRATION: JESD22-B103

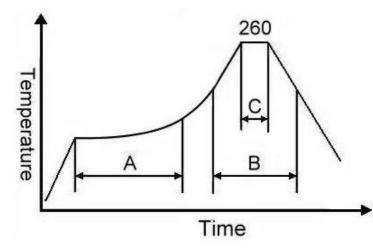
g)SOLVENT RESISTANCE: JESD22-B107

h)RESISTANCE TO SOLDERING HEAT (RoHS version): J-STD-020D Table 5.2 Pb free devices (3 cycles max)

Note:

SUGGESTED IR REFLOW PROFILE

*As per IPC-JEDEC J-STD-020D



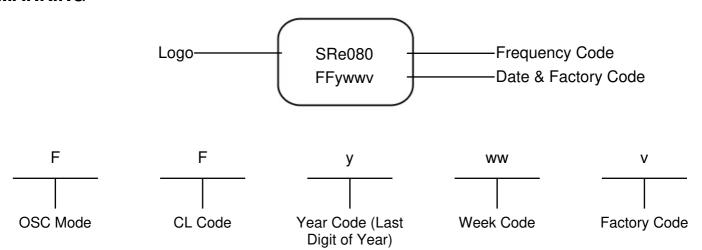
	Stage	Temperature	76
V1020			_

	Stage	Temperature	Time
Α	Preheat	150~200°C	60~120 Sec
В	Primary Heat	217°C	60~150 Sec
С	Peak	260°C	10 Sec

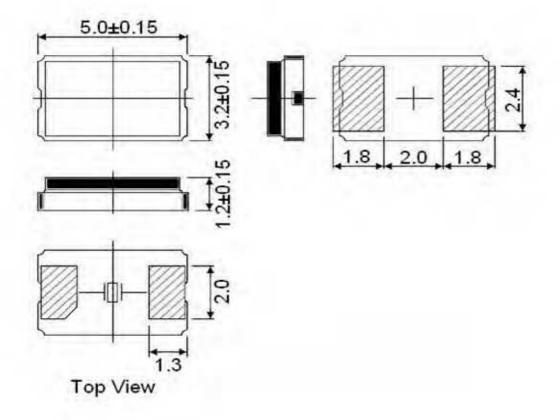
For soldering reflow profile and reliability test ratings go to: http://www.pericom.com/pdf/sre/reflow.pdf

VER.B 16-MAY-13

MARKING



MECHANICAL DRAWINGS (Scale: None. Dimensions are in mm.)

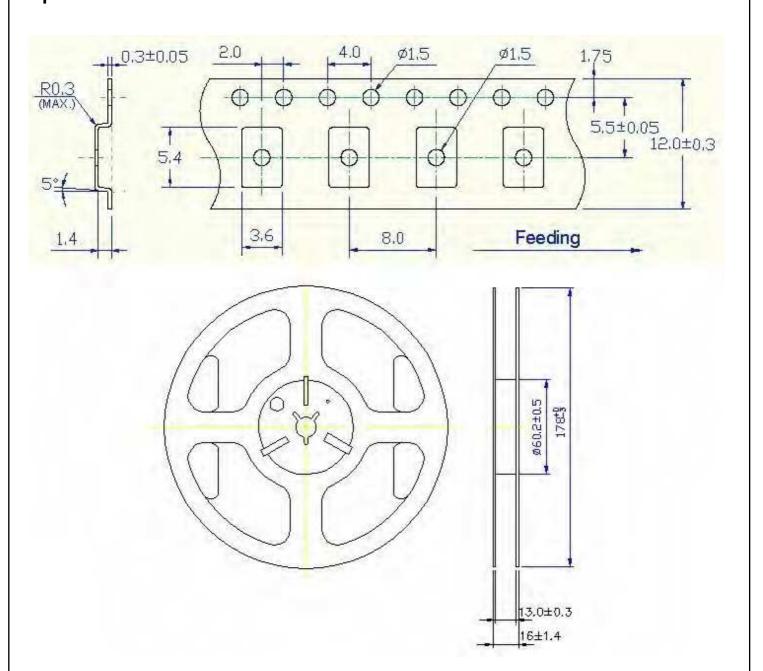


Note:

Pin shape is only for reference, and the Pin with chamfer or without chamfer is based on the real product.

VER.B 16-MAY-13

Tape & Reel



- 1. 230mm minimum leafer which consist of carrier and/or tape followed by a minimum of 160mm of empty carrier tape sealed with cover tape.
- 2. 160mm minimum trailer of empty carrier tape sealed with cover tape.

VER.B 16-MAY-13

