imall

Chipsmall Limited consists of a professional team with an average of over 10 year of expertise in the distribution of electronic components. Based in Hongkong, we have already established firm and mutual-benefit business relationships with customers from, Europe, America and south Asia, supplying obsolete and hard-to-find components to meet their specific needs.

With the principle of "Quality Parts, Customers Priority, Honest Operation, and Considerate Service", our business mainly focus on the distribution of electronic components. Line cards we deal with include Microchip, ALPS, ROHM, Xilinx, Pulse, ON, Everlight and Freescale. Main products comprise IC, Modules, Potentiometer, IC Socket, Relay, Connector. Our parts cover such applications as commercial, industrial, and automotives areas.

We are looking forward to setting up business relationship with you and hope to provide you with the best service and solution. Let us make a better world for our industry!



Contact us

Tel: +86-755-8981 8866 Fax: +86-755-8427 6832 Email & Skype: info@chipsmall.com Web: www.chipsmall.com Address: A1208, Overseas Decoration Building, #122 Zhenhua RD., Futian, Shenzhen, China





FD Series Crystal Clock Oscillator (XO) Legacy S1632 Series 5.0 x 3.2mm

1.8V CMOS Low Jitter XO





5.0 x 3.2mm Ceramic SMD

Product Features

- 1 to 133 MHz Frequency Range
- <1 ps RMS jitter with fundamental or overtone design
- Low power standby mode
- Pb-free and RoHS/Green compliant

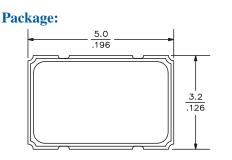
Product Description

The FD Series 1.8V crystal clock oscillator achieves superb jitter and stability over a broad range of operating conditions and frequencies. The output clock signal, generated internally with a non-PLL oscillator design, is compatible with LVCMOS/LVTTL logic levels. The device, available on tape and reel, is contained in a 5.0 x 3.2mm surface-mount ceramic package.

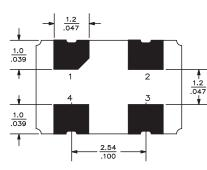
Applications

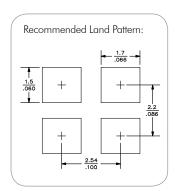
The FD Series is ideal for compact, highdensity applications requiring low jitter or tight stability, including:

- Ethernet
- Fibre Channel
- Serial Attached SCSI (SAS)
- Server & Storage platforms
- SONET/SDH linecards
- T1/E1, T3/E3 linecards
- DSLAM
- 802.11a/b/g WiFi







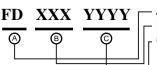


Pin Functions:

Pin	Function			
1	OE Function			
2	Ground			
3	Clock Output			
4	V _{DD}			

1

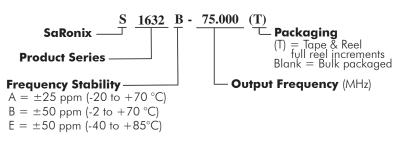
Part Ordering Information:



A: Product Family B: XXX = Frequency Code C: YYYY = Specification Code

Following the above format, Saronix-eCera part numbers will be assigned upon confirmation of exact customer requirements.

Legacy Ordering Information - For Reference Only:



SaRonix-eCera™ is a Pericom® Semiconductor company • US: +1-408-435-0800 TW: +886-3-4518888 • www.saronix-ecera.com



SaRonix-eCera

FD Series Crystal Clock Oscillator (XO) Legacy S1632 Series | 5.0 x 3.2mm

Electrical Performance

P	arameter	Min.	Тур.	Max.	Units	Notes	
Output Frequen	су	1		133	MHz	As specified	
Supply Voltage		1.62	1.80	1.98	V		
Supply Current, Output Enabled				15	mA	1 to 32 MHz	
				25		32 to 50 MHz	
				35		50 to 133 MHz	
Supply Current,	Standby Mode			10	μΑ	Output Hi-Z	
Frequency Stabi	ility			±20 to ±50	ppm	See Note 1 below	
Operating Temperature Range		-20		+70	°C	Commercial (standard)	
		-40		+85		Industrial (standard)	
Output Logic 0,	VOL			10% V _{DD}	V		
Output Logic 1,	V _{OH}	90% V _{DD}			V		
Output Load				15	pF	See Note 2 below	
Duty Cycle		45		55	%	Measured 50% V _{DD}	
D' 1 D 11	up to 32 MHz			7			
Rise and Fall Time	32 to 70 MHz			5	ns	Measured 20/80% of waveform	
Time	70 to 133 MHz			2.5			
Jitter, Phase	1 to 133 MHz			1	ps RMS (1-o)	10kHz to 20 MHz frequency band	
Jitter, Accumulated	up to 70 MHz			5	$p_{\rm C} \rm DMS (1 -)$	20.000 adjacent periods	
	70 to 133 MHz			3	ps RMS (1-σ)		
Jitter,	up to 70 MHz			50	1 . 1	100,000 rendem periods	
Total	70 to 133 MHz			30	ps pk-pk	100.000 random periods	

Notes:

 Stability includes all combinations of operating temperature, load changes, rated input (supply) voltage changes, initial calibration tolerance (25°C), aging (1 year at 25°C average effective ambient temperature), shock and vibration.

For specifications othere than those listed, please contact sales.

Output Enable / Disable Function

Parameter	Min.	Тур.	Max.	Units	Notes
Input Voltage (pin 1), Output Enable	0.7			V	or open
Input Voltage (pin 1), Output Disable (low power standby)			0.3	V	Output is Hi-Z
Internal Pullup Resistance	50			kΩ	
Output Disable Delay			100	ns	
Output Enable Delay			10	ms	

Absolute Maximum Ratings

Parameter	Min.	Тур.	Max.	Units	Notes
Storage Temperature	-55		+125	°C	

SaRonix-eCera™ is a Pericom® Semiconductor company • US: +1-408-435-0800 TW: +886-3-4518888 • www.saronix-ecera.com

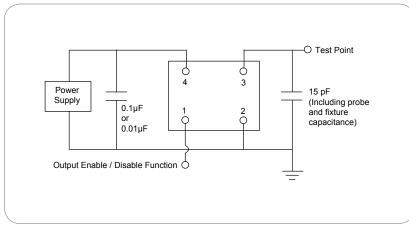


1.8V CMOS Low Jitter XO FD

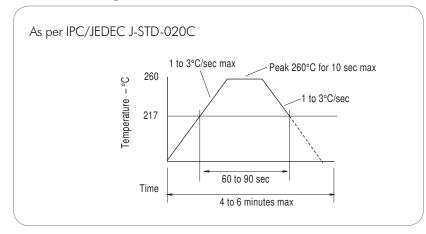
SaRonix-eCera

FD Series Crystal Clock Oscillator (XO) Legacy S1632 Series | 5.0 x 3.2mm

Test Circuit



Reflow Soldering Profile



Reliability Test Ratings

This product is rated to meet the following test conditions:

Туре	Parameter	Test Condition
Mechanical	Shock	MIL-STD-883, Method 2002, Condition B
Mechanical	Solderability	JESD22-B102-D Method 2 (Preconditioning E)
Mechanical	Terminal strength	MIL-STD-883, Method 2004, Condition D
Mechanical	Gross leak	MIL-STD-883, Method 1014, Condition C
Mechanical	Fine leak	MIL-STD-883, Method 1014, Condition A2 ($R_1 = 2x10^{-8}$ atm cc/s)
Mechanical	Solvent resistance	MIL-STD-202, Method 215
Environmental	Thermal shock	MIL-STD-883, Method 1011, Condition A
Environmental	Moisture resistance	MIL-STD-883, Method 1004
Environmental	Vibration	MIL-STD-883, Method 2007, Condition A
Environmental	Resistance to soldering heat	J-STD-020C Table 5-2 Pb-free devices (2 cycles max)

SaRonix-eCera™ is a Pericom® Semiconductor company • US: +1-408-435-0800 TW: +886-3-4518888

