# imall

Chipsmall Limited consists of a professional team with an average of over 10 year of expertise in the distribution of electronic components. Based in Hongkong, we have already established firm and mutual-benefit business relationships with customers from, Europe, America and south Asia, supplying obsolete and hard-to-find components to meet their specific needs.

With the principle of "Quality Parts, Customers Priority, Honest Operation, and Considerate Service", our business mainly focus on the distribution of electronic components. Line cards we deal with include Microchip, ALPS, ROHM, Xilinx, Pulse, ON, Everlight and Freescale. Main products comprise IC, Modules, Potentiometer, IC Socket, Relay, Connector. Our parts cover such applications as commercial, industrial, and automotives areas.

We are looking forward to setting up business relationship with you and hope to provide you with the best service and solution. Let us make a better world for our industry!



## Contact us

Tel: +86-755-8981 8866 Fax: +86-755-8427 6832 Email & Skype: info@chipsmall.com Web: www.chipsmall.com Address: A1208, Overseas Decoration Building, #122 Zhenhua RD., Futian, Shenzhen, China



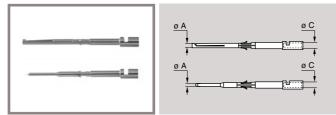
## Accessories

## FGG-EGG Insulator for crimp contacts



Contact configuration	Insulator part number		
Contact conniguration	For plug	For socket	
306	FGG.3P.306.ML	EGG.3P.406.ML	
310	FGG.3P.310.ML	EGG.3P.410.ML	
314	FGG.3P.314.ML	EGG.3P.414.ML	

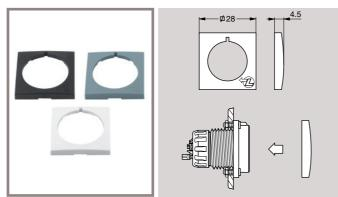
## FGG-EGG Earthing contacts



## GEB Plastic nut



## EBG Finishing cover



Note: all dimensions are in millimeters

## **FGG-EGG** Crimp contacts, kit with the number of contacts in a tube



Contact	øΑ	øC	Contact pa	art number
configuration	(mm)	(mm)	Male	Female
306	0.9	1.1	FGG.3P.306.ZZYT	EGG.3P.306.ZZYT
310	0.9	1.1	FGG.3P.310.ZZYT	EGG.3P.310.ZZYT
314	0.9	1.1	FGG.3P.314.ZZYT	EGG.3P.314.ZZYT

Туре	øΑ	ø A ø C (mm) (mm)	Contact part number		
туре	(mm)		Male	Female	
306 - 310	0.9	2.0	FGG.3P.561.ZZY	EGG.3P.661.ZZY	
314 - 318	0.9	2.0	FGG.3P.561.ZZY	EGG.3P.661.ZZY	
709 - 809	0.9	2.0	FGG.3P.561.ZZY	EGG.3P.661.ZZY	
96H - 92H	0.9	2.0	FGG.3P.561.ZZY	EGG.3P.661.ZZY	
96K - 92K	0.9	2.0	FGG.3P.561.ZZY	EGG.3P.661.ZZY	

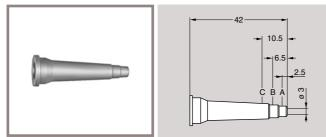
Part Number	Mat.	Colours
GEB.3P.240.UB	PSU	white
GEB.3P.240.UG	PSU	grey
GEB.3P.240.UN	PSU	black

Part Number	Mat.	Colours
EBG.3P.260.UB	PSU	white
EBG.3P.260.UG	PSU	grey
EBG.3P.260.UN	PSU	black

**Note:** a finishing cover is supplied with all EBG fixed sockets with a square flange. Models EBG sockets, with a square flange, can also be mounted without using the fixing screws.



### GMA Bend relief



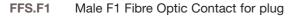
Part Number	Cut	Cable ø (mm)		
i art Number	Cui	min.	max.	
	-	3.0	3.9	
	A	4.0	4.9	
GMA.3P.050.SN	В	5.0	5.9	
	С	6.0	7.0	
Material: Black thermoplastic rubber				

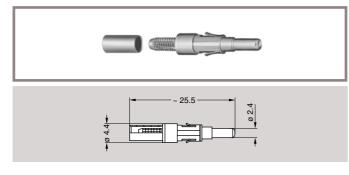
**Note:** the cable entry of the FGG plugs can be fitted with a flexible bend relief which can accommodate cables of 3 to 7 mm in diameter. The adjustment to the diameter is done by cutting the conical end. The bend relief is mounted inside the nut. The cable must have a sheath with a large enough diameter in order to be held by the clamping system.

## Fibre optic contact

PSS.F1

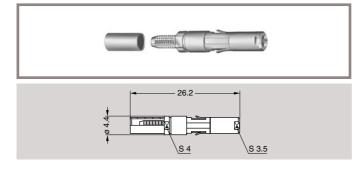
For the hybrid type LV + fibre optic, fibre optic contacts must be ordered separately.



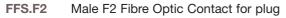


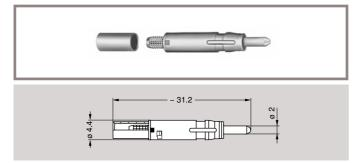
Reference	Ferrule inside ø (µm)	Fibre type
FFS.F1.GB1.ACE30	235	HCS
FFS.F1.HB1.AAE30	335	HCS
FFS.F1.JB1.AAE30	435	HCS
FFS.F1.KB1.AAE30	640	HCS
FFS.F1.RB1.AAE30	1100	Polymer

Note: other ferrule inside diameter, consult us.



Female F1 Fibre Optic Contact for socket





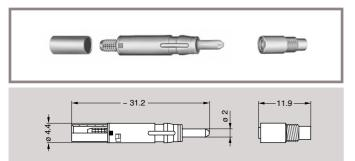
Note: all dimensions are in millimeters.

Reference	Ferrule inside ø (µm)	Fibre type
PSS.F1.GB1.ACE30	235	HCS
PSS.F1.HB1.AAE30	335	HCS
PSS.F1.JB1.AAE30	435	HCS
PSS.F1.KB1.AAE30	640	HCS
PSS.F1.RB1.AAE30	1100	Polymer

Note: other ferrule inside diameter, consult us.

Reference	Ferrule inside ø (µm)	Fibre type
FFS.F2.BA2.LCE30	125	9/125
FFS.F2.BB2.LCE30	126	9/125
FFS.F2.BD2.LCE30	128	50/125
FFS.F2.BD2.LCE30	128	62.5/125
FFS.F2.FB2.LCE30	144	100/40

#### PSS.F2 Female F2 Fibre Optic Contact for socket



Reference	Ferrule inside ø (µm)	Fibre type
PSS.F2.BA2.LCE30	125	9/125
PSS.F2.BB2.LCE30	126	9/125
PSS.F2.BD2.LCE30	128	50/125
PSS.F2.BD2.LCE30	128	62.5/125
PSS.F2.FB2.LCE30	144	100/40

Note: all dimensions are in millimeters.


## **Recommended coaxial cables**

Group <sup>1)</sup>			Туре
1	2	3	туре
٠			RG.174A/U
	•		RG.178B/U
		•	RG.179B/U
		•	RG.187A/U
•			RG.188A/U
	٠		RG.196A/U
•			RG.316/U

Note: 1) the cable group number corresponding to the cable must be written in the variant position of the part number (see page 55).

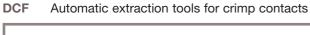
## Tooling



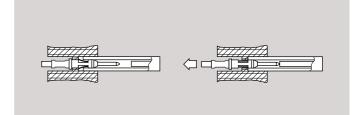


DCE Positioners for crimp contacts









Contact	Conductor	Contact ø	Positioner	part number	Selector No	Part number extractor
type	(mm)	AWG	Male	Female	Setting	For male contact and female contact
306	0.9	20-22-24	DCE.91.093.PVC	DCE.91.093.PVM	6-5-5	DCF.91.093.5LT
310	0.9	20-22-24	DCE.91.093.PVC	DCE.91.093.PVM	6-5-5	DCF.91.093.5LT
314	0.9	20-22-24	DCE.91.093.PVC	DCE.91.093.PVM	6-5-5	DCF.91.093.5LT

**Note:** this model is used for male and female contacts. The variance in conductor stranding diameter for the minimum AWG is such that some can have a cross section which is not sufficient to guarantee crimping as per IEC 60352-2 standard. All dimensions are in millimeters.