# imall

Chipsmall Limited consists of a professional team with an average of over 10 year of expertise in the distribution of electronic components. Based in Hongkong, we have already established firm and mutual-benefit business relationships with customers from, Europe, America and south Asia, supplying obsolete and hard-to-find components to meet their specific needs.

With the principle of "Quality Parts, Customers Priority, Honest Operation, and Considerate Service", our business mainly focus on the distribution of electronic components. Line cards we deal with include Microchip, ALPS, ROHM, Xilinx, Pulse, ON, Everlight and Freescale. Main products comprise IC, Modules, Potentiometer, IC Socket, Relay, Connector. Our parts cover such applications as commercial, industrial, and automotives areas.

We are looking forward to setting up business relationship with you and hope to provide you with the best service and solution. Let us make a better world for our industry!



# Contact us

Tel: +86-755-8981 8866 Fax: +86-755-8427 6832 Email & Skype: info@chipsmall.com Web: www.chipsmall.com Address: A1208, Overseas Decoration Building, #122 Zhenhua RD., Futian, Shenzhen, China





# PC VISION SYSTEM - FJ SERIES



» Easy customisation » Cutting-edge algorithms

realrzing

# Fast machine integration... ...easy customisation

The new customisable FJ Series Vision System combines the benefits of a compact system with the power and flexibility of an industrial PC platform. The system will enable you to develop your ideal machine vision solution quickly, no matter if you are creating a completely new application or modifying an exsisting one. Easy HMI creation, unique flexibity and fast integration define this new class of vision system. The FJ Series is available with a range of controllers and cameras, suitable for every application. This eliminates the time needed to integrate components and delivers a platform with the highest quality and reliability.

#### Features

Quick customisation:

- Fast drag and drop programming
- Choice of ready-made GUIs
- Using existing software

#### Seamless integration:

- Proven component compatibility
- Wide selection of intelligent cameras


#### Stable, high-speed processing:

- Advanced algorithms
- HDD-less controllers



Development environment Application Producer

One complete and compatible collection of all the components you need to build your ideal machine vision system.





# Highly flexible development

Imagine how much money you could save by reducing your current development time by 50%. With the FJ Series you can do just that. That's because you can build processing flow simply by listing the processing items for each measurement. Other features that accelerate development include: sample GUIs, options to re-use existing software, builtin touchscreens, and more.

# Proven reliability

All the hardware and software components are completely compatible. In addition, the controllers use flash memory – not hard disc drives – so they always remain highly reliable even in a hostile factory environment.



# Stable and high-speed inspection

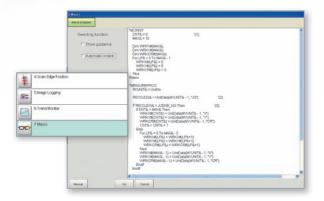
The Halcon library of algorithms provides high-speed processing and measurement. In addition, the FJ Series' High Dynamic Range and Real Colour sensing techniques ensure robust and stable operation.

# Smart programming



### Drag and drop with image processing

You can create new measurement and inspection flows quickly and easily with our ready-made modules. Simply choose from the 60+ modules and drag and drop them to define your required image-input, measurement and other sequences – as well as building your processing flows. No more searching subroutine libraries and painstakingly piecing them together. You can immediately create new inspection functions from our ready-made software modules.



### **Time-saving Macros**

We also offer a wide range of Macros to further accelerate your development process – especially for your calculation functions. Simply drag and drop the required Macro into your flow.



### Own developed algorithms


If the item you need is not included in the new FJ Series software suite, you can easily create your own item using Microsoft® Visual Studio® and the "Application Producer". The Development Wizard and code samples ensure that creating programs, including those for your GUI, is always quick and simple.

# **Easy HMI configuration**



Up to 8 screens can be stored depending on the application or user classification.

Drag and drop windows where you want. You can also change the box size and delete.



# Seamless connectivity with your machine

#### Working in perfect harmony with your machine

The FJ Series controllers are Windows-based Open IPCs on which you can install your regular PC programs. You can also install printer and robot controller driver software.

The Windows-based environment in the FJ Series allows you to reuse your existing software which supports the building of your machine's vision application such as statistical, communication, printer driver and other software. This not only saves time but enables you to continue benefitting from previous investments.



### Remote monitoring and control

Factory

The FJ Series is Ethernet-compatible. This enables you to remotely monitor your systems when in use at your customer's sites and therefore enables you to schedule timely maintenance programs and ensure continued customer satisfaction.

# Build in security - more customer satisfaction

You can further delight your customers by building in security functions that prevent operational errors on the shop floor. Simply choose from the sample, ready-made code in the "Application Producer".

Access control operation		
Running screen	Measurement result clearly displayed	Administrative screen         Image: Screen
	B_InputPassword setting User Name Password OK	g Cancel
Easy implementation List of examples  Switch the window customized and normal Apply the buildon that switched through/these to the customit biologic the measurement value(measurement count, OK co Make the food and the series of the source o		Indiana and Andrews
<ol> <li>Select from the sample list in the "Application Producer"</li> </ol>	2. Drag and Drop the zip file	3. The login button is automatically created

# Always keeping you up to date with the latest software

You can get free downloads of the latest versions of software, sample programs, and new technical documentation any time after purchasing the FJ Series. With Omron, you will always have access to the latest systems and knowledge.

http://www.omron-cxone.com/pc\_v/index.html



# Stable, high-speed inspection

# via superior image processing...



8

#### HDR sensing

With our High Dynamic Range\* sensing technology, changing lighting levels will never affect the performance of your system, making it extremely stable. HDR sensing also avoids the need for complex illumination schemes, the FJ Series Vision System is highly stable and performs at high speed in normal lighting levels. Also with an HDR of up to 5000:1 your vision system will also inspect shiny, reflective surfaces with extreme accuracy and without halation.



### **Real Colour Sensing**

The limitations of traditional vision systems have also been overcome in the FJ Series by using 24-bit Real Colour sensing to better mimic the colours found in the real world. Real Colour sensing instantly recognises more than 16 million different colours in real-time using 256 shades of red, 256 shades of blue, and 256 shades of green. This translates into faster inspections without sacrificing quality, performance, or resolution.



\* The "dynamic range" of an imaging system refers to its ability to detect differences in luminosity. The higher the dynamic range, the clearer the images.

#### Inspection and Measurement Items

Search



Search

Position

Position

Width

Search

Search

# ...and advanced algorithms

## 

### More than 1600 algorithms

Take advantage of the HALCON Algorithm vision library: more than 1600 state-of-the-art algorithms specially made for highspeed inspection systems. Combine these with Omron's wide range of GUIs to create your ideal processing items. This also allows you to easily build an interface to turn HALCON Algorithms into useful processing items on the shop floor.



#### Shape-based matching

Even under difficult conditions, such as missing workpieces or foreign objects on the line, the FJ Series still conducts robust measurements and inspections.



#### High-speed, stable code reading

Even scratched or dirty codes can be read with extreme accuracy. Codes printed onto materials with varying reflectivity, such as metals, PCBs, and glass can also be read with excellent accuracy.









Precise

Defect









Barcode+



Colour Data

Gravity and Area

Labelling

Defect

Fine Matching Character Inspection

AB

Date Verification 2DCode+

Circle Angle 9

# Highly reliable hardware

# guaranteed connectivity

All the different components in the FJ Series – cameras, controllers, frame grabbers, light sources, and software – are proven to be 100% compatible. So you can choose the exact components you want, with the exact performance levels you need, and be confident that it will all come together perfectly.

li li



# Highly robust controllers

The FJ Series controllers use Flash memory – not hard disc drives. That's why they are highly robust and can take a few knocks in the factory environment. Even sudden power outages and strong vibration will not affect them. Choose either the compact controller when space is limited, or the touchscreen-integrated model for optimised ease of use.

**Controller BOX-type** 

Controller integrated with LCD

#### Ladder programs made easy

A PLC Link function is included to reduce the time and effort spent on ladder programming for serial communications and standard Ethernet.





Applicable PLCs

- Omron CS, CJ, CP, and NSJ Series
- Mitsubishi Electric Q Series



## Wide range of cameras

You have a choice of 20 different digital cameras, including intelligent models which can automatically adjust their shutter speeds to compensate for changing lighting levels. There is also a choice of compact intelligent cameras for when space is limited.

# Choice of lighting

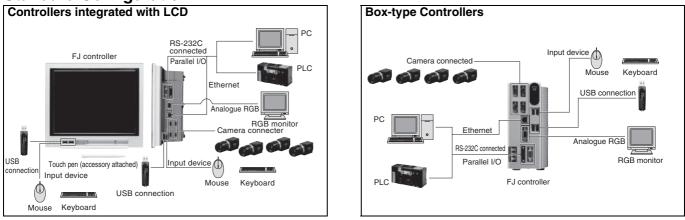
Lighting timing and lighting power are managed by the FJ Series controller. When several cameras are connected to one controller, the flash timings are controlled automatically to prevent interference.

### **Open Network**

Ethernet/IP, a global standard for factory automation data networking, is supported or seamlessly integrated into a production line or machine. This allows users to easily connect to any manufacturer. Further communication is possible via TCP/IP, serial and parallel interfaces



### **Standard Configuration**



#### **For Customization**

Development environment Application Producer



Sample codes and Development Wizard for easy customization are available.

# **Ordering Information**

#### Controller

CPU	Туре	Dual-task	HALCON installed (See note)	No. of Cameras	Output	Model
		Yes	No	2	NPN	FJ-3000
		Yes	No	4	NPN	FJ-3000-10
		Yes	No	2	PNP	FJ-3005
	Controller integrated	Yes	No	4	PNP	FJ-3005-10
	with LCD	Yes	Yes	2	NPN	FJ-H3000
		Yes	Yes	4	NPN	FJ-H3000-10
		Yes	Yes	2	PNP	FJ-H3005
Core i5 2.4 GHz		Yes	Yes	4	PNP	FJ-H3005-10
01e 15 2.4 GHZ		Yes	No	2	NPN	FJ-3050
		Yes	No	4	NPN	FJ-3050-10
		Yes	No	2	PNP	FJ-3055
	Dev ture Controller	Yes	No	4	PNP	FJ-3055-10
	Box-type Controller	Yes	Yes	2	NPN	FJ-H3050
		Yes	Yes	4	NPN	FJ-H3050-10
		Yes	Yes	2	PNP	FJ-H3055
		Yes	Yes	4	PNP	FJ-H3055-10
		No	No	2	NPN	FJ-350
	Dev ture Controller	No	No	4	NPN	FJ-350-10
tom 1.6 GHz	Box-type Controller	No	No	2	PNP	FJ-355
		No	No	4	PNP	FJ-355-10

Note: HALCON runtime license has been installed. The development of HALCON requires HDevelop.

#### **Development environment**

Туре	Model	Operating environment				
Application Producer	FJ-AP1	CPU: Intel Pentium Processor (SSE2 or higher)     OS: Windows XP Professional (32bit) Service pack 3 or later, or Windows 7 Professional (32bit) or Enterprise (32bit) or Ultimate (32bit)     .NET Framework: .NET Framework 3.5 or higher     Memory: At least 2 GB RAM     Available disk space: At least 2 GB     Browser: Microsoft <sup>®</sup> Internet Explorer 6.0 or later     Display: XGA (1024×768), True Color (32-bit) or higher     Optical drive: CD/DVD drive     The following sofware is required to customize the software:     Microsoft <sup>®</sup> Visual Studio <sup>®</sup> 2010 Profesional				

#### **Cameras**

	Туре	Model	Remarks	
	300,000 pixels	Color	FZ-SC	
	300,000 pixels	Monochrome	FZ-S	
	0 million pixele	Color	FZ-SC2M	
Digital Cameras	2 million pixels	Monochrome	FZ-S2M	Lens required
	E million nivele	Color	FZ-SC5M2	
	5 million pixels	Monochrome	FZ-S5M2	

	Туре	Model	Remarks	
	000 000 minut flat turns	Color	FZ-SFC	
Small Digital Compress	300,000-pixel flat type	Monochrome	FZ-SF	Long for small compress required
Small Digital Cameras		Color	FZ-SPC	Lens for small cameras required
	300,000-pixel pen type	Monochrome	FZ-SP	
High-speed Cameras	000 000 single	Color	FZ-SHC	I are required
	300,000 pixels	Monochrome	FZ-SH	Lens required
	Wide View (Long-distance)	Color	FZ-SQ100F	
Intelligent Compact Cameras	Wide View (Short-distance)	Color	FZ-SQ100N	Comoro - Long - High nower Lighting
Intelligent Compact Cameras	Standard	Color	FZ-SQ050F	Camera + Lens + High-power Lighting
	Narrow View	Color	FZ-SQ010F	
Intelligent Comerce	Wide field of vision	Color	FZ-SLC100	Comoro - Zoom Autofogue Long - Intelligent Lighting
Intelligent Cameras	Narrow field of vision	Color	FZ-SLC15	Camera + Zoom, Autofocus Lens + Intelligent Lighting
Autofacua Comora	Wide field of vision	Color	FZ-SZC100	Comerce a Zeore Autofesse Long
Autofocus Cameras	Narrow field of vision	Color	FZ-SZC15	Camera + Zoom, Autofocus Lens

#### **Cameras peripheral devices**

Ту	pe	Model	Remarks
CCTV Lenses		3Z4S-LE Series	
Extension Tubes		JZ43-LE Series	-
Low-distortion Lenses		FZ-LEH5/LEH8/LEH12/LEH16/ LEH25/LEH35/LEH50/LEH75/LEH100	Low distortion lens for 2-million and 5-million Pixel Cameras
Lenses for Small Camera		FZ-LES3/LES6/LES16/LES30	Lens for 300,000-pixel Small Cameras
Extension Tubes for Small Camera		FZ-LESR	Extension Tubes for 300,000-pixel Small Cameras
Intelligent Camera Diffusion Plate	Wide field of vision	FZ-SLC100-DL	
Intelligent Camera Dinusion Flate	Narrow field of vision	FZ-SLC15-DL	-
		FZ-SXCRB7018BR-4S	Integrated unit combining special Halation cut illumination, strobe controller and camera (without lens)
Halation cut illumination		FZ-LTCRB7018BR-4S	Integrated unit combining special Halation cut illumination and strobe controller
		FZ-LTRB7018BR-4S	Special Halation cut illumination only
For Intelligent Compact Camera	Mounting brackets	FQ-XL/XL2	
For Intelligent Compact Camera	Polarizing Filter Attachment	FQ-XF1	—

#### Cables

Туре	Cable length:	Model	Remarks
Camera Cable	2 m, 5 m, 10 m (See note 2)	FZ-VS	
Bend resistant Camera Cables	2 m, 5 m, 10 m (See note 3)	FZ-VSB	
Right-angle Camera Cable (See note 1)	2 m, 5 m, 10 m (See note 2)	FZ-VSL	
Long-distance Camera Cable	15 m (See note 4)	FZ-VS2	
Long-distance Right-angle Camera Cable	15 m (See note 4)	FZ-VSL2	
Cable Extension Unit	Maximum cable length: 45 m (Up to two Extension Units and three Cables can be connected.) (See note 5)	FZ-VSJ	-
Monitor Cable	2 m, 5 m	FZ-VM	
Parallal Cabla	2 m, 5 m	FZ-VP	
Parallel Cable	2 m, 5 m, Connector-type	FZ-VPX (See note 6)	

Note: 1. This Cable has an L-shaped connector on the Camera end.

2. The 10-m Cable cannot be used for the Intelligent Camera, Autofocus Camera and 5-million pixel camera.

The 10-m Cable cannot be used for the Intelligent Camera, Autofocus Camera, 2-million pixel camera and 5-million pixel camera.
 The 15-m Cable cannot be used for the Intelligent Camera, Autofocus Camera and 5-million pixel camera.

Maximum cable length depends on type of camera and cable length to connect. For details, refer to "Cameras / Cables Connection Table".
 Connector-Terminal Block Conversion Units can be connected (Recommended Products: OMRON XW2B-50G4/50G5, XE2D-50G6).

#### **Peripheral devices**

	Туре		Model	Remarks		
LCD Monitor		FZ-M08	For box-type controller			
USB Memory			FZ-MEM1G	Capacity: 1 GB		
VESA attachment			FZ-VESA	For installing the controller integrated with LCD		
Desktop controller st	and		FZ-DS	For installing the controller integrated with LCD		
Lighting Controller	For FL-Series		FL-TCC1			
	For 3Z4S-LT Series	One channel	Manufactured by MORITEX Corporation 3Z4S-LT MLEK-C100E1TS2	Required to control external lighting from a Controller		
Strobe Controller	For FZ-LT Series	One channel	FZ-LTA100			
	FOI FZ-LT Selles	Two channels	FZ-LTA200			
Adapter for the strob	e controller		Manufactured by MORITEX Corporation 3Z4S-LT LBK-003	Required to mount a strobe controller on a 5-million pixel camera when using 3Z4S-LT series		
			3Z4S-LT Series	-		
External Lighting	External Lighting		ernal Lighting		FZ-LT Series	1 –
			FL-Series	1		

# **Cameras / Cables Connection Table**

Type of camera	Model	Cable	Intelligent cameras	High-speed		Digital cameras	5	Small digital cameras	Intelligent compact
Type of califera	Model	length	Autofocus cameras	cameras	300,000-pixel	2 million-pixel	5 million-pixel	Pen type / flat type	cameras
Camera Cables	FZ-VS	2m	Yes	Yes	Yes	Yes	Yes	Yes	Yes
Right-angle camera cables	FZ-VS FZ-VSL	5m	Yes	Yes	Yes	Yes	Yes	Yes	Yes
Right-angle camera cables	FZ-V3L	10m	No	Yes	Yes	Yes	No	Yes	Yes
Buildentham		2m	Yes	Yes	Yes	Yes	Yes	Yes	Yes
Bend resistant camera cables	FZ-VSB	5m	Yes	Yes	Yes	Yes	Yes	Yes	Yes
cables		10m	No	Yes	Yes	No	No	Yes	Yes
Long-distance camera cable Long-distance right-angle camera cable	FZ-VS2 FZ-VSL2	15m	No	Yes	Yes	Yes	No	Yes	Yes

# Controller

Model		NPN Output PNP Output	FJ-3000 FJ-3005	FJ-3000-10 FJ-3005-10	FJ-3050 FJ-3055	FJ-3050-10 FJ-3055-10	FJ-H3000 FJ-H3005	FJ-H3000-10 FJ-H3005-10	FJ-H3050 FJ-H3055	FJ-H3050-10 FJ-H3055-10	FJ-350 FJ-355	FJ-350-10 FJ-355-10
Controller	type		Controller integ		Box-type c			rated with LCD	Box-type c		Box-type c	
No. of cam	eras		2	4	2	4	2	4	2	4	2	4
CPU			Intel Core	5-520E Pro	cessor 2.40	GHz					Intel Atom N270 Processor 1.6 GHz	
Main memo	orv		3 GB								2 GB	1.0 GHZ
Storage	,			Compact Flash 2 GB								
os			Windows E	Embedded S	tandard 200	9						
Dual-task						Y	es					lo
HALCON in			Or a har and		lo II			Y	es		N	lo
Connected	camera			nnected to a	ith LCD: tou	ch nen moi	ise etc					
Operation				ontroller: mo		on pon, mo						
Processinç	g resolution		300,000-pi	xel camera:	mera: 752 ( 640 (H) × 48 1600 (H) ×	30 (V)		camera: 24	88 (H) × 204	4 (V)		
No. of scen	nes		32		( )	( )/			( )	( )		
		Connected	214									
	When	to 1 camera Connected										
	connected to	to 2 cameras	107									
	an Intelligent Compact	Connected	71									
	Camera	to 3 cameras	/ ·									
		Connected to 4 cameras	53									
		Connected	Color com	ara: 050 Ma	nochromo	amora: 0FC	)					
		to 1 camera	Color cam	=1a. ∠30, IVIC	onochrome C	amera: 252						
	When connected to a	Connected to 2 cameras	Color cam	era: 125, Mo	onochrome C	Camera: 126	6					
	300,000-pixel	Connected	Color	oro: 00 M	oobrom - C	more: 04						
	camera	to 3 cameras	Color cam	era: 83, Mon	ochrome Ca	amera: 84						
Number of logged		Connected to 4 cameras Connected		,	ochrome Ca							
images	When	to 1 camera Connected			ochrome Ca							
	connected to a 2 million-pixel	to 2 cameras Connected			ochrome Ca							
	camera	to 3 cameras Color camera: 13, Monochrome Camera: 13 Connected Color camera: 10, Monochrome Camera: 10,										
		to 4 cameras Connected to 1 camera	Color cam	era: 15, Mon	ochrome Ca	amera: 15						
	When connected to a	Connected to 2 cameras	Color came	era: 7, Mono	chrome Car	mera: 7						
	5 million-pixel camera	Connected to 3 cameras	Color camera: 5, Monochrome Camera: 5									
		Connected to 4 cameras	Color camera: 3, Monochrome Camera: 3									
Serial com	munications	to 4 cameras	RS-232C/422A: 1CH RS-232C: 1CH							1CH		
	ommunications		Ethernet 100BASE-TX/10BASE-T						Ethernet 1000BASE-T/ 100BASE-TX/			
EtherNet/IF	>		Ethernet n	ort baud rate	e: 100 Mbps	(100BASE-	TX)				10BASE-T	
Luiginevir							,	0 74 001			11 inputs (	RESET.
Parallel I/O	,		1, ENCTR	G_B0 to 1, I (RUN/BUS)	EP0/ENCTR DI0 to 7) Y1, BUSY0,					_	STEP, DS/ 26 outputs (RU GATE, OR, RE STGOUT0 to 3	A, DIO to 7) N, BUSY, ADY, ERROR,
Monitor int	terface				h LCD: integ Ilog RGB vide							. ,
USB interfa	ace		4 channels	(supports L	JSB 1.1 and	2.0)					2 channels	
Power sup	ply voltage		20.4 to 26.								USB 1.1 a	iu 2.0)
Current	When connected Intelligent Compa	ct Camera,	5.0 A max.		5.0 A max.	7.5 A max.	5.0 A max.	7.5 A max.	5.0 A max.	7.5 A max.	4.0 A max.	5.5 A max
consumption (at 24.0 VDC) intelligent or au When connected pixel, 2 million-p		to a 300,000-	3.7 A max.	4.9 A max.	3.7 A max.	4.9 A max.	3.7 A max.	4.9 A max.	3.7 A max.	4.9 A max.	2.6 A max.	2.9 A max
	million-pixel came											
	Ambient temperature range			0 to +45°C for low cooling fan speeds Sto							Operating: Storage: -2 (with no ici	20 to 65°C
Ambient te	emperature range		0 to +50°	0 to +50°C for high cooling fan speeds Storage: -20 to 65°C (with no icing or condensation)							(1111110101	
			0 to +50° Storage: -2	20 to 65°C (v	with no icing	or condens	,				condensat	
Ambient hu	emperature range umidity range		0 to +50° Storage: -2 Operating	20 to 65°C (v and storage	with no icing : 35 to 85%	or condens (with no cor	densation)	4 kg	Anner	0 kg	condensati	on)
			0 to +50° Storage: -2 Operating Approx. 3.	20 to 65°C (v and storage 4 kg	with no icing	or condens (with no cor 9 kg	densation) Approx. 3.	~	Approx. 1.		condensati	on) 3 kg

\* STGOUT 2 to 3 only for camera 4ch type

# **Digital cameras**

	FZ-S	FZ-SC	FZ-S2M	FZ-SC2M	FZ-S5M2	FZ-SC5M2	
Image elements			Interline transfer readin CCD image elements	ng all pixels, 1/1.8-inch	Interline transfer reading all pixels, 2/3-inch CCD image elements		
Color/Monochrome	Monochrome	Color	Monochrome	Color	Monochrome	Color	
Effective pixels	640 (H) × 480 (V)		1600 (H) × 1200 (V)		2448 (H) × 2044 (V)		
Pixel size	7.4 (μm) × 7.4 (μm)		4.4 (μm) × 4.4 (μm)		3.45 (μm) × 3.45 (μm)		
Shutter function			Electronic shutter; select shutter speeds from 1/10 to 1/50,000 s		Electronic shutter; select shutter speeds from 1/10 to 1/50,000 s		
Partial function	12 to 480 lines		12 to 1200 lines		12 to 2044 lines		
Frame rate (image read time)	80 fps (12.5 ms)		30 fps (33.3 ms)		16 fps (62.5 ms)		
Field of vision, installation distance	Selecting a lens accor	ding to the field of vision	and installation distance	е			
Ambient temperature range	Operating: 0 to 50°C Storage: -25 to 65°C (with	n no icing or condensation)	Operating: 0 to 40°C Storage: -25 to 65°C (with			Operating: 0 to 40°C Storage: -25 to 65°C (with no icing or condensation)	
Ambient humidity range	Operating and storage	: 35% to 85% (with no c	ondensation)				
Weight	Approx. 55 g		Approx. 76 g		Approx.140 g		
Accessories	Instruction manual						

**High-speed cameras** 

### Small digital cameras

-	FZ-SF	FZ-SFC	FZ-SP	FZ-SPC		FZ-SH	FZ-SHC	
Image elements	-	reading all pixels	-		Image elements	Interline transfer reading all pixels,		
Color/Monochrome	Monochrome	Color	Monochrome	Color	intege clemente	1/3-inch CCD im	age elements	
Effective pixels	640 (H) × 480 (\	/)		-	Color/Monochrome	Monochrome	Color	
Pixel size	7.4 (µm) × 7.4 (µ	um)			Effective pixels	640 (H) × 480 (	V)	
Shutter function	Electronic shutte	er; select shutter s	peeds from 1/10	to 1/50,000 s	Pixel size	7.4 (µm) × 7.4	(μ <b>m</b> )	
Partial function	12 to 480 lines	0 lines Shutter function		Shutter function		er; select shutter 10 to 1/50,000 s		
Frame rate (image read time)	80 fps (12.5 ms)	1					10 10 1/50,000 5	
Field of vision, installation distance	Selecting a lens	according to the fie	ld of vision and ins	tallation distance	Partial function	12 to 480 lines		
,	Operating: 0 to 5	0°C (camera amp)	Operating: 0 to 5	i0°C (camera amp)	Frame rate (image read time)	204 fps (4.9 ms	)	
Ambient temperature range	0 to 45°C (came Storage: -25 to 6	era head)	0 to 45°C (came	45°C (camera head) ace: -25 to 65°C (with no		Selecting a lens a of vision and insta	ccording to the field allation distance	
	icing or condens	ation)	icing or conden	sation)		Operating: 0 to	40°C	
Ambient humidity range	Operating and s 85% (with no co		Operating and s 85% (with no co		Ambient temperature range	Storage: -25 to (with no icing or		
Weight	Approx.150 g	,	Approx.150 g	· · · ·	Ambient humidity range	Operating and s		
	Instruction manu	ual, installation				85% (with no co	ondensation)	
Accessories	bracket, Four m		Instruction man	ual	Weight	Approx.105 g		
	brackets(M2)	-			Accessories	Instruction man	ual	

# Intelligent compact cameras

	FZ-SQ010F	FZ-SQ050F	FZ-SQ100F	FZ-SQ100N		
Image elements	1/3-inch CMOS image elements					
Color/Monochrome	Color					
Effective pixels	752 (H) × 480 (V)					
Pixel size	6.0 (µm) × 6.0 (µm)					
Shutter function	1/250 to 1/32,258					
Partial function	8 to 752 lines					
Frame rate (image read time)	60 fps					
Field of vision	7.5 × 4.7 to 13 × 8.2 mm	13 × 8.2 to 53 × 33 mm	53 × 33 to 240 × 153 mm	29 × 18 to 300 × 191 mm		
Installation distance	38 to 60 mm	56 to 215 mm	220 to 970 mm	32 to 380 mm		
LED class	Class 2					
Ambient temperature range	Operating: 0 to 50°C Storage: -25 to 65°C					
Ambient humidity range	Operating and storage: 35% to 85% (with no condensation)					
Weight	Approx. 150 g		Approx. 140 g			
Accessories	Mounting bracket (FQ-XL), polarizing filter attachment (FQ-XF1), instruction manual and warning label					

### Intelligent cameras, autofocus cameras

	FZ-SLC100	FZ-SLC15	FZ-SZC100	FZ-SZC15		
Image elements	Interline transfer reading all pixels, 1/3-inch CCD image elements					
Color/Monochrome	Color					
Effective pixels	640 (H) × 480 (V)					
Pixel size	$7.4 (\mu m) \times 7.4 (\mu m)$					
Shutter function	Electronic shutter; select shutter speeds from 1/10 to 1/50,000 s					
Partial function	12 to 480 lines					
Frame rate (image read time)	80 fps (12.5ms)					
Field of vision (See note 2.)	13 to 100 mm (See note1.)	2.9 to 14.9 mm (See note1.)	13 to 100 mm (See note1.)	2.9 to 14.9 mm (See note1.)		
Installation distance	70 to 190 mm (See note1.)	35 to 55 mm (See note1.)	77.5 to 197.5 mm (See note1.)	47.5 to 67.5 mm		
LED class (See note 3.) (lighting)	Class 2		-			
Ambient temperature range	Operating: 0 to 50°C Storage: -25 to 65°C (with no icing or condensation)					
Ambient humidity range	Operating and storage: 35% to 85% (with no condensation)					
Weight	Approx. 670 g	Approx. 700 g	Approx. 500 g			
Accessories	Instruction Sheet and hexagonal wrench					

Note: 1. Tolerance: ±5% max.
 2. The length of the visual field is the lengths along the Y axis.
 3. Applicable standards: IEC 60825-1: 1993 + A1: 1997 + A2-2001, EN 60825-1: 1994 + A1: 2002 + A2: 2001

#### **READ AND UNDERSTAND THIS DOCUMENT**

Please read and understand this document before using the products. Please consult your OMRON representative if you have any questions or comments.

#### WARRANTY

OMRON's exclusive warranty is that the products are free from defects in materials and workmanship for a period of one year (or other period if specified) from date of sale by OMRON.

OMBON MAKES NO WARRANTY OR REPRESENTATION, EXPRESS OR IMPLIED, REGARDING NON-INFRINGEMENT, MERCHANTABILITY, OR FITNESS FOR PARTICULAR PURPOSE OF THE PRODUCTS. ANY BUYER OR USER ACKNOWLEDGES THAT THE BUYER OR USER ALONE HAS DETERMINED THAT THE PRODUCTS WILL SUITABLY MEET THE REQUIREMENTS OF THEIR INTENDED USE. OMBON DISCLAIMS ALL OTHER WARRANTIES, EXPRESS OR IMPLIED.

#### LIMITATIONS OF LIABILITY

OMRON SHALL NOT BE RESPONSIBLE FOR SPECIAL, INDIRECT, OR CONSEQUENTIAL DAMAGES, LOSS OF PROFITS OR COMMERCIAL LOSS IN ANY WAY CONNECTED WITH THE PRODUCTS, WHETHER SUCH CLAIM IS BASED ON CONTRACT, WARRANTY, NEGLIGENCE, OR STRICT LIABILITY.

In no event shall responsibility of OMRON for any act exceed the individual price of the product on which liability is asserted.

IN NO EVENT SHALL OMRON BE RESPONSIBLE FOR WARRANTY, REPAIR, OR OTHER CLAIMS REGARDING THE PRODUCTS UNLESS OMRON'S ANALYSIS CONFIRMS THAT THE PRODUCTS WERE PROPERLY HANDLED, STORED, INSTALLED, AND MAINTAINED AND NOT SUBJECT TO CONTAMINATION, ABUSE, MISUSE, OR INAPPROPRIATE MODIFICATION OR REPAIR.

#### SUITABILITY FOR USE

THE PRODUCTS CONTAINED IN THIS DOCUMENT ARE NOT SAFETY RATED. THEY ARE NOT DESIGNED OR RATED FOR ENSURING SAFETY OF PERSONS, AND SHOULD NOT BE RELIED UPON AS A SAFETY COMPONENT OR PROTECTIVE DEVICE FOR SUCH PURPOSES. Please refer to separate catalogs for OMRON's safety rated products.

OMRON shall not be responsible for conformity with any standards, codes, or regulations that apply to the combination of products in the customer's application or use of the product.

At the customer's request, OMRON will provide applicable third party certification documents identifying ratings and limitations of use that apply to the products. This information by itself is not sufficient for a complete determination of the suitability of the products in combination with the end product, machine, system, or other application or use.

The following are some examples of applications for which particular attention must be given. This is not intended to be an exhaustive list of all possible uses of the products, nor is it intended to imply that the uses listed may be suitable for the products:

Outdoor use, uses involving potential chemical contamination or electrical interference, or conditions or uses not described in this document.

Nuclear energy control systems, combustion systems, railroad systems, aviation systems, medical equipment, amusement machines, vehicles, safety equipment, and installations subject to separate industry or government regulations.
 Systems, machines, and equipment that could present a risk to life or property.

Please know and observe all prohibitions of use applicable to the products

NEVER USE THE PRODUCTS FOR AN APPLICATION INVOLVING SERIOUS RISK TO LIFE OR PROPERTY WITHOUT ENSURING THAT THE SYSTEM AS A WHOLE HAS BEEN DESIGNED TO ADDRESS THE RISKS, AND THAT THE OMRON PRODUCT IS PROPERLY RATED AND INSTALLED FOR THE INTENDED USE WITHIN THE OVERALL EQUIPMENT OR SYSTEM.

#### PERFORMANCE DATA

Performance data given in this document is provided as a guide for the user in determining suitability and does not constitute a warranty. It may represent the result of OMRON's test conditions, and the users must correlate it to actual application requirements. Actual performance is subject to the OMRON Warranty and Limitations of Liability.

#### **CHANGE IN SPECIFICATIONS**

Product specifications and accessories may be changed at any time based on improvements and other reasons.

It is our practice to change model numbers when published ratings or features are changed, or when significant construction changes are made. However, some specifications of the product may be changed without any notice. When in doubt, special model numbers may be assigned to fix or establish key specifications for your application on your request. Please consult with your OMRON representative at any time to confirm actual specifications of purchased products.

#### **DIMENSIONS AND WEIGHTS**

Dimensions and weights are nominal and are not to be used for manufacturing purposes, even when tolerances are shown.

#### ERRORS AND OMISSIONS

The information in this document has been carefully checked and is believed to be accurate; however, no responsibility is assumed for clerical, typographical, or proofreading errors, or omissions.

#### PROGRAMMABLE PRODUCTS

OMRON shall not be responsible for the user's programming of a programmable product, or any consequence thereof.

#### COPYRIGHT AND COPY PERMISSION

This document shall not be copied for sales or promotions without permission.

This document is protected by copyright and is intended solely for use in conjunction with the product. Please notify us before copying or reproducing this document in any manner, for any other purpose. If copying or transmitting this document to another, please copy or transmit it in its entirety.

#### LED Safety

#### / MARNING

The lighting of Intelligent Compact Cameras emits visible light, which may adversely affect the eyes in rare instances. Do not look directly into the light emitted from the lighting. When the subject is a specular reflective object, protect your eyes from reflected light.



#### **Displaying LED Labels**

Attached the enclosed warning label in a readily visible location near the product, such as on the cable.



#### Note: Do not use this document to operate the Unit.

#### **OMRON** Corporation Industrial Automation Company Tokyo, JAPAN

#### Contact: www.ia.omron.com

**Regional Headquarters OMRON EUROPE B.V.** Sensor Business Unit Carl-Benz-Str. 4, D-71154 Nufringen, Germany Tel: (49) 7032-811-0/Fax: (49) 7032-811-199

**OMRON ELECTRONICS LLC** One Commerce Drive Schaumburg.

IL 60173-5302 U.S.A. Tel: (1) 847-843-7900/Fax: (1) 847-843-7787

OMRON ASIA PACIFIC PTE. LTD. No. 438A Alexandra Road # 05-05/08 (Lobby 2), Alexandra Technopark, Singapore 119967 Tel: (65) 6835-3011/Fax: (65) 6835-2711

OMRON (CHINA) CO., LTD. Room 2211, Bank of China Tower, 200 Yin Cheng Zhong Road, PuDong New Area, Shanghai, 200120, China Tel: (86) 21-5037-2222/Fax: (86) 21-5037-2200 Authorized Distributor:

© OMRON Corporation 2011 All Rights Reserved. In the interest of product improvement, specifications are subject to change without notice.

Cat. No. Q184-E1-01