

Chipsmall Limited consists of a professional team with an average of over 10 year of expertise in the distribution of electronic components. Based in Hongkong, we have already established firm and mutual-benefit business relationships with customers from, Europe, America and south Asia, supplying obsolete and hard-to-find components to meet their specific needs.

With the principle of "Quality Parts, Customers Priority, Honest Operation, and Considerate Service", our business mainly focus on the distribution of electronic components. Line cards we deal with include Microchip, ALPS, ROHM, Xilinx, Pulse, ON, Everlight and Freescale. Main products comprise IC, Modules, Potentiometer, IC Socket, Relay, Connector. Our parts cover such applications as commercial, industrial, and automotives areas.

We are looking forward to setting up business relationship with you and hope to provide you with the best service and solution. Let us make a better world for our industry!



Contact us

Tel: +86-755-8981 8866 Fax: +86-755-8427 6832

Email & Skype: info@chipsmall.com Web: www.chipsmall.com

Address: A1208, Overseas Decoration Building, #122 Zhenhua RD., Futian, Shenzhen, China









FJZ594J

Capacitor Microphone Applications

- Especially Suited for use in Audio, Telephone Capacitor Microphones
- Excellent Voltage Characteristic
- · Excellent Transient Characteristic



1. Drain 2. Source 3. Gate

Si N-channel Junction FET

Absolute Maximum Ratings T_a=25°C unless otherwise noted

Symbol	Parameter	Ratings	Units
V_{GDO}	Gate-Drain Voltage	-20	V
I _G	Gate Current	10	mA
I _D	Drain Current	1	mA
P _D	Power Dissipation	100	mW
T _J	Junction Temperature	150	°C
T _{STG}	Storage Temperature	-55 ~ 150	°C

Electrical Characteristics T_a =25°C unless otherwise noted

Symbol	Parameter	Test Condition	Min.	Тур.	Max.	Units
BV _{GDO}	Gate-Drain Breakdown Voltage	I _G = -100uA	-20			V
V _{GS} (off)	Gate-Source Cut-off Voltage	$V_{DS}=5V$, $I_D=1\mu A$		-0.6	-1.5	V
I _{DSS}	Drain Current	V _{DS} =5V, V _{GS} =0	150		350	μΑ
ly _{fs} l	Forward Transfer Admittance	V _{DS} =5V, V _{GS} =0, f=1MHz	0.4	1.2		mS
C _{ISS}	Input Capacitance	V _{DS} =5V, V _{GS} =0, f=1MHz		3.5		pF
C _{RSS}	Output Capacitance	V _{DS} =5V, V _{GS} =0, f=1MHz		0.65		pF
V_{CC} =4.5V, R_L =1k Ω , Cin=15pF, See the Specified Test Circuit						
G _V	Voltage Gain	V _{IN} =10mV, f=1KHz		-3		dB
ΔG_{VV}	Reduced Voltage Characteristic	V _{IN} =10mV, f=1KHz		-1.2	-3.5	dB
		V_{CC} =4.5V \rightarrow 1.5V				
ΔG_{Vf}	Frequency Characteristic	f=1KHz to 110Hz			-1	dB
Z _{IN}	Input Resistance	f=1KHz	25			MΩ
Z _O	Output Resistance	f=1KHz			700	Ω
THD	Total Harmonic Distortion	V _{IN} =10mV, f=1KHz		1		%
V _{NO}	Output Noise Voltage	V _{IN} =0, A curve			-110	dB

Thermal Characteristics $T_C=25$ °C unless otherwise noted

Symbol	Parameter	Max	Units
$R_{\theta jA}$	Thermal Resistance, Junction to Ambient	1250	°C/W

Typical Characteristics

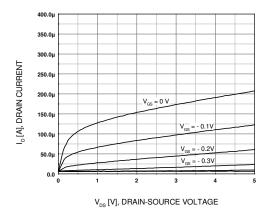


Figure 1. Static Characteristics

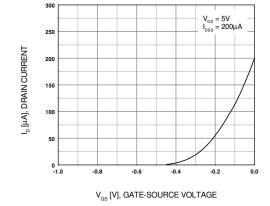


Figure 2. Transfer Characteristic

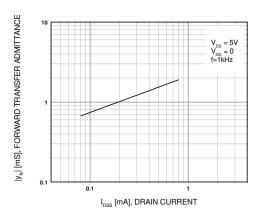


Figure 3. Forward Transfer Admittance

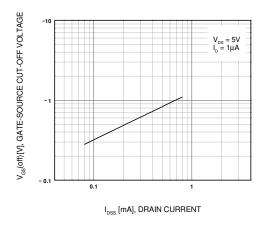


Figure 4. Cut-Off Voltage

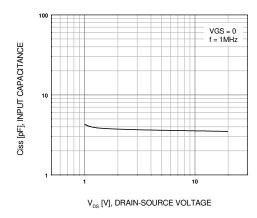


Figure 5. Input Capacitance

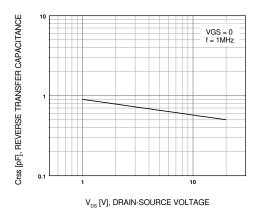
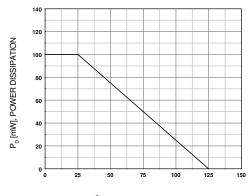


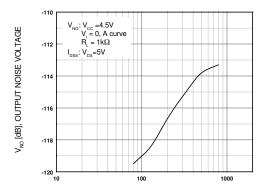
Figure 6. Reverse Transfer Capacitance

©2001 Fairchild Semiconductor Corporation Rev. A, September 2001

Typical Characteristics (Continued)



Ta [°C], AMBIENT TEMPERATURE



 I_{DSS} [μA], DRAIN CURRENT

Figure 8. Output Noise Voltage

Figure 7. Power Derating

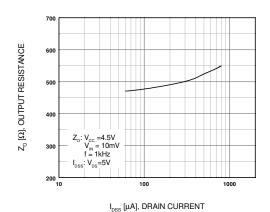


Figure 9. Output Resistance

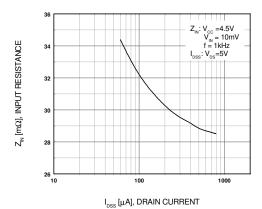


Figure 10. Input Resistance

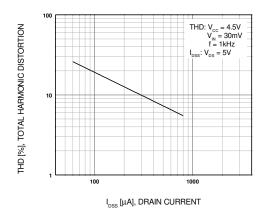


Figure 11. Total Hamonic Distortion vs. I_{DSS}

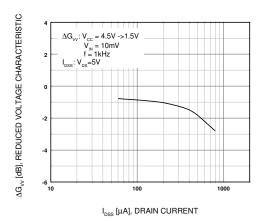
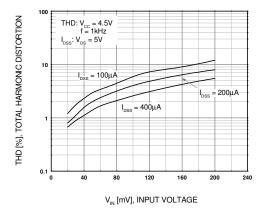


Figure 12. Reduced Voltage Characteristic

Rev. A, September 2001

©2001 Fairchild Semiconductor Corporation

Typical Characteristics (Continued)



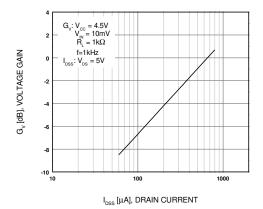
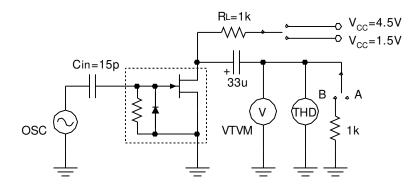


Figure 13. Total Harmonic Distortion vs. V_{IN}

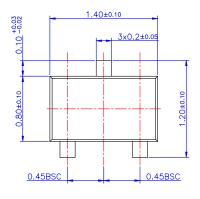
Figure 14. Voltage Gain

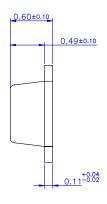


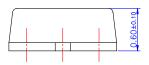
Specified Test Circuit

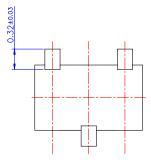
Package Demensions

SOT-623F









Dimensions in Millimeters

TRADEMARKS

The following are registered and unregistered trademarks Fairchild Semiconductor owns or is authorized to use and is not intended to be an exhaustive list of all such trademarks.

ACEx TM Bottomless TM CoolFET TM CROSSVOLT TM DenseTrench TM DOME TM EcoSPARK TM E ² CMOS TM EnsignaTM	FAST® FASTr™ FRFET™ GlobalOptoisolator™ GTO™ HiSeC™ ISOPLANAR™ LittleFET™ MicroFET™	OPTOLOGIC™ OPTOPLANAR™ PACMAN™ POP™ Power247™ PowerTrench® QFET™ QS™ QTOptoelectronics™	SMART START™ STAR*POWER™ Stealth™ SuperSOT™-3 SuperSOT™-6 SuperSOT™-8 SyncFET™ TruTranslation™ TinyLogic™	VCX™
EnSigna™	MicroFET™	QT Optoelectronics™	TinyLogic™	
FACT™	MicroPak™	Quiet Series™	UHC™	
FACT Quiet Series™	MICROWIRE™	SLIENT SWITCHER®	UltraFET [®]	

STAR*POWER is used under license

DISCLAIMER

FAIRCHILD SEMICONDUCTOR RESERVES THE RIGHT TO MAKE CHANGES WITHOUT FURTHER NOTICE TO ANY PRODUCTS HEREIN TO IMPROVE RELIABILITY, FUNCTION OR DESIGN. FAIRCHILD DOES NOT ASSUME ANY LIABILITY ARISING OUT OF THE APPLICATION OR USE OF ANY PRODUCT OR CIRCUIT DESCRIBED HEREIN; NEITHER DOES IT CONVEY ANY LICENSE UNDER ITS PATENT RIGHTS, NOR THE RIGHTS OF OTHERS.

LIFE SUPPORT POLICY

FAIRCHILD'S PRODUCTS ARE NOT AUTHORIZED FOR USE AS CRITICAL COMPONENTS IN LIFE SUPPORT DEVICES OR SYSTEMS WITHOUT THE EXPRESS WRITTEN APPROVAL OF FAIRCHILD SEMICONDUCTOR CORPORATION.

As used herein:

- 1. Life support devices or systems are devices or systems which, (a) are intended for surgical implant into the body, or (b) support or sustain life, or (c) whose failure to perform when properly used in accordance with instructions for use provided in the labeling, can be reasonably expected to result in significant injury to the user.
- 2. A critical component is any component of a life support device or system whose failure to perform can be reasonably expected to cause the failure of the life support device or system, or to affect its safety or effectiveness.

PRODUCT STATUS DEFINITIONS

Definition of Terms

Datasheet Identification	Product Status	Definition
Advance Information	Formative or In Design	This datasheet contains the design specifications for product development. Specifications may change in any manner without notice.
Preliminary	First Production	This datasheet contains preliminary data, and supplementary data will be published at a later date. Fairchild Semiconductor reserves the right to make changes at any time without notice in order to improve design.
No Identification Needed	Full Production	This datasheet contains final specifications. Fairchild Semiconductor reserves the right to make changes at any time without notice in order to improve design.
Obsolete	Not In Production	This datasheet contains specifications on a product that has been discontinued by Fairchild semiconductor. The datasheet is printed for reference information only.

©2001 Fairchild Semiconductor Corporation Rev. H4