

Chipsmall Limited consists of a professional team with an average of over 10 year of expertise in the distribution of electronic components. Based in Hongkong, we have already established firm and mutual-benefit business relationships with customers from, Europe, America and south Asia, supplying obsolete and hard-to-find components to meet their specific needs.

With the principle of "Quality Parts, Customers Priority, Honest Operation, and Considerate Service", our business mainly focus on the distribution of electronic components. Line cards we deal with include Microchip, ALPS, ROHM, Xilinx, Pulse, ON, Everlight and Freescale. Main products comprise IC, Modules, Potentiometer, IC Socket, Relay, Connector. Our parts cover such applications as commercial, industrial, and automotives areas.

We are looking forward to setting up business relationship with you and hope to provide you with the best service and solution. Let us make a better world for our industry!



Contact us

Tel: +86-755-8981 8866 Fax: +86-755-8427 6832

Email & Skype: info@chipsmall.com Web: www.chipsmall.com

Address: A1208, Overseas Decoration Building, #122 Zhenhua RD., Futian, Shenzhen, China









1.8V CMOS Low Jitter XO





3.2 x 2.5mm Ceramic SMD

Product Features

- •1 to 156.25 MHz Frequency Range
- <1 ps RMS jitter</pre>
- •1.8V CMOS compatible logic levels
- Designed for standard reflow and washing techniques
- · Low power standby mode
- Pb-free and RoHS/Green compliant

Product Description

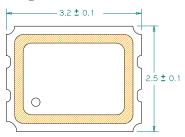
The FK Series 1.8V crystal clock oscillator achieves superb stability and low power consumption over a broad range of operating conditions and frequencies. The low jitter output clock signal, generated internally with a non-PLL oscillator design, is compatible with LVCMOS logic levels. The device, available on tape and reel, is contained in a 3.2 x 2.5mm surface-mount ceramic package.

Applications

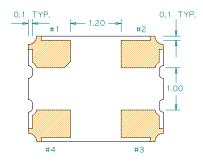
Ideal for compact, high-density applications requiring low power or tight stability, including:

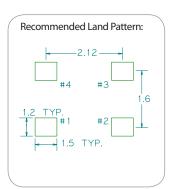
- Network adapter cards
- Portable Multimedia Devices
- Hard Disk Drives
- •GPS/Navigation
- Bluetooth
- •802.11a/b/g WiFi

Package:





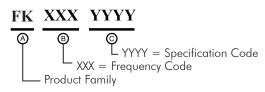




Pin Functions:

Pin	Function					
1	OE					
2	Ground					
3	Clock Output					
4	V _{DD}					

Part Ordering Information:



SaRonix-eCera™ is a Pericom® Semiconductor company • US: +1-408-435-0800 TW: +886-3-4518888 • www.saronix-ecera.com



1.8V CMOS Low Jitter XO FK





FK Series Crystal Clock Oscillator (XO) 3.2 x 2.5mm

Electrical Performance

	Parameter	Min.	Тур.	Max.	Units	Notes
Output Frequence	cy	1		156.25	MHz	As specified
Supply Voltage		1.62	1.8	1.98	V	
Supply Current, Output Enabled				4		1 to 36 MHz
				7	mA	36 to 50 MHz
				10		50 to 70 MHz
				20		70 to 156.25 MHz
Supply Current, Standby Mode				10	μΑ	Output Hi-Z
Frequency Stabi	Frequency Stability			±20 to ±50	ppm	See Note 1 below
		-20		+70	°C	Commercial (standard)
Operating Temp	Operating Temperature Range			+85		Industrial (standard)
Output Logic 0, V _{OL}				10% V _{DD}	V	
Output Logic 1,	Output Logic 1, V _{OH}				V	
Output Load				15	pF	
Duty Cycle		45		55	%	Measured 50% V _{DD}
Rise and Fall Ti	me			5	ns	Measured 10/90% of waveform
Jitter, Phase	1 to 156.25 MHz			1	ps RMS (1-σ)	12kHz to 20 MHz frequency band
Jitter, Accumulated	up to 75 MHz			5	na DMC (1	20,000 1:
	75 to 156.25 MHz			3	ps RMS (1-σ)	20.000 adjacent periods
Jitter, Total	up to 75 MHz			50		100 000 d d
	75 to 156.25 MHz			30	ps pk-pk	100.000 random periods

- Stability includes all combinations of operating temperature, load changes, rated input (supply) voltage changes, initial calibration tolerance (25°C), aging (1 year at 25°C average effective ambient temperature), shock and vibration.
- For specifications othere than those listed, please contact sales.

Output Enable / Disable Function

Parameter	Min.	Тур.	Max.	Units	Notes
Input Voltage (pin 1), Output Enable	0.7 V _{DD}			V	or open
Input Voltage (pin 1), Output Disable (low power standby)			0.3 V _{DD}	V	Output is Hi-Z
Internal Pullup Resistance	50			kΩ	
Output Disable Delay			200	ns	
Output Enable Delay			10	ms	

Absolute Maximum Ratings

Parameter	Min.	Тур.	Max.	Units	Notes
Storage Temperature	-55		+125	°C	

For the latest product information visit: http://www.pericom.com/products/timing/oscillators/FK1.8/

For test circuit go to: http://www.pericom.com/pdf/sre/tc_hcmos2.pdf

For soldering reflow profile and reliability test ratings go to: http://www.pericom.com/pdf/sre/reflow.pdf

For tape and reel information go to: http://www.pericom.com/pdf/sre/tr_3225_xo.pdf



