

Chipsmall Limited consists of a professional team with an average of over 10 year of expertise in the distribution of electronic components. Based in Hongkong, we have already established firm and mutual-benefit business relationships with customers from, Europe, America and south Asia, supplying obsolete and hard-to-find components to meet their specific needs.

With the principle of "Quality Parts, Customers Priority, Honest Operation, and Considerate Service", our business mainly focus on the distribution of electronic components. Line cards we deal with include Microchip, ALPS, ROHM, Xilinx, Pulse, ON, Everlight and Freescale. Main products comprise IC, Modules, Potentiometer, IC Socket, Relay, Connector. Our parts cover such applications as commercial, industrial, and automotives areas.

We are looking forward to setting up business relationship with you and hope to provide you with the best service and solution. Let us make a better world for our industry!



# Contact us

Tel: +86-755-8981 8866 Fax: +86-755-8427 6832

Email & Skype: info@chipsmall.com Web: www.chipsmall.com

Address: A1208, Overseas Decoration Building, #122 Zhenhua RD., Futian, Shenzhen, China







Ultra compact and efficient 1-stage filter in ECO design for 3-phase systems











# Description

- High attenuation value

#### **Standards**

- IEC 60939
- UL 1283

#### **Approvals**

- VDE Certificate Number: 40028851

- UL File Number: E72928

# **Applications**

- Voltage rating 480 VAC for world wide acceptance
- Especially designed for industrial applications such as: Frequency Converters, Stepper Motor Drives, UPS-Systems, Inverters
- Suitable for use in equipment according to IEC/UL 60950

#### Weblinks

pdf datasheet, html-datasheet, General Product Information, Approvals, CE declaration of conformity, RoHS, CHINA-RoHS, REACH, Distributor-Stock-Check, Detailed request for product

#### **Technical Data**

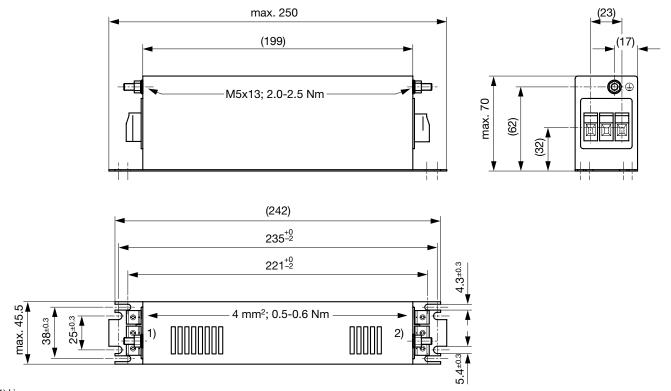
Rated Current	16 - 150A @ Ta 40°C
Rated voltage	480 VAC, 50/60 Hz
Approval for	16 - 150A @ Ta 40 °C / 480 VAC;
	50/60 Hz
Overload Current	1.5 x lr
Leakage Current	< 15 mA (440 V / 50 Hz)
Dielectric Strength	480 VAC:
	> 2.25 kVDC between L-L
	> 3 kVDC between L-PE
	Test voltage 2 sec
Number of Filter Stages	1-stage
Weight	1 - 7 kg
Material: Housing	Aluminum
Sealing Compound	UL 94V-0

Mounting	Screw-on mounting on chassis, upright or lengthwise
Terminal	Bolts and nuts
Operating Temperature	-25 °C to 100 °C
Climatic Category	25/100/21 acc. to IEC 60068-1
Degree of Protection	IP 20 acc. to IEC 60529
Protection Class	Suitable for appliances with protection class I acc. to IEC 61140
MTBF	> 200'000h acc. to MIL-HB-217 F

Detailed information on product approvals, code requirements, usage instructions and detailed test conditions can be looked up in General Product Information

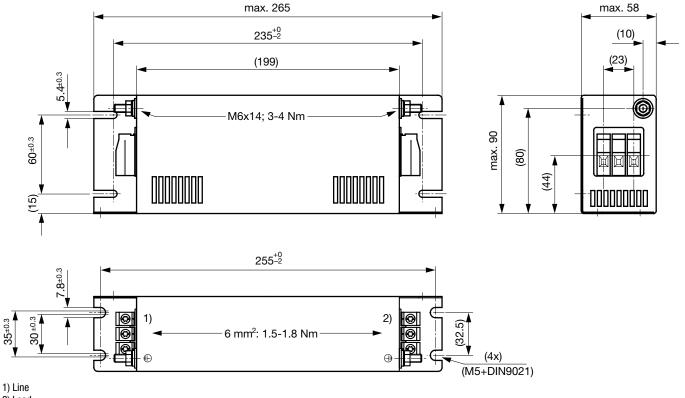
# **Dimension**

Case 1C

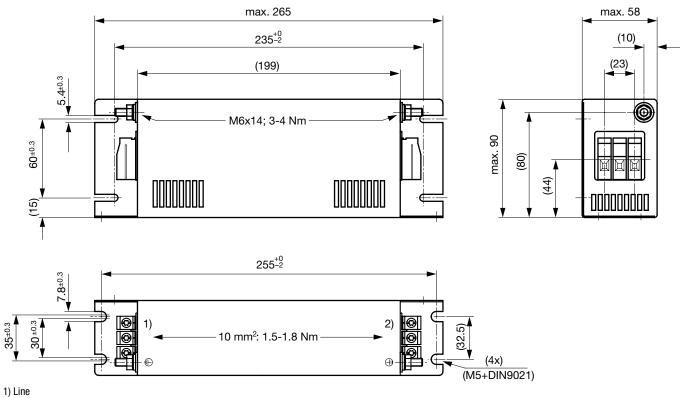


1) Line 2) Load

Case 1D-6

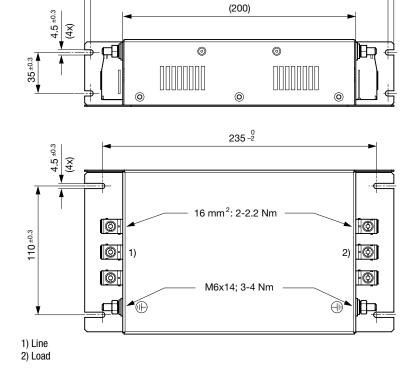


Case 1D-10

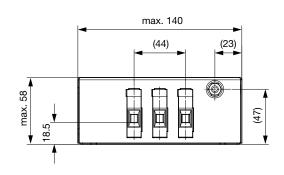




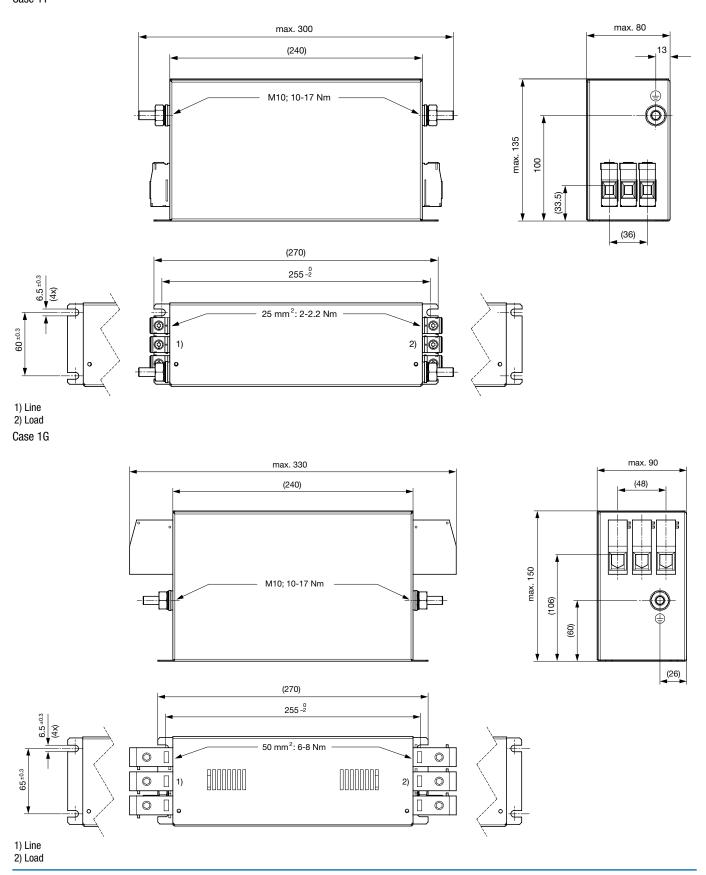
Case 1E



max. 265 255 -2



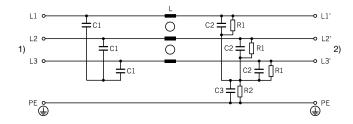
Case 1T



# Technical data to the filter components

Rated Current	[A] L [mH]	C1 [µF]	C2 [µF]	C3 [µF]	<b>R1</b> [ <b>M</b> Ω]	R2 [M $\Omega$ ]	Filter- Type		
110	0.55	6.6	6.6	3.3	1	1	Indus-		
150	0.48	6.6	6.6	3.3	1	1	Indus-		
16	0.55	2.2	2.2	3.3	1	1	Indus-		
25	0.45	2.2	2.2	3.3	1	1	Indus-		
36	0.57	2.2	2.2	3.3	1	1	Indus-		
50	0.65	4.7	3.3	3.3	1	1	Indus-		
55	0.75	4.7	3.3	3.3	1	1	Indus-		
64	0.55	4.7	3.3	3.3	1	1	Indus-		
80	0.55	4.7	4.7	3.3	1	1	Indus-		

# **Diagrams**



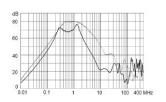
1) Line 2) Load

# **Attenuation Loss**

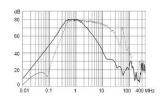
Industrial version

16A (FMAC-091C-1610)

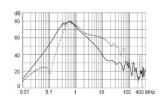
55A (FMAC-091D-5510)



25A (FMAC-091C-2510)

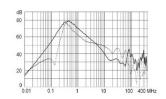


64A (FMAC-091E-6410)

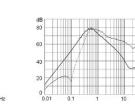


80A (FMAC-091T-8010)

36A (FMAC-091D-3610)

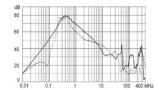


50A (FMAC-091D-5010)

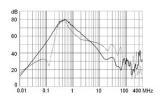


--- 50 $\Omega$  differential mode \_\_\_\_\_ 50 $\Omega$  common mode

110A (FMAC-091G-H110)



150A (FMAC-091G-H210)



# All Variants

Rated Current @ Ta 40°C (75°C) [A]	Characteristic	Rated Voltage [VAC]	Tripped Po- wer Dissipa- tion [W]	Leakage Cur- rent [mA] @ 440V, 60Hz 1)	Contact Resistance [m $\Omega$ ]	Weight [kg]	Screw clamps [mm²] <sup>2)</sup>	Housings	Order Number
16	High attenuation	480	6	8.9	7.6	1 kg	4	1C	FMAC-091C-1610
25	High attenuation	480	8	8.9	4.1	1 kg	4	1C	FMAC-091C-2510
36	High attenuation	480	10	8.9	2.5	1.3 kg	6	1D-6	FMAC-091D-3610
50	High attenuation	480	13	10.2	1.7	1.7 kg	10	1D-10	FMAC-091D-5010
55	High attenuation	480	14	10.2	1.5	1.7 kg	10	1D-10	FMAC-091D-5510
64	High attenuation	480	17	10.2	1.4	2 kg	16	1E	FMAC-091E-6410
110	High attenuation	480	28	11.8	0.8	5.8 kg	50	1G	FMAC-091G-H110
150	High attenuation	480	40	11.8	0.6	7 kg	50	1G	FMAC-091G-H210
80	High attenuation	480	22	11.1	1.1	5.1 kg	25	1T	FMAC-091T-8010

Most Popular.

Availability for all products can be searched real-time:http://www.schurter.com/en/Stock-Check/Stock-Check-SCHURTER

Packaging unit

1 Pcs

**EMC Products** 

<sup>1)</sup> Nominal leakage current acc. to IEC60950 - 5.2.5. under normal operating conditions. Note: worst case leakage current acc. to IEC60950 - Annex G4 (situation with two interrupted lines) can be much higher.

<sup>2)</sup> Maximum conductor cross section (wire gauge) to be used; a comparative table for AWG and mm² values can be found in the general product information www.schurter.com/ emc\_info