# imall

Chipsmall Limited consists of a professional team with an average of over 10 year of expertise in the distribution of electronic components. Based in Hongkong, we have already established firm and mutual-benefit business relationships with customers from, Europe, America and south Asia, supplying obsolete and hard-to-find components to meet their specific needs.

With the principle of "Quality Parts, Customers Priority, Honest Operation, and Considerate Service", our business mainly focus on the distribution of electronic components. Line cards we deal with include Microchip, ALPS, ROHM, Xilinx, Pulse, ON, Everlight and Freescale. Main products comprise IC, Modules, Potentiometer, IC Socket, Relay, Connector. Our parts cover such applications as commercial, industrial, and automotives areas.

We are looking forward to setting up business relationship with you and hope to provide you with the best service and solution. Let us make a better world for our industry!



## Contact us

Tel: +86-755-8981 8866 Fax: +86-755-8427 6832 Email & Skype: info@chipsmall.com Web: www.chipsmall.com Address: A1208, Overseas Decoration Building, #122 Zhenhua RD., Futian, Shenzhen, China



FPR 2-T218 Precision Shunt Resistors



RoHS

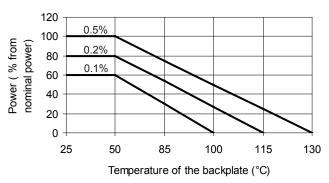




- Power Rating to 30Watt
- Resistance Tolerances to ±0.25%
- TCR to ±15ppm/K
  - Load Stability to 0.1%
- TO-218 (TO-247) Housing

#### **SPECIFICATIONS**

Туре	FPR 2-T218		
Resistance Range	0.002 to 50 Ohms		
Power rating free air 70°C with heatsink	2 W 30 W		
Thermal Resistance Rthj-c	2.5 K/W		
Tolerances from 0.002 Ohms from 0.01 Ohms from 0.02 Ohms	1% / 2% / 5% 0.5% / 1% / 2% / 5% 0.25% / 0.5% / 1% / 2% / 5%		
Stability	0.1% / 0.2% / 0.5% (depends on stress)		
Temperature Coefficient	R > 0.2 Ohms $\pm$ 15ppm/K (20 to 60°C) R ≤ 0.2 Ohms TCR see table A next page		
Voltage Proof	300 VDC		
Thermal EMF	< 0.1µV/K		
Operating Temperature Range	-40 to 130°C		
Resistor Material	CuNiMn-Foil		
Substrate	anodized aluminium		
Housing	PPS		
Connector Material	Cu tinned		
Terminals	2		
Max. Torque	1 Nm		



Derating

Power Rating Notes -

The FPR Series Resistors must be attached to a suitable heatsink. The maximum internal resistor temperature is 130°C. To specify an appropriate heatsink use the following formula :

$$\mathsf{R}_{_{\theta \mathsf{H}}} = \frac{\mathsf{T}_{_{\mathsf{MAX}}} - (\mathsf{P} \times \mathsf{R}_{_{\theta \mathsf{R}}}) - \mathsf{T}_{_{\mathsf{A}}}}{\mathsf{P}}$$


Where:  $R_{_{0H}}$  = Thermal Resistance of Heatsink (K/W)  $R_{_{0R}}$  = Thermal Resistance of Resistor (K/W)  $T_{_{MAX}}$  = Maximum Temperature of Resistor  $T_{_{A}}$  = Ambient Temperature of Heatsink (°C) P = Power Through Resistor (W)

#### **Ordering Information**

Part Number - Resistance - Tolerance FPR 2-T218 0.068 Ohms 0.5%

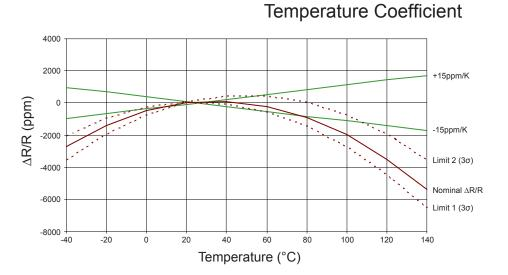
Alhambra CA 91801 www.riedon.com 🖀 (626) 284-9901

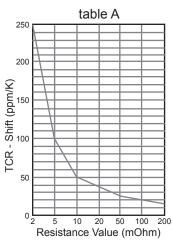
### FPR 2-T218











#### Dimensions

Dimension	mm	tol. (±mm)	inches	tol. (±inches)
А	21.10	0.2	0.83	0.008
В	15.50	0.2	0.61	0.008
С	4.90	0.1	0.19	0.004
D	4.00	0.1	0.16	0.004
E	12.60	0.2	0.50	0.008
F	Ø3.2	0.1	Ø0.13	0.004
G	2.95	0.1	0.12	0.004
Н	17.75	0.2	0.70	0.008
I	10.16	0.2	0.40	0.008
J	1.40	0.1	0.06	0.004
К	3.00	0.1	0.12	0.004
L	14.50	0.2	0.57	0.008
М	2.80	0.1	0.11	0.004
Ν	1.65	0.1	0.06	0.004
0	4.60	0.1	0.18	0.004
Р	6.15	0.2	0.24	0.008
Q	0.80	0.1	0.03	0.004
R	2.00	0.1	0.08	0.004

