

Chipsmall Limited consists of a professional team with an average of over 10 year of expertise in the distribution of electronic components. Based in Hongkong, we have already established firm and mutual-benefit business relationships with customers from, Europe, America and south Asia, supplying obsolete and hard-to-find components to meet their specific needs.

With the principle of "Quality Parts, Customers Priority, Honest Operation, and Considerate Service", our business mainly focus on the distribution of electronic components. Line cards we deal with include Microchip, ALPS, ROHM, Xilinx, Pulse, ON, Everlight and Freescale. Main products comprise IC, Modules, Potentiometer, IC Socket, Relay, Connector. Our parts cover such applications as commercial, industrial, and automotives areas.

We are looking forward to setting up business relationship with you and hope to provide you with the best service and solution. Let us make a better world for our industry!



Contact us

Tel: +86-755-8981 8866 Fax: +86-755-8427 6832

Email & Skype: info@chipsmall.com Web: www.chipsmall.com

Address: A1208, Overseas Decoration Building, #122 Zhenhua RD., Futian, Shenzhen, China





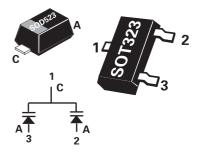


SILICON LOW VOLTAGE HYPERABRUPT VARACTOR DIODES

ZV950V2, ZV952V2, ZV953V2, ZMDC953, FSD273

Device Description

A range of silicon varactor diodes for use in frequency control and filtering. Featuring closely controlled CV characteristics, low voltage operation and high Q. Low reverse current ensures very low phase noise performance. These parts can be used with control voltages from 0.5V to 2.5V, making them ideal for 3 volt systems. Available in miniature surface mount packages.



Features

- Close tolerance C-V characteristics
- Tuning from 0.5 to 2.5 Volts to suit 3 volt systems
- Low I_R (typically 10pA)
- Excellent phase noise performance
- High Q at low voltage
- Miniature surface mount packages
- Band selection for DAB applications FSD273

Applications

- VCXO and TCXO
- Wireless communications
- Pagers
- Mobile radio
- Digital Radio receivers



TUNING CHARACTERISTICS at T_{amb} = 25°C

PART	CAPACITANCE pF V _R =0.5V, f=1MHz	CAPACITANCE pF V _R =1.5V, f=1MHz		$\begin{array}{c} \text{CAPACITANCE} \\ \text{RATIO C}_{0.5} \ / \ \text{C}_{2.5} \\ \text{f=1MHz} \end{array}$	Minimum Q V _R =0.5V f=50MHz
	Min	Min	Max	Min	
ZV950V2	9.5	6.3	7.8	2.0	250
ZV952V2	19	12.7	15.7	2.0	250
ZV953V2	45	30	37	2.0	200
ZMDC953(DUAL)	45	30	37	2.0	250

ZMDC953 is available banded to tighter capacitance range. This product has the order code FSD273TA. Measured at VR=1.5V the bands are

Band A = 30.0 to 32.5Band B = 32.3 to 34.7Band C = 34.5 to 37.0

Product is supplied in reels. A banded reel will only contain a single band. Shipments containing several reels may have reels in different bands. It is not possible to supply a specific band as processing affects which bands are available

ABSOLUTE MAXIMUM RATINGS

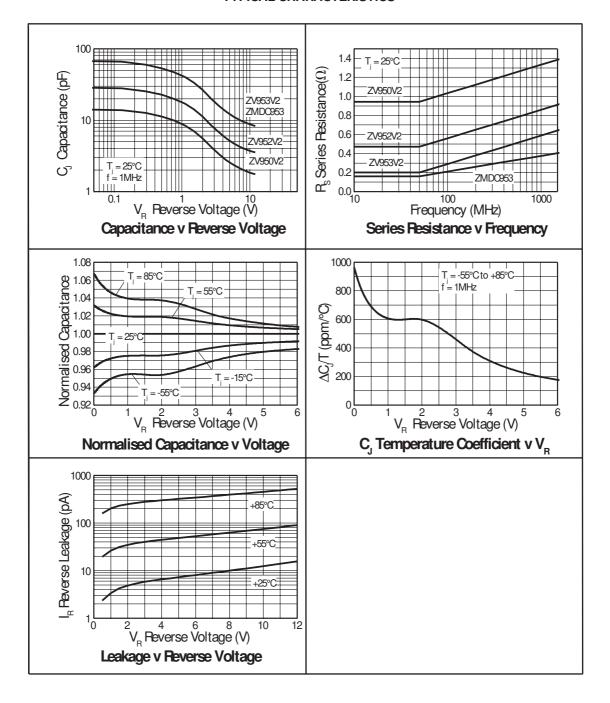
PARAMETER	SYMBOL	MAX	UNIT
Reverse voltage	V_{R}	12	V
Forward current	I _F	100	m A
Power dissipation at T _{amb} = 25°C SOD523	P _{tot}	250	m W
Power dissipation at T _{amb} = 25°C SOT323	P _{tot}	300	m W

ELECTRICAL CHARACTERISTICS at Tamb = 25°C

PARAMETER	CONDITIONS	MIN.	TYP.	MAX.	UNIT
Reverse breakdown voltage	I _R = 10uA	12			V
Reverse voltage leakage	V _R = 8V		0.010	20	nA



TYPICAL CHARACTERISTICS



ORDER CODES AND PART MARKING

SOD523		SOT323		
T		*		
ORDER CODE	PART MARK	ORDER CODE	PART MARK	
ZV950V2TA	50			
ZV952V2TA	52			
ZV953V2TA	53	ZMDC953TA 54		
		FSD273TA	55	Band A
		FSD273TA	56	Band B
		FSD273TA	57	Band C

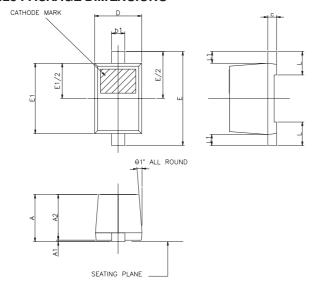
FSD273 is a band selected version of the ZMDC953. Product is supplied in reels containing a single capacitance band. Shipments of several reels may contain reels of different bands. It is not possible for customers to specify a particular band, because availability is process dependent.

TAPE AND REEL INFORMATION

REEL CODE	REEL SIZE	TAPE WIDTH	QUANTITY PER REEL
TA	7 inch (180mm)	8 m m	3000

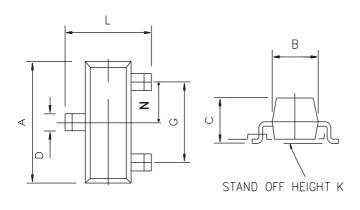


SOD523 PACKAGE DIMENSIONS



	MILLIMETRES			
	MIN.	MAX		
Α	_	0.800		
A1	0.000	0.100		
A2	0.600	0.800		
b1	0.160	0.300		
С	0.080	0.220		
D	0.700	0.900		
Е	1.500	1.700		
E1	1.100	1.300		
L	0.200	0.400		
L1	0.170	0.230		
θ1°	4°	10°		

SOT323 PACKAGE DIMENSIONS



DIM	Millimetres		Inches		
	MIN	MAX	MIN	MAX	
Α	1.8	2.2	0.071	0.087	
В	1.15	1.35	0.045	0.053	
С	0.8	1.0	0.031	0.039	
D	0.2	0.4	0.008	0.016	
F	0.1	0.25	0.004	0.01	
G	1.2	1.4	0.047	0.055	
K	-	0.1	-	0.004	
L	2.0	2.2	0.079	0.087	
N	0.60	0.70	0.023	0.028	



© Zetex plc 2001

Zetex plc Fields New Road Chadderton Oldham, OL9 8NP United Kingdom Telephone (44) 161 622 4422 Fax: (44) 161 622 4420

Germany Telefon: (49) 89 45 49 49 0 Fax: (49) 89 45 49 49 49

Zetex GmbH Streitfeldstraße 19

D-81673 München

Zetex Inc 700 Veterans Memorial Hwy Hauppauge, NY11788

Telephone: (631) 360 2222 Fax: (631) 360 8222

Zetex (Asia) Ltd 3701-04 Metroplaza, Tower 1 Hing Fong Road Kwai Fong Hong Kong Telephone: (852) 26100 611 Fax: (852) 24250 494

These offices are supported by agents and distributors in major countries world-wide.

This publication is issued to provide outline information only which (unless agreed by the Company in writing) may not be used, applied or reproduced for any purpose or form part of any order or contract or be regarded as a representation relating to the products or services concerned. The Company reserves the right to alter without notice the specification, design, price or conditions of supply of any product or service.

For the latest product information, log on to **www.zetex.com**

