

Chipsmall Limited consists of a professional team with an average of over 10 year of expertise in the distribution of electronic components. Based in Hongkong, we have already established firm and mutual-benefit business relationships with customers from, Europe, America and south Asia, supplying obsolete and hard-to-find components to meet their specific needs.

With the principle of "Quality Parts, Customers Priority, Honest Operation, and Considerate Service", our business mainly focus on the distribution of electronic components. Line cards we deal with include Microchip, ALPS, ROHM, Xilinx, Pulse, ON, Everlight and Freescale. Main products comprise IC, Modules, Potentiometer, IC Socket, Relay, Connector. Our parts cover such applications as commercial, industrial, and automotives areas.

We are looking forward to setting up business relationship with you and hope to provide you with the best service and solution. Let us make a better world for our industry!



Contact us

Tel: +86-755-8981 8866 Fax: +86-755-8427 6832

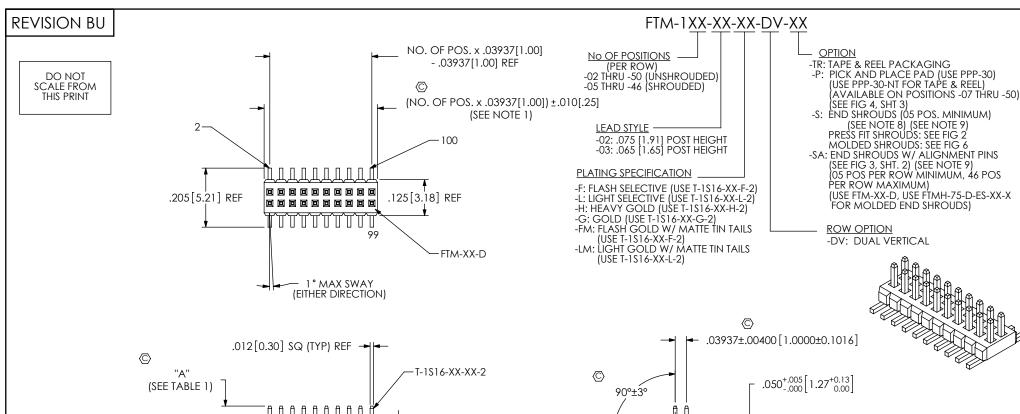
Email & Skype: info@chipsmall.com Web: www.chipsmall.com

Address: A1208, Overseas Decoration Building, #122 Zhenhua RD., Futian, Shenzhen, China









.038[0.97] REF

FIG 1 FTM-1XX-02-X-DV SHOWN

NOTES:

- 1. PARTS MAY BE CUT TO POSITION; .010 MAX CUT FLASH
- 2. SHEAR TAILS TO DIMENSION SHOWN; .003 MAX BURR.
- 3. NOTE DELETED.
- 4. © REPRESENTS A CRITICAL DIMENSION
- FOR STATISTICAL PROCESS CONTROL.
- 5. NOTE DELETED.
- 6. NOTE DELETED
- 7. POSITIONS -02 THRU -04 TO BE LAYER PACKAGED, AND POSITIONS -05 THRU -50 TO BE TUBE PACKAGED.
- 8. PARTS WITH -S OPTION ARE TO APPEAR AS SHOWN IN FIG 2 OR FIG 6 AT SAMTEC'S DISCRETION.
- 9. 4 POSITIONS MUST BE ADDED TO PART CALL OUT TO ALLOW FOR PUSH ON SHROUDS. EX: FTM-125-02-L-DV-S REQUIRES A 29 POSITION STRIP.
- 10. MINIMUM PUSHOUT FORCE: .5 LB (8 OZ)

TABLE 1		
LEAD STYLE	"A"	TERMINAL
-02	.075 [1.91]	T-1S16-03-XX-2
-03	.065 [1.65]	T-1S16-04-XX-2

PATENT NUMBERS 5655914 / 5785536

.004[.10]

TERMINAL:

CRITICAL DIMENSION INSPECTION INSTRUCTION TABLE			
ASSEMBLY OPERATION	IN PROCESS INSPECTION		
AUTO FILL T-1\$16-XX-XX-2	C1, C3 C5, C6, C8		
CUT TO POSITION	C2, C7		
INSTALL FEM	C9, C10, C16		
INSTALL FEM-A	C12		
INSTALL PICK AND PLACE PAD	C13		

CPC'S INTENTIALLY DELETED: C4, C11, C14, C15

PHONE: 812-944-6733

e-Mail: info@SAMTEC.com

UNLESS OTHERWISE SPECIFIED. PROPRIETARY NOTE DIMENSIONS ARE IN INCHES. THIS DOCUMENT CONTAINS INFORMATION CONFIDENTIAL AND PROPRIETARY TO TOLERANCES ARE: SAMTEC, INC. AND SHALL NOT BE REPRODUCED OR TRANSFERRED TO OTHER DOCUMENTS OR DECIMALS **ANGLES** DISCLOSED TO OTHERS OR USED FOR ANY .XX: ±.01 [.3] .XXX: ±.005 [3° PURPOSE OTHER THAN THAT WHICH IT WAS 13] OBTAINED WITHOUT THE EXPRESSED WRITTEN .XXXX: ±.0020 [.051] CONSENT OF SAMTEC, INC DO NOT SCALE DRAWING MATERIAI -BODY: VECTRA E130 MAX FLASH ALLOWED: .002 [.05] MAX GATE VESTIGE ALLOWED: .002 [.05] COLOR: BLACK

:\DWG\MISC\MKTG\FTM-1XX-XX-XX-DV-XX-MKT.SLDDRW

.040 [1.02]

(SEE NOTE 2)

1mm x 1mm LOW PROFILE SMT STRIP ASM

520 PARK EAST BLVD, NEW ALBANY, IN 47150

FAX: 812-948-5047

code: 55322

FTM-1XX-XX-XX-DV-XX

BY: B MENEAR 2/13/2006 SHEET 1 OF 3

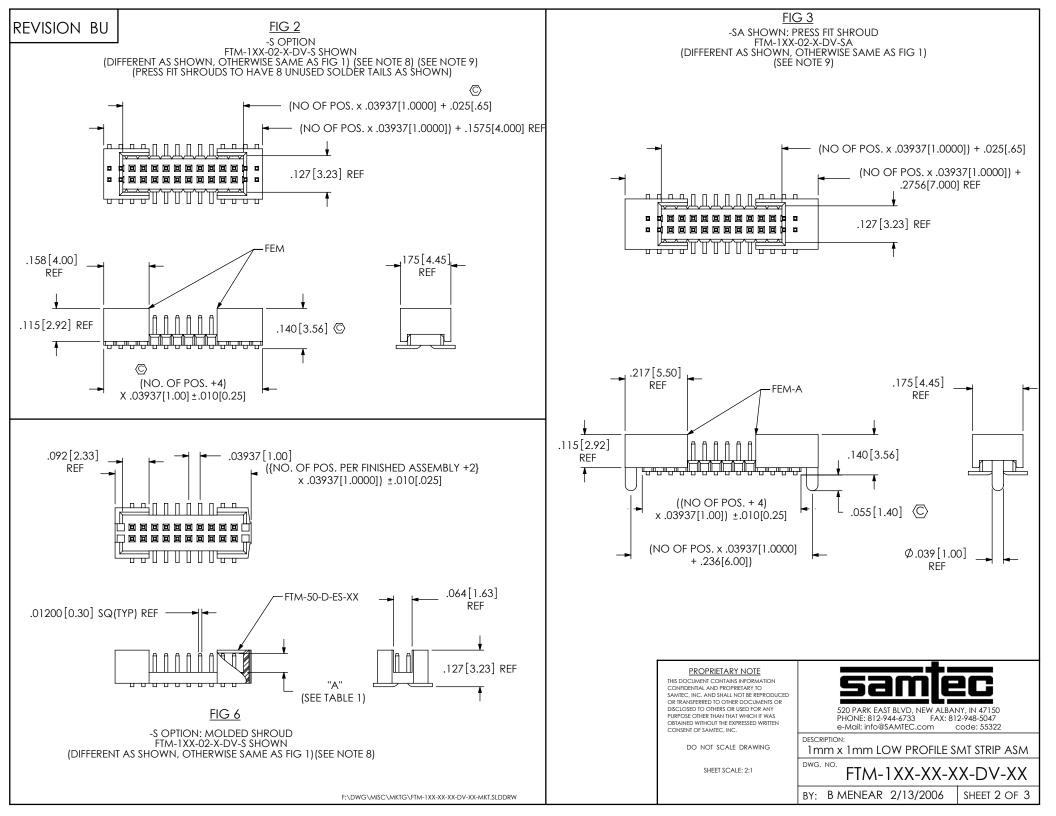
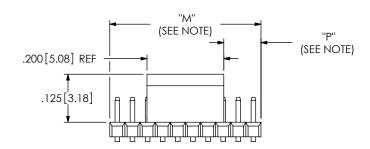
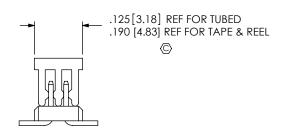


FIG 4 (DIFFERENT AS SHOWN, OTHERWISE SAME AS FIG 1)





NOTE: "M" = USED MEASURED DIMENSION (REF) "P" = $\{("M" - .200 [5.08]) / 2\} + / -.020 [.51]$

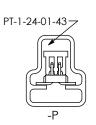
PACKAGING VIEW

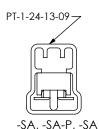
(SEE NOTE 7)

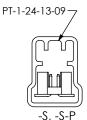
PACKAGING TABLE PACKAGING TUBE **OPTIONS PLUGS** PT-1-24-01-49 W/0 OPTION TP-30 PT-1-24-01-43 TP-24 -S, -S-P, -SA, -SA-P PT-1-24-13-09 TP-24

ONLY POSITIONS -05 THRU -50 ARE TO BE TUBED. POSITIONS -02 THRU -04 TO BE LAYER PACKAGED ONLY. INSERT PLUG TP-30 AT AN ANGLE INTO PT-1-24-01-49, PLUG MUST SUPPORT THE INSULATOR.

PT-1-24-01-49 NO OPTION







PROPRIETARY NOTE THIS DOCUMENT CONTAINS INFORMATION CONFIDENTIAL AND PROPRIETARY TO DO NOT SCALE DRAWING

F:\DWG\MISC\MKTG\FTM-1XX-XX-DV-XX-MKT.SLDDRW

SAMTEC, INC., AND SHALL NOT BE REPRODUCED OR TRANSFERRED TO OTHER DOCUMENTS OR DISCLOSED TO OTHERS OR USED FOR ANY PURPOSE OTHER THAN THAT WHICH IT WAS OBTAINED WITHOUT THE EXPRESSED WRITTEN CONSENT OF SAMTEC, INC.

SHEET SCALE: 4:1



520 PARK EAST BLVD, NEW ALBANY, IN 47150 PHONE: 812-944-6733 FAX: 812-948-5047 e-Mail: info@SAMTEC.com code: 55322

1mm x 1mm LOW PROFILE SMT STRIP ASM

FTM-1XX-XX-XX-DV-XX

BY: B MENEAR 2/13/2006 SHEET 3 OF 3