

Chipsmall Limited consists of a professional team with an average of over 10 year of expertise in the distribution of electronic components. Based in Hongkong, we have already established firm and mutual-benefit business relationships with customers from, Europe, America and south Asia, supplying obsolete and hard-to-find components to meet their specific needs.

With the principle of "Quality Parts, Customers Priority, Honest Operation, and Considerate Service", our business mainly focus on the distribution of electronic components. Line cards we deal with include Microchip, ALPS, ROHM, Xilinx, Pulse, ON, Everlight and Freescale. Main products comprise IC, Modules, Potentiometer, IC Socket, Relay, Connector. Our parts cover such applications as commercial, industrial, and automotives areas.

We are looking forward to setting up business relationship with you and hope to provide you with the best service and solution. Let us make a better world for our industry!



Contact us

Tel: +86-755-8981 8866 Fax: +86-755-8427 6832

Email & Skype: info@chipsmall.com Web: www.chipsmall.com

Address: A1208, Overseas Decoration Building, #122 Zhenhua RD., Futian, Shenzhen, China









Ferrule — FWH 500V: 0.25-30A

FWH (6 x 32mm)

Specifications

Description: Ferrule style high

speed fuses.

Dimensions: See dimensions

illustrations. Ratings:

Volts: - 500Vac

Amps: -0.25-30A

IR: -50kA at $\ge 20\%$ pf (0.25-20A)

- 20kA at ≥ 20% pf (25-30A)

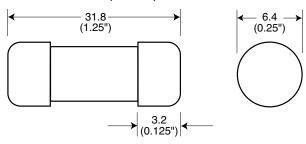
Agency Information: CE, UL Recognition 0.25-30A, CSA

Component Acceptance: 0.25-7A

Opening Times

Amp Ratings	150%	200%	300%	
0.25-7	> 30 min	< 30 min	≤ 10 sec	
10-30	< 30 min	< 30 min	≤ 10 sec	

Dimensions - mm (inches)



Catalog Numbers

		Electrical Characteristics				
		Rated	I²t (A² Sec)			
Catalog		Current		Clearing	Watts	
Numbers	Size	RMS-Amps	Pre-arc	at 500V	Loss	
FWH250A6F		0.25*	0.01	0.05	2.7	
FWH500A6F		0.5*	0.05	0.25	1.2	
FWH-001A6F		1*	0.4	2	1.7	
FWH-002A6F		2*	1.3	3.5	3.2	
FWH-3.15A6F		3.15*	3.1	7.7	2.9	
FWH-005A6F		5*	15	40	2.1	
FWH-6.30A6F	6 x 32mm	6.3*	36	90	2.3	
FWH-007A6F	(¼" x 1¼")	7*	50	125	2.5	
FWH-010A6F		10**	9.9	139	2.86	
FWH-12.5A6F		12.5**	20	60	3.53	
FWH-015A6F		15**	44	146	3.08	
FWH-016A6F		16**	48	177	4.48	
FWH-020A6F		20**	75	259	4.26	
FWH-025A6F		25**	126	345	-	
FWH-030A6F		30**	145	430	_	

- *300% minimum opening current at rated voltage.
 **200% minimum opening current at rated voltage.
- Consult Cooper Bussmann for DC ratings.
 See accessories on page 216.

Features and Benefits

- Excellent cycling capability and DC performance
- · Low arc voltage and low energy let-through (I2t)
- · Low watts loss in a compact size
- · Used with finger-safe holders/blocks

Typical Applications

- DC common bus
- · DC drives
- Power converters/rectifiers
- · Reduced voltage starters

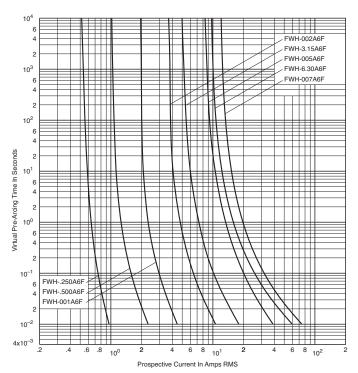
Data Sheet: 720038



Ferrule — FWH 500V: 0.25-30A


FWH 0.25-7A: 500V (6 x 32mm)

Time-Current Curve



FWH 10-30A: 500V (6 x 32mm)

Time-Current Curve



Data Sheet: 35785256 Data Sheet: 50955