

Chipsmall Limited consists of a professional team with an average of over 10 year of expertise in the distribution of electronic components. Based in Hongkong, we have already established firm and mutual-benefit business relationships with customers from, Europe, America and south Asia, supplying obsolete and hard-to-find components to meet their specific needs.

With the principle of "Quality Parts, Customers Priority, Honest Operation, and Considerate Service", our business mainly focus on the distribution of electronic components. Line cards we deal with include Microchip, ALPS, ROHM, Xilinx, Pulse, ON, Everlight and Freescale. Main products comprise IC, Modules, Potentiometer, IC Socket, Relay, Connector. Our parts cover such applications as commercial, industrial, and automotives areas.

We are looking forward to setting up business relationship with you and hope to provide you with the best service and solution. Let us make a better world for our industry!



Contact us

Tel: +86-755-8981 8866 Fax: +86-755-8427 6832

Email & Skype: info@chipsmall.com Web: www.chipsmall.com

Address: A1208, Overseas Decoration Building, #122 Zhenhua RD., Futian, Shenzhen, China









Ferrule — FWH 500V: 1-30A

FWH (14 x 51mm)

Specifications

Description: Ferrule style high

speed fuses.

Dimensions: See dimensions

illustration. Ratings:

Volts: - 500Vac/dc

Amps: - 1-30A

IR: - 200kA RMS Sym.

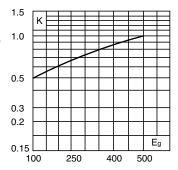
50kA @500Vdc

Agency Information: CE, UL Recognition 1- 30A & CSA Component Acceptance: 5 - 30A.

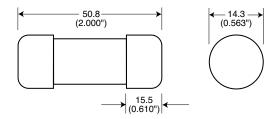


Total Clearing I2t

The total clearing I2t at rated voltage and at power factor of 15% are given in the electrical characteristics. For other voltages, the clearing I2t is found by multiplying by correction factor, K, given as a function of applied working voltage, E_{q} , (rms).



Dimensions - mm (inches)

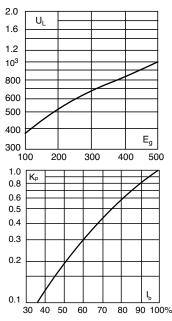


Arc Voltage

This curve gives the peak arc voltage, U_I , which may $_{I}$ 1.2 appear across the fuse during its operation as a function of the applied working voltage, E_g , (rms) at a power factor of 15%.

Power Losses

Watts loss at rated current is given in the electrical characteristics. The curve allows the calculation of the power losses at load currents lower than the rated current. The correction factor, K_p, is given as a function of the RMS load current, Ib, in % of the rated



Catalog Numbers

		Electrical Characteristics			
		Rated	I²t (A² Sec)		
Catalog		Current		Clearing	Watts
Numbers	Size	RMS-Amps	Pre-arc	at 500V	Loss
FWH-1A14F		1	_	_	_
FWH-2A14F		2	_	_	_
FWH-3A14F		3	_	_	2.3
FWH-4A14F		4	_	_	_
FWH-5A14F		5	1.6	6.4	1.5
FWH-6A14F	14 x 51mm	6	1.6	6.4	1.5
FWH-10A14F	(%6" x 2")	10	3.6	13	4
FWH-12A14F		12	_	_	_
FWH-15A14F		15	10	40	5.5
FWH-20A14F		20	26	96	6
FWH-25A14F		25	49	191	7
FWH-30A14F		30	58	232	9

[·] Watts loss provided at rated current.

Features and Benefits

- · Excellent cycling capability and DC performance
- · Low arc voltage and low energy let-through (I2t)
- · Low watts loss in a compact size
- · Used with finger-safe holders/blocks

Typical Applications

- · DC common bus
- · DC drives
- Power converters/rectifiers
- · Reduced voltage starters

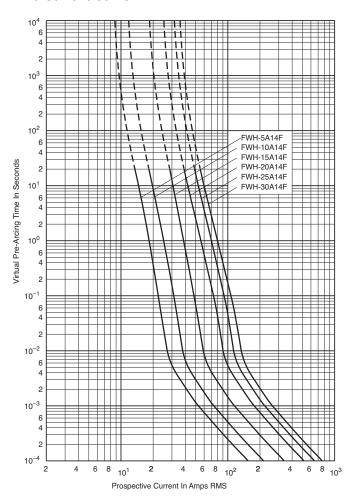
[·] See accessories on page 216.



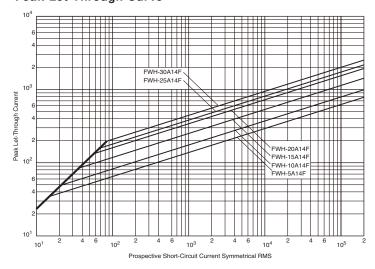
Ferrule — FWH 500V: 1-30A

FWH 1-30A: 500V (14 x 51mm)

Time-Current Curve



Peak Let-Through Curve



Data Sheet: 35785298