

Chipsmall Limited consists of a professional team with an average of over 10 year of expertise in the distribution of electronic components. Based in Hongkong, we have already established firm and mutual-benefit business relationships with customers from, Europe, America and south Asia, supplying obsolete and hard-to-find components to meet their specific needs.

With the principle of "Quality Parts, Customers Priority, Honest Operation, and Considerate Service", our business mainly focus on the distribution of electronic components. Line cards we deal with include Microchip, ALPS, ROHM, Xilinx, Pulse, ON, Everlight and Freescale. Main products comprise IC, Modules, Potentiometer, IC Socket, Relay, Connector. Our parts cover such applications as commercial, industrial, and automotives areas.

We are looking forward to setting up business relationship with you and hope to provide you with the best service and solution. Let us make a better world for our industry!



Contact us

Tel: +86-755-8981 8866 Fax: +86-755-8427 6832

Email & Skype: info@chipsmall.com Web: www.chipsmall.com

Address: A1208, Overseas Decoration Building, #122 Zhenhua RD., Futian, Shenzhen, China







G5NB-EL

PCB Power Relay

A slim compact Relay with 7 A switching capacity

- 7 A (250 VAC), 5 A (30 VDC) high capacity switching with compact size.
- Minimum 200,000 operations durability at 5 A (250 VAC) switching.
- IEC/EN 60335-1 conformed.
- Ambient operating temperature: max. 85°C

RoHS Compliant



■Model Number Legend

G5NB- $\boxed{}$ $\boxed{\phantom{0$

1. Number of Poles

1 : 1-pole

2. Contact Form

A : SPST-NO (1a)

3. Enclosure rating

4 : Fully sealed

4. Classification

EL : High capacity and electrical

durability

5. Conformity standard

HA: IEC/EN 60335-1 conformed

■Application Examples

- Home appliances
- Industrial equipment
- Building automation

■Ordering Information

Classification	Item Contact form	Enclosure rating	Model	Rated coil voltage	Minimum packing unit
Single stable relay	SPST-NO (1a)	Fully Sealed	G5NB-1A4-EL-HA	5, 12, 24 VDC	100 pcs/Tray

Note. When ordering, add the rated coil voltage to the model number.

Example: G5NB-1A4-EL-HA DC12

Rated coil voltage

However, the notation of the coil voltage on the product case as well as on the packing will be marked as □□ VDC.

■Ratings

●Coil

Ite	Rated current (mA)	Coil resistance (Ω)	Must operate voltage (V)	(V)	Max. voltage (V)	Power consumption (mW)
Rated voltage				% of rated voltage		
5 VDC	40.0	125				
12 VDC	16.7	720	75% max.	10% min.	160% (at 23°C)	Approx. 200
24 VDC	8.3	2,880				

Note 1. The rated current and coil resistance are measured at a coil temperature of 23°C with a tolerance of ±10%.

Note 2. The operating characteristics are measured at a coil temperature of 23°C.

Note 3. The "Max. voltage" is the maximum voltage that can be applied to the relay coil.

●Contacts

Item Load	Resistive load
Contact Type	Single
Contact material	Ag-alloy (Cd free)
Rated load	5 A at 250 VAC, 7 A at 250 VAC
nateu loau	5 A at 30 VDC
Rated carry current	5 A at DC, 7 A at AC
Max. switching voltage	250 VAC, 30 VDC
Max. switching current	5 A at DC, 7 A at AC

■Characteristics


Contact resi	stance *1	100 mΩ max.		
Operate time	е	10 ms max.		
Release time	е	10 ms max.		
Insulation re	sistance *2	1,000 $M\Omega$ min.		
Dielectric	Between coil and contacts	4,000 VAC, 50/60 Hz for 1 min		
strength	Between contacts of the same polarity	750 VAC, 50/60 Hz for 1 min		
Insulation distance	Between coil and contacts	Clearance: 6 mm, Creepage: 6 mm		
Impulse withstand voltage	Between coil and contacts	10 kV (1.2 x 50 μs)		
Vibration	Destruction	10 to 55 to 10 Hz, 0.75 mm single amplitude (1.5 mm double amplitude)		
resistance	Malfunction	10 to 55 to 10 Hz, 0.75 mm single amplitude (1.5 mm double amplitude)		
Shock	Destruction	1,000 m/s ²		
resistance	Malfunction	100 m/s ²		
	Mechanical	5,000,000 operations min.		
Durability	Electrical (resistive load)	200,000 operations at 250 VAC, 5 A 50,000 operations at 250 VAC, 7 A 100,000 operations at 30 VDC, 5 A (with a rated load at 900 operations/h)		
Failure rate	(P level) (reference value) *3	DC5V 10mA		
Ambient ope	erating temperature	-40°C to 85°C (with no icing or condensation)		
Ambient ope	erating humidity	5% to 85%		
Weight		Approx. 4 g		

Note. The data shown above are initial value.

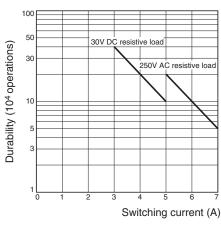
- *1. Measurement conditions: 5 VDC, 1 A, voltage drop method
- *2. Measurement conditions: Measured at the same points as the dielectric strength using a 500 VDC ohmmeter.
- *3. This value was measured at a switching frequency of 120 operations/min.

■Engineering Data

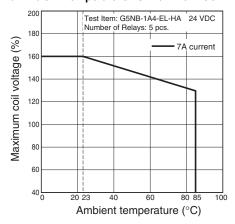
Maximum Switching Capacity



Durability

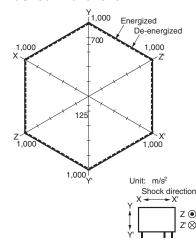


●Ambient Temperature vs. Maximum Coil Voltage



Note: The maximum coil voltage refers to the maximum value in a varying range of operating power voltage, not a continuous voltage.

Shock malfunction



Test Item: G5NB-1A4-EL-HA 24 VDC Number of Relays: 5 pcs Test Method: Shock was applied 3 times in 6 directions along 3 axes and the level at which shock caused malfunction was measured.

Rating: 100 m/s²

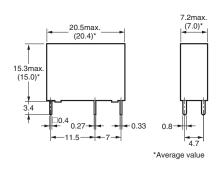
5 N B-E

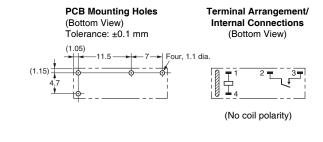
■Dimensions

(Unit: mm)

G5NB-1A4-EL-HA







■Approved Standards

The approval rating values for overseas standards are different from the performance values determined individually. Confirm the values before use.

●UL Recognized: 🕦 (File No. E41515) CSA Certified: ⑥ (File No. LR31928)

Model	Contact form	Coil ratings	Contact ratings	Number of test operations
	SPST-NO (1a)	5 to 24V DC	7A 250V AC (General Purpose) 85°C	30,000
G5NB-1A4-EL-HA			5A 250V AC (General Purpose) 85°C	50,000
			5A 30V DC (Resistive) 85°C	6,000

●EN/IEC, VDE Certified ♠ (Certificate No. 137575)

	Model	Contact form	Coil ratings	Contact ratings	Number of test operations
	G5NB-1A4-EL-HA	SPST-NO	O 5, 12, 24V DC	7A 250V AC (Resistive) 85°C	10,000
		(1a)		5A 30V DC (Resistive) 85°C	

■Precautions

●Please refer to "PCB Relays Common Precautions" for correct use.

■Other data

Creepage distance	6.0 mm
Clearance distance	6.0 mm
Insulation Material Group	III a
Type of insulation coil-contact circuit	Reinforced
open contact circuit	Micro disconnection
Rated Insulation Voltage	250V
Pollution degree	3
Rated voltage system	250V
Overvoltage category	
Category of protection according to IEC 61810-1	RT III
Glow wire according to IEC 60335-1	<ha models="" only=""> GWT 750°C min. (IEC 60695-2-11) / GWFI 850°C min. (IEC 60695-2-12)</ha>
Tracking Index of relay base	PTI 250V min. (housing Parts)
Flammability class according to UL94	V-0

Application examples provided in this document are for reference only. In actual applications, confirm equipment functions and safety before using the product.
Consult your OMRON representative before using the product under conditions which are not described in the manual or applying the product to nuclear control systems, railroad

Contact: www.omron.com/ecb

Note: Do not use this document to operate the Unit.

OMRON Corporation

Electronic and Mechanical Components Company

Cat. No. K270-E1-04 0117(0914)(O)

Consult your OMRON representative before using the product under conditions which are not described in the manual or applying the product to nuclear control systems, railroad
systems, aviation systems, explicitly equipment, and other systems or equipment that may have a serious
influence on lives and property if used improperly. Make sure that the ratings and performance characteristics of the product provide a margin of safety for the system or
equipment, and be sure to provide the system or equipment with double safety mechanisms.