imall

Chipsmall Limited consists of a professional team with an average of over 10 year of expertise in the distribution of electronic components. Based in Hongkong, we have already established firm and mutual-benefit business relationships with customers from, Europe, America and south Asia, supplying obsolete and hard-to-find components to meet their specific needs.

With the principle of "Quality Parts, Customers Priority, Honest Operation, and Considerate Service", our business mainly focus on the distribution of electronic components. Line cards we deal with include Microchip, ALPS, ROHM, Xilinx, Pulse, ON, Everlight and Freescale. Main products comprise IC, Modules, Potentiometer, IC Socket, Relay, Connector. Our parts cover such applications as commercial, industrial, and automotives areas.

We are looking forward to setting up business relationship with you and hope to provide you with the best service and solution. Let us make a better world for our industry!



Contact us

Tel: +86-755-8981 8866 Fax: +86-755-8427 6832 Email & Skype: info@chipsmall.com Web: www.chipsmall.com Address: A1208, Overseas Decoration Building, #122 Zhenhua RD., Futian, Shenzhen, China





GBPC35005T/W thru GBPC3504T/W

 $V_{RRM} = 50 V - 400 V$

l_o = 35 A

Single Phase Glass Passivated Silicon Bridge Rectifier

Features

- Integrally molded heat sink provides low thermal resistance
- for maximum heat dissipation
- High surge current capability
- Universal 3-way terminals: snap on, wire-around, or P.C
 based accuration
- board mounting
- High temperature soldering guaranteed: 260°C/ 10 seconds
- at 5 lbs (2.3 kg) tension
- Not ESD Sensitive

Mechanical Data

Case: Molded plastic with heat sink integrally mounted in the bridge encapsulation

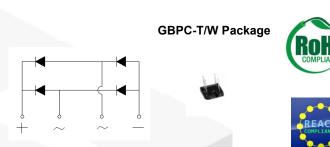
Terminals: Either nickel plated 0.25". Faston lugs or copper leads 0.040" diameter.

Polarity: Polarrity symbols marked on the body

Mounting position: Bolt down on heat-sink with silicone thermal compound between bridge and mounting surface

Weight: 15 grams or 0.53 ounces

Mounting torque: 20 inch-lbs max





Parameter	Symbol Conditions	GBPC35005T/W	GBPC3501T/W	GBPC3502T/W	GBPC3504T/W	Unit
Repetitive peak reverse volta	ige V _{RRM}	50	100	200	400	V
RMS reverse voltage	V _{RMS}	35	70	140	280	V
DC blocking voltage	V _{DC}	50	100	200	400	V
Operating temperature	Tj	-55 to 150	-55 to 150	-55 to 150	-55 to 150	°C
Storage temperature	T _{stg}	-55 to 150	-55 to 150	-55 to 150	-55 to 150	°C

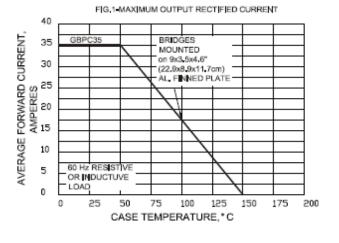
Electrical characteristics at Tc = 25 °C, unless otherwise specified

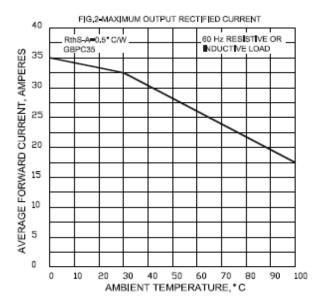
Single phase, half sine wave, 60 Hz, resistive or inductive load For capacitive load derate current by 20%

Parameter	Symbol	Conditions	GBPC35005T/W	GBPC3501T/W	GBPC3502T/W	GBPC3504T/W	Unit
Maximum average forward rectified current	Ι _ο	T _c = 50 °C	35.0	35.0	35.0	35.0	А
Peak forward surge current	I _{FSM}	single sine-wave	400	400	400	400	А
Maximum instantaneous forward voltage drop per leg	V_{F}	I _F = 17.5 A	1.1	1.1	1.1	1.1	V
Maximum DC reverse current at	I _R	T _a = 25 °C	5	5	5	5	μA
rated DC blocking voltage per leg		T _a = 125 °C	500	500	500	500	
Rating for fusing	l ² t	1 ms < t _m < 8.3 ms	660	660	660	660	A ² sec
RMS isolation voltage from case to leads	V _{ISO}		2500	2500	2500	2500	V
Typical junction capacitance	Cj		300	300	300	300	pF
Typical thermal resistance	R _{oJC}		1.4	1.4	1.4	1.4	°C/W



GBPC35005T/W thru GBPC3504T/W





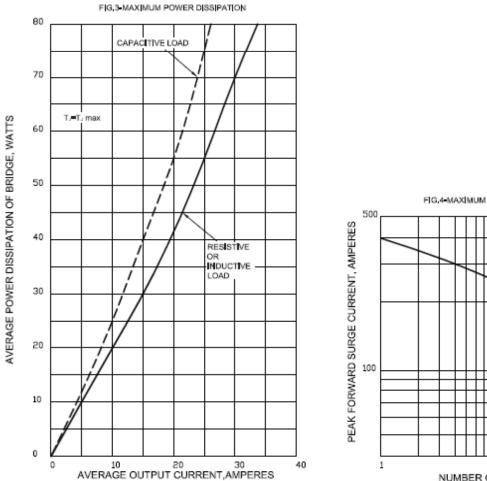
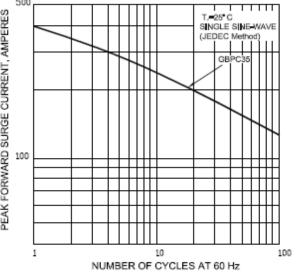


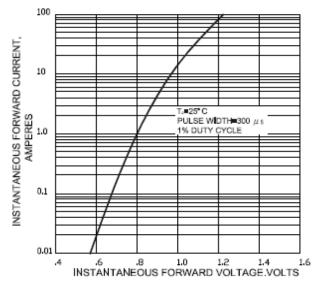
FIG.4-MAXIMUM NON-REPEITIVE PEAK FORWARD

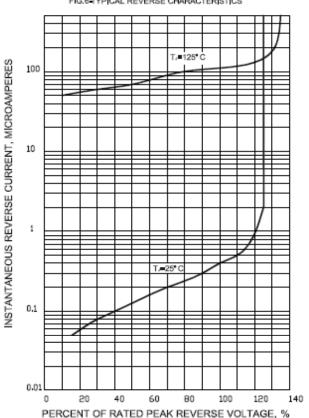




GBPC35005T/W thru GBPC3504T/W

FIG.5-TYPICAL INSTANTANEOUS FORWARD CHARACTERISTICS PER LEG





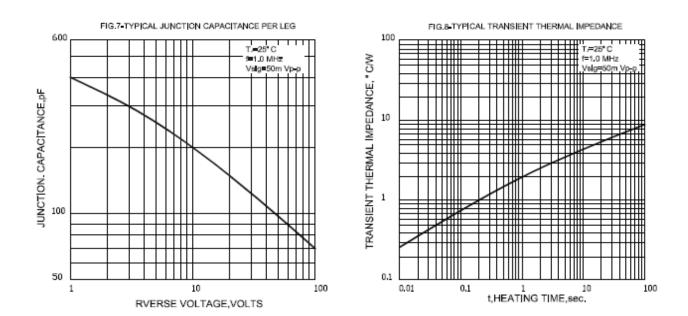


FIG.6-TYPICAL REVERSE CHARACTERISTICS



Package dimensions and terminal configuration

Product is marked with part number and terminal configuration.

