

Chipsmall Limited consists of a professional team with an average of over 10 year of expertise in the distribution of electronic components. Based in Hongkong, we have already established firm and mutual-benefit business relationships with customers from, Europe, America and south Asia, supplying obsolete and hard-to-find components to meet their specific needs.

With the principle of "Quality Parts, Customers Priority, Honest Operation, and Considerate Service", our business mainly focus on the distribution of electronic components. Line cards we deal with include Microchip, ALPS, ROHM, Xilinx, Pulse, ON, Everlight and Freescale. Main products comprise IC, Modules, Potentiometer, IC Socket, Relay, Connector. Our parts cover such applications as commercial, industrial, and automotives areas.

We are looking forward to setting up business relationship with you and hope to provide you with the best service and solution. Let us make a better world for our industry!



Contact us

Tel: +86-755-8981 8866 Fax: +86-755-8427 6832

Email & Skype: info@chipsmall.com Web: www.chipsmall.com

Address: A1208, Overseas Decoration Building, #122 Zhenhua RD., Futian, Shenzhen, China







Glass Passivated Bridge Rectifiers



GBU15005-G Thru. GBU1510-G

Reverse Voltage: 50 to 1000V

Forward Current: 15.0A

RoHS Device



Features

- -Surge overload rating -240 amperes peak.
- -Ideal for printed circuit board.
- -UL recognized file # E349301



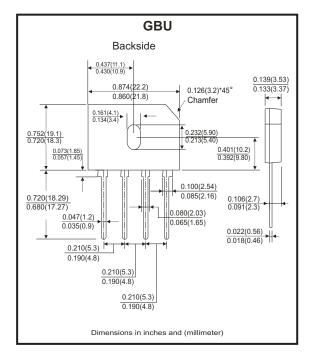
Mechanical Data

-Epoxy: UL 94V-0 rate flame retardant.

-Case: Molded plastic, GBU

-Mounting position: Any

-Weight: 3.91 grams (approx.).



Maximum ratings and electrical characteristics

Rating at 25°C ambient temperature unless otherwise specified. Single phase, half wave ,60Hz, resistive or inductive load For capacitive load, derate current by 20%

Parameter	Symbol	GBU 15005-G	GBU 1501-G	GBU 1502-G	GBU 1504-G	GBU 1506-G	GBU 1508-G	GBU 1510-G	Unit
Maximum Recurrent Peak Reverse Voltage	V _{RRM}	50	100	200	400	600	800	1000	V
Maximum RMS Voltage	V _{RMS}	35	70	140	280	420	560	700	V
Maximum DC Blocking Voltage	V _{DC}	50	100	200	400	600	800	1000	V
Maximum Average Forward (With heatsink Note2) Rectified Current @Tc=100°C (without heatsink)	I _(AV)	15.0 3.2					А		
Peak Forward Surge Current, 8.3ms Single Half Sine-Wave Super Imposed On Rated Load (JEDEC Method)	Ігэм	240					А		
Maximum Forward Voltage at 7.5A DC	VF	1.0				V			
Maximum DC Reverse Current @TJ=25°C At Rate DC Blocking Voltage @TJ=125°C	IR	10.0 500					μΑ		
I ² T Rating for Fusing(t<8.3ms)	l ² t	239				A ² s			
Typical Junction Capacitance Per Element (Note 1)	CJ	70					pF		
Typical Thermal Resistance	Rejc	2.2					°C/W		
Operating Temperature Range	TJ	-55 to +150					°C		
Storage Temperature Range	Тѕтс	-55 to +150				°C			

- 1. Measured at 1.0MHz and applied reverse voltage of 4.0V DC. 2. Device mounted on 100mm*100mm*1.6mm Cu plate heatsink.

Company reserves the right to improve product design, functions and reliability without notice.

Glass Passivated Bridge Rectifiers



Rating and Characteristics Curves (GBU15005-G Thru. GBU1510-G)

Fig.1 - Derating Curve Output Rectified Current 40 SINGLE PHASE HALF WAVE 60Hz RESISTIVE OR INDUCTIVE LOADS Average Forward Output Current, (A) 30 20 10

0

Fig.2 - Max. Forward Surge Current

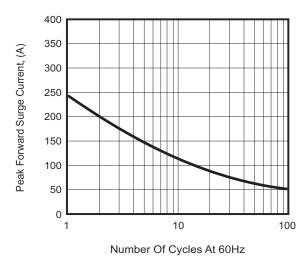


Fig.3 - Typical Forward Characteristics

Case Temperature, (°C)

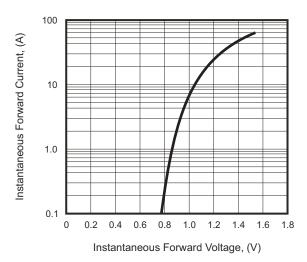
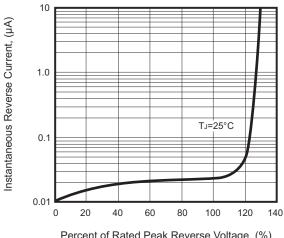


Fig.4 - Typical Reverse Characteristics




Percent of Rated Peak Reverse Voltage, (%)



Marking Code

Part Number	Marking code		
GBU15005-G	GBU15005		
GBU1501-G	GBU1501		
GBU1502-G	GBU1502		
GBU1504-G	GBU1504		
GBU1506-G	GBU1506		
GBU1508-G	GBU1508		
GBU1510-G	GBU1510		



XXXX / XXXXX = Product type marking code **□** = Compchip Logo

Standard Packaging

Case Type	TUBE PACK				
	TUBE (pcs)	Carton (pcs)			
GBU	20	1,000			