

Chipsmall Limited consists of a professional team with an average of over 10 year of expertise in the distribution of electronic components. Based in Hongkong, we have already established firm and mutual-benefit business relationships with customers from, Europe, America and south Asia, supplying obsolete and hard-to-find components to meet their specific needs.

With the principle of "Quality Parts, Customers Priority, Honest Operation, and Considerate Service", our business mainly focus on the distribution of electronic components. Line cards we deal with include Microchip, ALPS, ROHM, Xilinx, Pulse, ON, Everlight and Freescale. Main products comprise IC, Modules, Potentiometer, IC Socket, Relay, Connector. Our parts cover such applications as commercial, industrial, and automotives areas.

We are looking forward to setting up business relationship with you and hope to provide you with the best service and solution. Let us make a better world for our industry!



Contact us

Tel: +86-755-8981 8866 Fax: +86-755-8427 6832

Email & Skype: info@chipsmall.com Web: www.chipsmall.com

Address: A1208, Overseas Decoration Building, #122 Zhenhua RD., Futian, Shenzhen, China











GDZ3V9LP3 - GDZ8V2LP3

ULTRA-SMALL LEADLESS SURFACE MOUNT ZENER DIODE

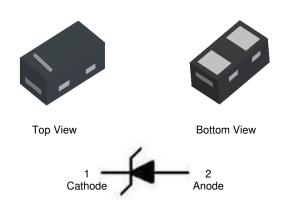
Features

- Ultra-Small Leadless Surface Mount Package (0.6 x 0.3mm)
- Ultra-Low Profile Package (0.3mm)
- Ideally Suited for Automated Assembly Processes
- Low Leakage Current, Suitable for Battery-Powered Applications
- Totally Lead-Free & Fully RoHS Compliant (Notes 1 & 2)
- Halogen and Antimony Free. "Green" Device (Note 3)
- Qualified to AEC-Q101 Standards for High Reliability

Mechanical Data

- Case: X3-DFN0603-2
- Case Material: Molded Plastic, "Green" Molding Compound.
 UL Flammability Classification Rating 94V-0
- Moisture Sensitivity: Level 1 per J-STD-020
- Terminal Connections: Cathode Bar
- Terminals: Finish Matte Tin over Copper Leadframe. Solderable per MIL-STD-202, Method 208 (23)
- Weight: 0.2 mg (Approximate)

X3-DFN0603-2



Ordering Information (Note 4)

Part Number	Case	Packaging	
i dit Nambei	Ouse	i dokagiiig	
(Type Number)-7*	X3-DFN0603-2	10,000/Tape & Reel	

^{*}Add "-7" to the appropriate type number in Electrical Characteristics Table. Example: 6.2V Zener = GDZ6V2LP3-7.

Notes:

- 1. No purposely added lead. Fully EU Directive 2002/95/EC (RoHS) & 2011/65/EU (RoHS 2) compliant.
- 2. See http://www.diodes.com/quality/lead_free.html for more information about Diodes Incorporated's definitions of Halogen- and Antimony-free, "Green" and Lead-free.
- 3. Halogen- and Antimony-free "Green" products are defined as those which contain <900ppm bromine, <900ppm chlorine (<1500ppm total Br + Cl) and <1000ppm antimony compounds.
- 4. For packaging details, go to our website at http://www.diodes.com/products/packages.html.

Marking Information

Pin 1

xx = Product Type Marking Code (See Electrical Characteristics Table) Line Denotes Cathode Side



Thermal Characteristics

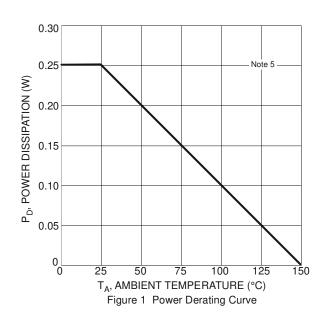
Characteristic	Symbol	Value	Unit
Power Dissipation (Note 5) T _A = +25°C	P _D	250	mW
Thermal Resistance, Junction to Ambient Air (Note 5) T _A = +25°C	R _{0JA}	500	°C/W
Operating and Storage Temperature Range	T _J , T _{STG}	-55 to +150	°C

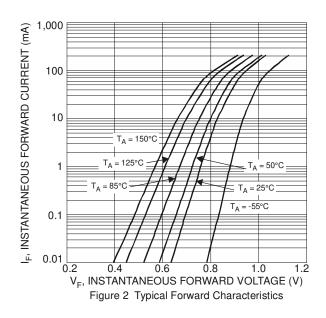
Electrical Characteristics (@T_A = +25°C, unless otherwise specified.)

Type Marking		Zener Voltage Range (Note 6)		Reverse Current (Note 6)				
Number	Code	Vz @ IzT		I _{ZT}	I _R @ V		@ V _R	
		Nom (V)	Min (V)	Max (V)	mA	Typical (µA)	Max (μA)	٧
GDZ3V9LP3	KJ	3.9	3.740	4.160	5	-	5	1.0
GDZ4V7LP3	KL	4.7	4.420	4.900	5	-	2.0	1.0
GDZ5V1LP3	KM	5.1	4.840	5.370	5	-	0.2	2.0
GDZ5V6LP3	KN	5.6	5.310	5.920	5	- 90	1.0 175	2.5 4.75
GDZ6V0LP3	KW	6.0	5.676	6.324	5	-	1.0	2.8
GDZ6V2LP3	KO	6.2	5.860	6.530	5	-	1.0	3.0
GDZ6V8LP3	KT	6.8	6.470	7.140	5	-	0.5	3.5
GDZ7V5LP3	KQ	7.5	7.060	7.840	5	-	0.5	4.0
GDZ8V2LP3	KX	8.2	7.760	8.640	5	-	0.5	5.0

Notes:

 $[\]hbox{6. Short duration pulse test used to minimize self-heating effect.}\\$





^{5.} Device mounted on FR-4 PCB with minimum recommended pad layout, as shown in Diodes Incorporated's Suggested Pad Layout document, which can be found on our website at http://www.diodes.com.



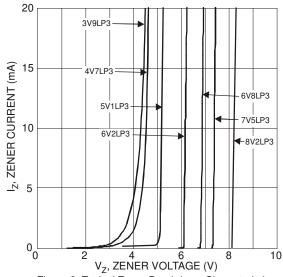
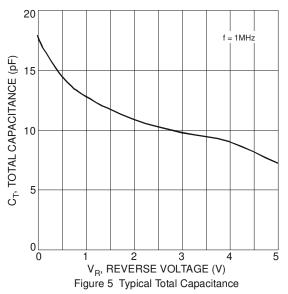


Figure 3 Typical Zener Breakdown Characteristics



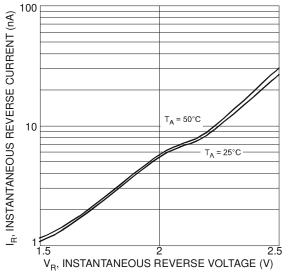
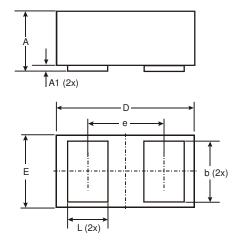


Figure 4 Typical Reverse Characteristics - GDZ5V1LP3

Package Outline Dimensions

Please see http://www.diodes.com/package-outlines.html for the latest version.

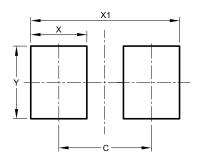


X3-DFN0603-2					
Dim	Min	Max	Тур		
Α	0.27	0.35	0.30		
A1	0.00	0.03	0.02		
b	0.19	0.29	0.24		
D	0.595	0.645	0.62		
Е	0.295	0.345	0.32		
е	-	-	0.355		
Ĺ	0.14	0.24	0.19		
All Dimensions in mm					



Suggested Pad Layout

Please see http://www.diodes.com/package-outlines.html for the latest version.



Dimensions	Value	
Difficusions	(in mm)	
С	0.380	
Х	0.230	
X1	0.610	
Υ	0.300	

IMPORTANT NOTICE

DIODES INCORPORATED MAKES NO WARRANTY OF ANY KIND, EXPRESS OR IMPLIED, WITH REGARDS TO THIS DOCUMENT, INCLUDING, BUT NOT LIMITED TO, THE IMPLIED WARRANTIES OF MERCHANTABILITY AND FITNESS FOR A PARTICULAR PURPOSE (AND THEIR EQUIVALENTS UNDER THE LAWS OF ANY JURISDICTION).

Diodes Incorporated and its subsidiaries reserve the right to make modifications, enhancements, improvements, corrections or other changes without further notice to this document and any product described herein. Diodes Incorporated does not assume any liability arising out of the application or use of this document or any product described herein; neither does Diodes Incorporated convey any license under its patent or trademark rights, nor the rights of others. Any Customer or user of this document or products described herein in such applications shall assume all risks of such use and will agree to hold Diodes Incorporated and all the companies whose products are represented on Diodes Incorporated website, harmless against all damages.

Diodes Incorporated does not warrant or accept any liability whatsoever in respect of any products purchased through unauthorized sales channel. Should Customers purchase or use Diodes Incorporated products for any unintended or unauthorized application, Customers shall indemnify and hold Diodes Incorporated and its representatives harmless against all claims, damages, expenses, and attorney fees arising out of, directly or indirectly, any claim of personal injury or death associated with such unintended or unauthorized application.

Products described herein may be covered by one or more United States, international or foreign patents pending. Product names and markings noted herein may also be covered by one or more United States, international or foreign trademarks.

This document is written in English but may be translated into multiple languages for reference. Only the English version of this document is the final and determinative format released by Diodes Incorporated.

LIFE SUPPORT

Diodes Incorporated products are specifically not authorized for use as critical components in life support devices or systems without the express written approval of the Chief Executive Officer of Diodes Incorporated. As used herein:

- A. Life support devices or systems are devices or systems which:
 - 1. are intended to implant into the body, or
 - 2. support or sustain life and whose failure to perform when properly used in accordance with instructions for use provided in the labeling can be reasonably expected to result in significant injury to the user.
- B. A critical component is any component in a life support device or system whose failure to perform can be reasonably expected to cause the failure of the life support device or to affect its safety or effectiveness.

Customers represent that they have all necessary expertise in the safety and regulatory ramifications of their life support devices or systems, and acknowledge and agree that they are solely responsible for all legal, regulatory and safety-related requirements concerning their products and any use of Diodes Incorporated products in such safety-critical, life support devices or systems, notwithstanding any devices- or systems-related information or support that may be provided by Diodes Incorporated. Further, Customers must fully indemnify Diodes Incorporated and its representatives against any damages arising out of the use of Diodes Incorporated products in such safety-critical, life support devices or systems.

Copyright © 2016, Diodes Incorporated

www.diodes.com