imall

Chipsmall Limited consists of a professional team with an average of over 10 year of expertise in the distribution of electronic components. Based in Hongkong, we have already established firm and mutual-benefit business relationships with customers from, Europe, America and south Asia, supplying obsolete and hard-to-find components to meet their specific needs.

With the principle of "Quality Parts, Customers Priority, Honest Operation, and Considerate Service", our business mainly focus on the distribution of electronic components. Line cards we deal with include Microchip, ALPS, ROHM, Xilinx, Pulse, ON, Everlight and Freescale. Main products comprise IC, Modules, Potentiometer, IC Socket, Relay, Connector. Our parts cover such applications as commercial, industrial, and automotives areas.

We are looking forward to setting up business relationship with you and hope to provide you with the best service and solution. Let us make a better world for our industry!



Contact us

Tel: +86-755-8981 8866 Fax: +86-755-8427 6832 Email & Skype: info@chipsmall.com Web: www.chipsmall.com Address: A1208, Overseas Decoration Building, #122 Zhenhua RD., Futian, Shenzhen, China



GP1S50/GP1S51V GP1S52V/GP1S54

Features

- 1. High sensing accuracy (Slilt width: 0.5mm)
- Both-sides mounting type : GP1S50 (Case height : 10mm)
 Either-side mounting type : GP1S51V (Case height : 10mm)
 PWB direct mounting type : GP1S52V (Case height : 10mm)
 PWB direct mounting type : GP1S54 (Case height : 8mm)

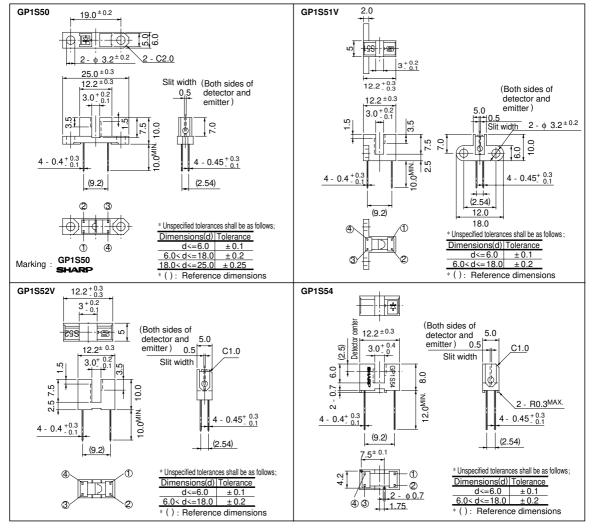
Outline Dimensions

General Purpose Photointerrupter

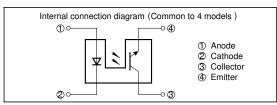
Applications

- 1. OA equipment, such as FDDs, printers, facsimiles
- 2. VCRs

(Unit : mm)



" In the absence of confirmation by device specification sheets, SHARP takes no responsibility for any defects that occur in equipment using any of SHARP's devices, shown in catalogs, data books, etc. Contact SHARP in order to obtain the latest version of the device specification sheets before using any SHARP's device."



■ Absolute Maximum Ratings

 $(Ta = 25^{\circ}C)$

	Parameter	Symbol	Rating	Unit
	Forward current	IF	50	mA
Input	*1Peak forward current	I _{FM}	1	А
	Reverse voltage	VR	V _R 6	
	Power dissipation	Р	75	mW
	Collector-emitter voltage	VCEO	35	V
0	Emitter-collector voltage	VECO	6	V
Output	Collector current	I _C	20	mA
	Collector power dissipation	Pc	75	mW
Operating temperature		T _{opr}	- 25 to + 85	°C
Storage temperature		T _{stg}	- 40 to + 100	°C
*2 Soldering temperature		T _{sol}	260	°C

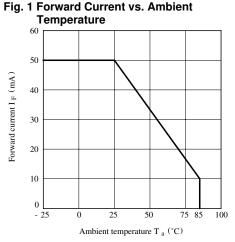
*1 Pulse width<=100µ s, Duty ratio= 0.01

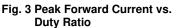
*2 For 5 seconds

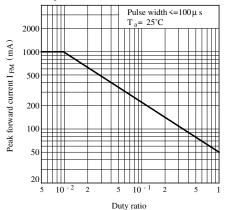
■ Electro-optical Characteristics

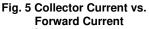
 $(Ta = 25^{\circ}C)$

Parameter			Symbol	Conditions	MIN.	TYP.	MAX.	Unit
Input	Forward voltage	GP1S50/ GP1S51V/ GP1S52V	VF	$I_F = 20 mA$	-	1.25	1.4	V
		GP1S54			-	1.2	1.4	
	Peak forward voltage		V_{FM}	$I_{FM} = 0.5A$	-	3	4	V
	Reverse current		IR	$V_R = 3V$	-	-	10	μA
Output	Collector dark current		ICEO	$V_{CE} = 20V$	-	1	100	nA
Transfer charac- teristics	Collector Current		Ic	$I_F = 20 \text{mA}, V_{CE} = 5 \text{V}$	0.5	-	5	mA
	Collector-emitter saturation voltage		V _{CE(sat)}	$I_F = 40 \text{mA}, I_C = 0.5 \text{mA}$	-	-	0.4	V
	Response time	Rise time	t R	$V_{CE} = 2V, I_{CE} = 2mA$	-	3	15	μs
		Fall time	t _F	$R_{L} = 100 \Omega$	-	4	20	μs









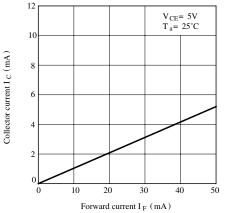


Fig. 2 Collector Power Dissipation vs. Ambient Temperature

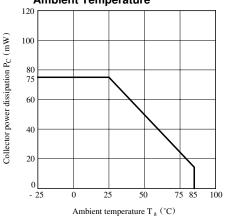


Fig. 4 Forward Current vs. Forward Voltage

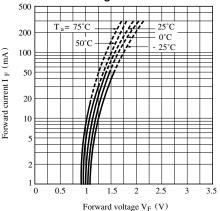
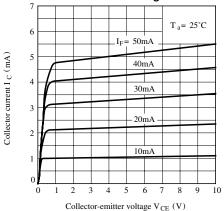


Fig. 6 Collector Current vs. Collector-emitter Voltage



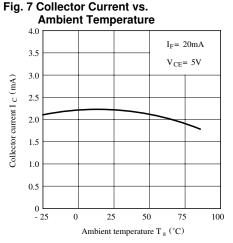


Fig. 9 Response Time vs. Load Resistance

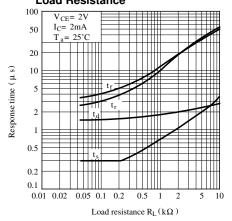


Fig.10 Frequency Response

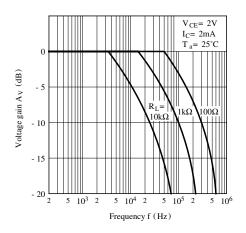
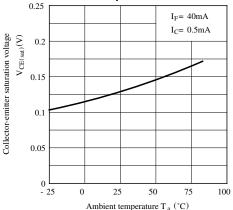
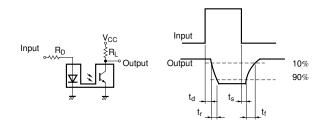


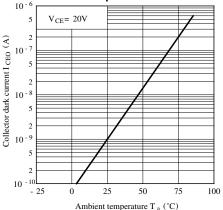
Fig. 8 Collector-emitter Saturation Voltage vs. Ambient Temperature

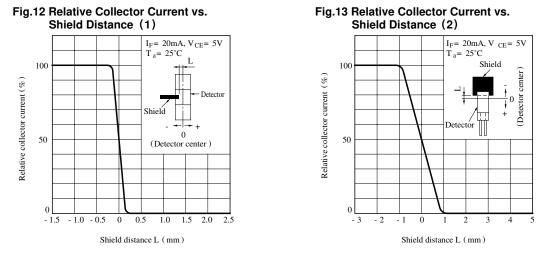












Precautions for Use

- (1) In case of cleaning, use only the following type of cleaning solvent.
 - Ethyl alcohol, methyl alcohol, Isopropyl alcohol
- (2) Please refer to the chapter "Precautions for Use".

NOTICE

- •The circuit application examples in this publication are provided to explain representative applications of SHARP devices and are not intended to guarantee any circuit design or license any intellectual property rights. SHARP takes no responsibility for any problems related to any intellectual property right of a third party resulting from the use of SHARP's devices.
- •Contact SHARP in order to obtain the latest device specification sheets before using any SHARP device. SHARP reserves the right to make changes in the specifications, characteristics, data, materials, structure, and other contents described herein at any time without notice in order to improve design or reliability. Manufacturing locations are also subject to change without notice.
- •Observe the following points when using any devices in this publication. SHARP takes no responsibility for damage caused by improper use of the devices which does not meet the conditions and absolute maximum ratings to be used specified in the relevant specification sheet nor meet the following conditions:
 - (i) The devices in this publication are designed for use in general electronic equipment designs such as:
 - Personal computers
 - Office automation equipment
 - Telecommunication equipment [terminal]
 - Test and measurement equipment
 - Industrial control
 - Audio visual equipment
 - Consumer electronics

(ii)Measures such as fail-safe function and redundant design should be taken to ensure reliability and safety when SHARP devices are used for or in connection with equipment that requires higher reliability such as:

- Transportation control and safety equipment (i.e., aircraft, trains, automobiles, etc.)
- Traffic signals
- Gas leakage sensor breakers
- Alarm equipment
- Various safety devices, etc.

(iii)SHARP devices shall not be used for or in connection with equipment that requires an extremely high level of reliability and safety such as:

- Space applications
- Telecommunication equipment [trunk lines]
- Nuclear power control equipment
- Medical and other life support equipment (e.g., scuba).
- •Contact a SHARP representative in advance when intending to use SHARP devices for any "specific" applications other than those recommended by SHARP or when it is unclear which category mentioned above controls the intended use.
- •If the SHARP devices listed in this publication fall within the scope of strategic products described in the Foreign Exchange and Foreign Trade Control Law of Japan, it is necessary to obtain approval to export such SHARP devices.
- •This publication is the proprietary product of SHARP and is copyrighted, with all rights reserved. Under the copyright laws, no part of this publication may be reproduced or transmitted in any form or by any means, electronic or mechanical, for any purpose, in whole or in part, without the express written permission of SHARP. Express written permission is also required before any use of this publication may be made by a third party.
- •Contact and consult with a SHARP representative if there are any questions about the contents of this publication.