

Chipsmall Limited consists of a professional team with an average of over 10 year of expertise in the distribution of electronic components. Based in Hongkong, we have already established firm and mutual-benefit business relationships with customers from, Europe, America and south Asia, supplying obsolete and hard-to-find components to meet their specific needs.

With the principle of "Quality Parts, Customers Priority, Honest Operation, and Considerate Service", our business mainly focus on the distribution of electronic components. Line cards we deal with include Microchip, ALPS, ROHM, Xilinx, Pulse, ON, Everlight and Freescale. Main products comprise IC, Modules, Potentiometer, IC Socket, Relay, Connector. Our parts cover such applications as commercial, industrial, and automotives areas.

We are looking forward to setting up business relationship with you and hope to provide you with the best service and solution. Let us make a better world for our industry!



## Contact us

Tel: +86-755-8981 8866 Fax: +86-755-8427 6832

Email & Skype: info@chipsmall.com Web: www.chipsmall.com

Address: A1208, Overseas Decoration Building, #122 Zhenhua RD., Futian, Shenzhen, China









### GTCX35-XXXM-R05 Series

Littelfuse Circuit Protection 5mm 3Pole GDTs (ceramic gas discharge tubes), are commonly used to help protect sensitive telecom equipment such as communication lines, signal lines and data transmission lines from damage caused by transient surge voltages that typically result from lightning strikes and equipment switching operations.

Littelfuse Circuit Protection GDTs offer a high level of surge protection, low capacitance and a broad array of breakover voltage levels, making them suitable for applications such as MDF (Main Distribution Frame) modules, high data-rate telecom applications (e.g. ADSL, VDSL), and surge protection on power lines. Littelfuse Circuit Protection GDTs can help equipment meet the most stringent regulatory standards.



#### **Benefits:**

- Compact, small form factor suitable for efficient assembly
- Helps provide overvoltage fault protection against high energy surges
- Suitable for high-frequency applications

#### **Features:**

- 3Pole, 5mm devices
- Broad voltage range from 75V-600V
- Various form factors: surface-mount, leaded, no leads
- Optional fail-short mechanism on some devices
- · Low capacitance and insertion loss
- Crowbar overvoltage protection
- UL 497B recognized
- · RoHS compliant
- Devices tested per ITU K.12 recommendations
- Non-radioactive materials

#### **Applications:**

- Telecommunications
- MDF modules, xDSL equipment, RF system protection, antenna, base station
- · Industrial and consumer electronics, such as
  - Surge protectors
  - Alarm system

# GTCX35-XXXM-R05 Series

### **Device Voltage Ratings and Part Marking**

Part Number	DC Sparkover		oulse kover	DC Holdover Voltage	On-State Voltage	
	@100V/s ±20% Tolerance (V)	@100 Vμs (V)	@1000 Vμs (V)	Per ITU K.12 (<150ms) (V)	Nominal (@ 1A) (V)	
GTCX35-750M-R05	75	450	550	<52	20	
GTCX35-900M-R05	90	450	550	<52	20	
GTCX35-141M-R05	140	500	600	<80	20	
GTCX35-151M-R05	150	500	600	<80	20	
GTCX35-201M-R05	200	600	700	<135	20	
GTCX35-231M-R05	230	600	700	<135	20	
GTCX35-251M-R05	250	600	700	<135	20	
GTCX35-261M-R05	260	700	800	<135	20	
GTCX35-301M-R05	300	800	900	<150	20	
GTCX35-351M-R05	350	900	1000	<150	20	
GTCX35-401M-R05	400	900	1000	<150	20	
GTCX35-421M-R05	420	900	1000	<150	20	
GTCX35-471M-R05	470	1050	1150	<150	20	
GTCX35-501M-R05	500	1100	1200	<150	20	
GTCX35-551M-R05	550	1300	1400	<150	20	
GTCX35-601M-R05	600	1300	1400	<150	20	

### Device Surge Rating, Capacitance, Insulation Resistance, UL

Part Number	Impulse Discharge Current	Impulse Life	AC Discharge Current (1sec duration; 10 hits)	Capacitance	Insulation Resistance	UL Rating
	8x20μs 10 hits	10x1000μs 300 hits	@50 Hz	@1Mhz	@100V*	UL497B #E179610
GTCx35-xxxM-R05	5kA	100A	5Arms	<1pF	10,000 (MΩ)	All Devices

<sup>\*</sup> Devices <=150V measured @ 50V Devices >= 500V measured @ 250V

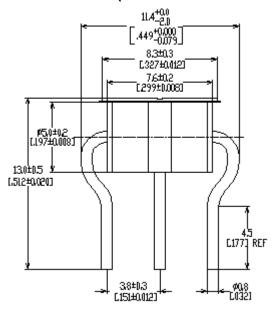


# GTCX35-XXXM-R05 Series

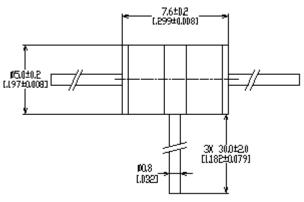
### **Product Dimensions**

### **DIMENSIONS = MILLIMETERS [INCHES]**

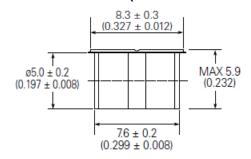
#### Axial Leaded (GTCA35-XXXM-R05-FT)



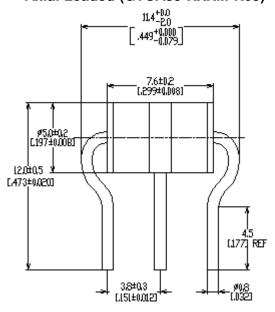
"T" Leaded (GTCT35-XXXM-R05)



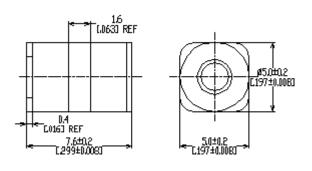
No Leads with -FT (GTCN35-XXXM-R05-FT)



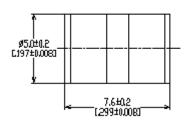
### Axial Leaded (GTCA35-XXXM-R05)



#### Surface-mount (GTCS35-XXXM-R05)



#### No Leads (GTCN35XXM-R05)

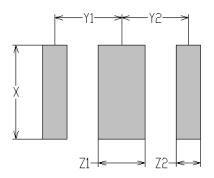




## GTCX35-XXXM-R05 Series

#### Pad Layout - Surface-mount Devices

	Χ	Y1	Y2	Z1	Z2
	NOM	NOM	NOM	NOM	NOM
mm:	6.0	3.6	3.6	2.5	1.3
in*:	(0.236)	(0.142)	(0.142)	(0.098)	(0.051)



### **General Characteristics**

No Radioactive Material

Storage Temperature:  $-40^{\circ}$ C to  $+90^{\circ}$ C Operating Temperature:  $-40^{\circ}$ C to  $+90^{\circ}$ C

Body: Nickel Plated

Leads: Surface-mount, "T" and Axial Devices: Tin Plated

Devices with no leads: Nickel Plated

Soldering Notes: Devices with no leads: non-solderable; suitable for insertion into a magazine clip

#### **Materials Information**

RoHS Compliant

**ELV Compliant** 

Directive 2002/95/EC Compliant

Directive 2000/53/EC Compliant

### **Packaging Information**

### Part Description Tray / Reel Standard Package

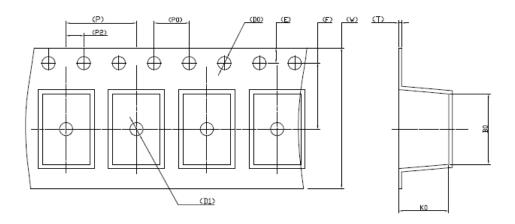
 No Leaded:
 GTCN35-XXXM-R05
 100 pcs (Tray)
 2,500 pcs

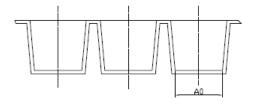
 With Leads:
 GTCA35-XXXM-R05/GTCT35-XXXM-R05
 100 pcs (Tray)
 1,000 pcs (Tray)
 1,000 pcs (Reel)
 8,000 pcs



# GTCX35-XXXM-R05 Series

### Tape and Reel Specification





W	16.00±0.30	Ρ	8.00±0.10	ΑO	5.40±0.10	B0	8.00±0.10
		РО	4.00±0.10				
Ε	1.75±0.10	P2	2.00±0.10				
F	7.50±0.10	DO	ø1.50±8.10	ΚO	5.70±0.10		
Т	0.50±0.05	D1	ø1.50 MIN	K1		COLOR : B	

### **Part Numbering System**

### **Example Part Number: GTCX35-351M-R05-FT**

GT = Gas Tube

C = Ceramic

X = Lead Configuration: N = No leads; A = Axial Leads; S = Surface-mount; T = T Configuration Leads

3 = 3 Electrode device

5 = 5mm Diameter

351 = DC Spark Over Voltage of 350V (at 100V/s)
M = Tolerance of 20% on DC Spark Over Voltage

R = Product Family Designator

05 = Surge rating: 8x20μs 5kA 10 times

FT = With Fail-Short mechanism

-2 Tape and Reel



## GTCX35-XXXM-R05 Series

### **Part Marking Reference**

### Example Part Marking: X 35 R05 GN

Manufacturer's Mark

35 = Voltage Designator (35 = 350V)

R05 = Product Family Designator + Surge Current 5kA (8x20µs 10 hits)

GN = Year and Week of Manufacture

Littlefuse products are not designed for, and shall not be used for, any purpose (including, without limitation, automotive, military, aerospace, medical, life-saving, life-sustaining or nuclear facility applications, devices intended for surgical implant into the body, or any other application in which the failure or lack of desired operation of the product may result in personal injury, death, or property damage) other than those expressly set forth in applicable Littelfuse product documentation. Warranties granted by Littelfuse shall be deemed void for products used for any purpose not expressly set forth in applicable Littelfuse documentation. Littelfuse shall not be liable for any claims or damages arising out of products used in applications not expressly intended by Littelfuse as set forth in applicable Littelfuse documentation. The sale and use of Littelfuse products is subject to Littelfuse Terms and Conditions of Sale, unless otherwise agreed by Littelfuse.