# imall

Chipsmall Limited consists of a professional team with an average of over 10 year of expertise in the distribution of electronic components. Based in Hongkong, we have already established firm and mutual-benefit business relationships with customers from, Europe, America and south Asia, supplying obsolete and hard-to-find components to meet their specific needs.

With the principle of "Quality Parts, Customers Priority, Honest Operation, and Considerate Service", our business mainly focus on the distribution of electronic components. Line cards we deal with include Microchip, ALPS, ROHM, Xilinx, Pulse, ON, Everlight and Freescale. Main products comprise IC, Modules, Potentiometer, IC Socket, Relay, Connector. Our parts cover such applications as commercial, industrial, and automotives areas.

We are looking forward to setting up business relationship with you and hope to provide you with the best service and solution. Let us make a better world for our industry!



## Contact us

Tel: +86-755-8981 8866 Fax: +86-755-8427 6832 Email & Skype: info@chipsmall.com Web: www.chipsmall.com Address: A1208, Overseas Decoration Building, #122 Zhenhua RD., Futian, Shenzhen, China



## **Tyco Electronics**

308 Constitution Drive Menlo Park, CA 94025-1164 Phone: 800-227-4856 www.circuitprotection.com

## **Gas Discharge Tube Three Electrode 7.5mm Diameter**

**Overvoltage Protection Device** 

**PRODUCT: GTCx37** 

DOCUMENT: SCD 25821 **REV LETTER: D** REV DATE: MAY 25, 2007 PAGE NO.: 1 OF 6

**Raychem Circuit Protection Products** 

## **Specification Status: Released**

### **GENERAL DESCRIPTION**

#### **BENEFITS**

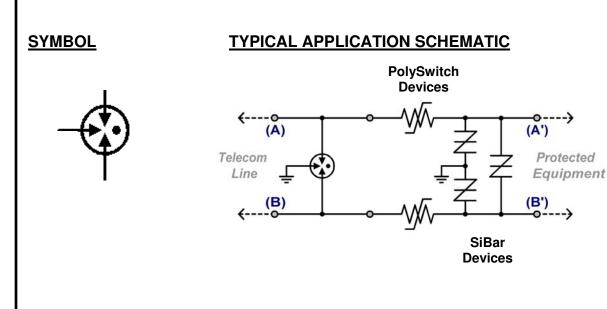
- · Helps provide overvoltage fault protection against high energy surges
- Suitable for sensitive equipment due to excellent impulse sparkover response
- Suitable for high-frequency applications
- Highly reliable performance

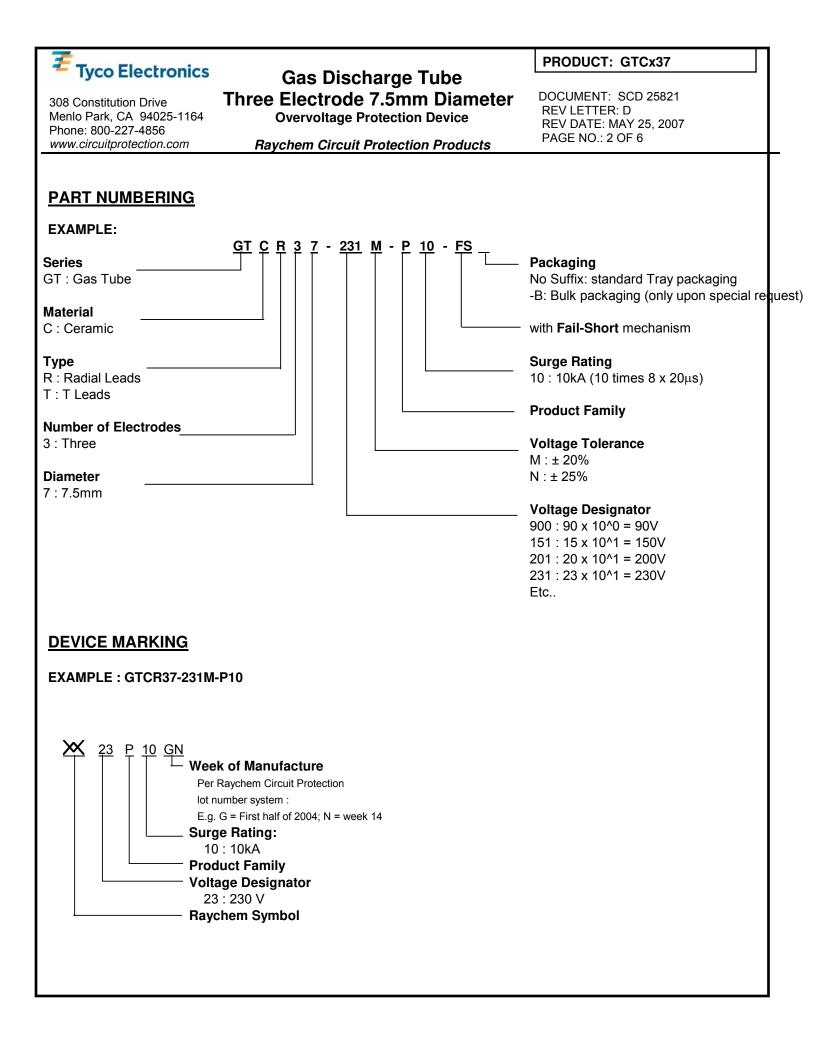
## FEATURES

- Crowbar device with low arc-voltage
- Low capacitance and insertion loss
- High accuracy spark-over voltages for high precision designs
- Tested per ITU K.12 recommendations
- Optional Fail-Short mechanism
- Various lead configurations
- Non-radioactive materials

### **APPLICATIONS**

- Telecommunications:
  - MDF modules, xDSL equipment, RF system protection
- · Industrial Electronics and Consumer Electronics, such as - Power Supplies, Surge Protectors, Alarm systems







## Gas Discharge Tube Three Electrode 7.5mm Diameter

**Overvoltage Protection Device** 

PRODUCT: GTCx37

DOCUMENT: SCD 25821 REV LETTER: D REV DATE: MAY 25, 2007 PAGE NO.: 3 OF 6

**Raychem Circuit Protection Products** 

### **GENERAL CHARACTERISTICS**

Storage temperature: Devices without Fail-Short mechanism: Devices with Fail-Short mechanism:	-40°C +90°C -20°C +65°C
Operating temperature: Devices without Fail-Short mechanism: Devices with Fail-Short mechanism:	-40°C +90°C -20°C +65°C

Body: Nickel Plated

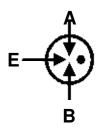
Lead Material : Tin Plated

UL 497B Pending

## **DEVICE RATINGS AND CHARACTERISTICS**

	DC Sparkover Voltage (A-E) (B-E)	Impulse S Volt (A-E)		Insulation Resistance	Capacitance	DC Holdover Voltage	Impulse Life (A+B-E)	Ċurrer	Discharge It 8/20µs -B-E)	50	rge Current, )Hz ·B-E)
Part Number	@ 100V/s	@ 100V/µs	@ 1kV/µs	@ 100V <sub>DC</sub>	@ 1MHz	Per ITU K.12	10/1000µs, 400A	Single Hit	Repeat 10 times (5 times each polarity)	Single Hit, 9 Cycles	Repeat 10 times (1s interval)
GTCR37-900M-P10 GTCR37-900M-P10-FS GTCT37-900M-P10	90V ± 20%	≤ 700V	≤ 850V	≥ 10,000MΩ <sup>1</sup>	≤ 3.0pF	≤ 52V	300 times	20kA	10kA	130A	10A
GTCR37-151M-P10 GTCR37-151M-P10-FS GTCT37-151M-P10	150V ± 20%	≤ 700V	≤ 850V	≥ 10,000MΩ <sup>1</sup>	≤ 3.0pF	≤ 52V	300 times	20kA	10kA	130A	10A
GTCR37-201N-P1 GTCR37-201N-P10-FS GTCT37-201N-P10	200V ± 25%	≤ 500V	≤ 650V	≥ 10,000MΩ	≤ 3.0pF	≤ 135V	300 times	20kA	10kA	130A	10A
GTCR37-231M-P10 GTCR37-231M-P10-FS GTCT37-231M-P10	230V ± 20%	≤ 500V	≤ 650V	≥ 10,000MΩ	≤ 3.0pF	≤ 135V	300 times	20kA	10kA	130A	10A
GTCR37-251M-P10 GTCR37-251M-P10-FS GTCT37-251M-P10	250V ± 20%	≤ 500V	≤ 650V	≥ 10,000MΩ	≤ 3.0pF	≤ 135V	300 times	20kA	10kA	130A	10A
GTCR37-261M-P10 GTCR37-261M-P10-FS GTCT37-261M-P10	260V ± 20%	≤ 500V	≤ 650V	≥ 10,000MΩ	≤ 3.0pF	≤ 135V	300 times	20kA	10kA	130A	10A
GTCR37-301M-P10 GTCR37-301M-P10-FS GTCT37-301M-P10	300V ± 20%	≤ 600V	≤ 750V	≥ 10,000MΩ	≤ 3.0pF	≤ 135V	300 times	20kA	10kA	130A	10A
GTCR37-351M-P10 GTCR37-351M-P10-FS GTCT37-351M-P10	350V ± 20%	≤ 600V	≤ 750V	≥ 10,000MΩ	≤ 3.0pF	≤ 150V	300 times	20kA	10kA	130A	10A
GTCR37-401M-P10 GTCR37-401M-P10-FS GTCT37-401M-P10	400V ± 20%	≤ 700V	≤ 850V	≥ 10,000MΩ	≤ 3.0pF	≤ 150V	300 times	20kA	10kA	130A	10A
GTCR37-551M-P10 GTCR37-551M-P10-FS GTCT37-551M-P10	550V ± 20%	≤ 850V	≤ 1,000V	≥ 10,000MΩ	≤ 3.0pF	≤ 150V	300 times	20kA	10kA	130A	10A

Note 1. Insulation Resistance measured at 50  $V_{\text{DC}}$ .





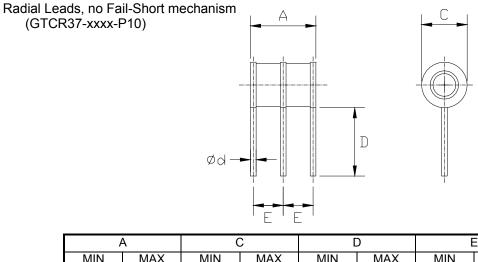
#### Gas Discharge Tube Three Electrode 7.5mm Diameter Overvoltage Protection Device

PRODUCT: GTCx37 DOCUMENT: SCD 25821

REV LETTER: D REV DATE: MAY 25, 2007 PAGE NO.: 4 OF 6

Raychem Circuit Protection Products

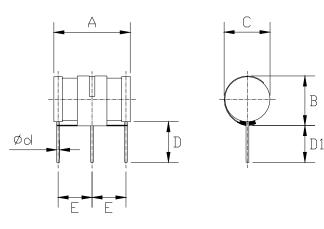
#### **DIMENSIONS**



	A	4	C	)	C	)	E	=	Ød
	MIN	MAX	MIN	MAX	MIN	MAX	MIN	MAX	NOM
mm:		12.0	7.3	7.7	6.5	7.5	4.1	4.7	1.0
in*:		0.47	0.29	0.30	0.26	0.30	0.16	0.19	0.04

\* Rounded off approximation

## Radial Leads, with Fail-Short mechanism (GTCR37-xxxx-P10-FS)



	ŀ	٩	E	3	(	)	[	)	D	1	E		Ød
	MIN	MAX	MIN	MAX	MIN	MAX	MIN	MAX	MIN	MAX	MIN	MAX	NOM
า:		12.0		9.3		8.0	6.5	7.5	6.0		4.1	4.7	1.0
		0.47		0.37		0.32	0.26	0.30	0.24		0.16	0.19	0.04

\* Rounded off approximation

mm: in\*:



## Gas Discharge Tube Three Electrode 7.5mm Diameter

**Overvoltage Protection Device** 

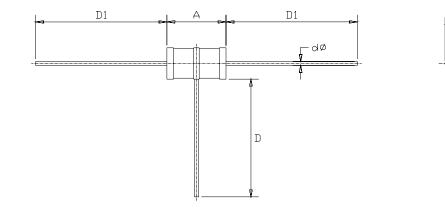
**PRODUCT: GTCx37** 

DOCUMENT: SCD 25821 REV LETTER: D REV DATE: MAY 25, 2007 PAGE NO.: 5 OF 6

С

Raychem Circuit Protection Products

T Leads, no Fail-Short mechanism (GTCT37)



	A		[	)	D	Ød			
1	MIN	MAX	MIN	MAX	MIN	MAX	NOM		
mm:		12.0	23.0	29.0	28.0	32.0	1.0		
in*:		0.47	0.91	1.14	1.10	1.26	0.04		
ap	approximation								

\* Rounded off

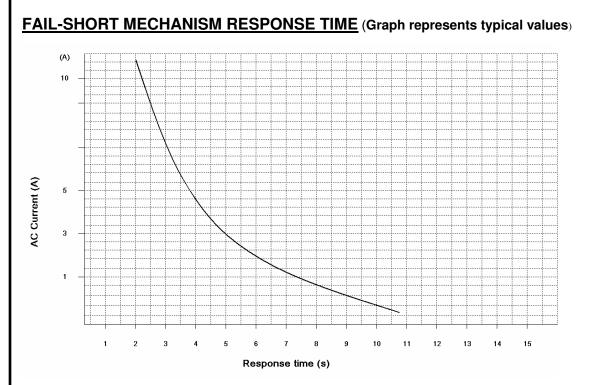


#### Gas Discharge Tube Three Electrode 7.5mm Diameter Overvoltage Protection Device

DOCUMENT: SCD 25821 REV LETTER: D REV DATE: MAY 25, 2007 PAGE NO.: 6 OF 6

**PRODUCT: GTCx37** 

**Raychem Circuit Protection Products** 



Note: Both electrodes simultaneously powered, each with the AC current value in the graph

#### PACKAGING

Packaging	Bulk* ( vacuum bags)	Tray	Standard Box
Quantity	200	100	1,000**
		ckaging is in trays. jing is only available u 0 travs	pon request.

Information furnished is believed to be accurate and reliable. However, users should independently evaluate the suitability of each product for their applications. Tyco Electronics Corporation assumes no responsibility for the use of its product or for any infringement of patents or other rights of third parties resulting from the use of its product. No license is granted by implication or otherwise under any patent or proprietary right of Tyco Electronics except the right to use such product for the purpose for which it is sold. Tyco Electronics reserves the right to change or update, without notice, any information contained in this publication; to change, without notice, the design, construction, processing, or specification of any product; and to discontinue or limit production or distribution of any product. This publication supersedes and replaces all information previously supplied. Without expressed or written consent by an officer of Tyco Electronics, Tyco Electronics does not authorize the use of any of its products as components in nuclear facility applications, aerospace, or in critical life support devices or systems. Tyco Electronics' only obligations are those in the Tyco Electronics Standard Terms and Conditions of Sale and in no case will Tyco Electronics be liable for any incidental, indirect, or consequential damages arising from the sale, resale, use, or misuse of its products.

© 2005, 2007 Tyco Electronics Corporation. All rights reserved.