

Chipsmall Limited consists of a professional team with an average of over 10 year of expertise in the distribution of electronic components. Based in Hongkong, we have already established firm and mutual-benefit business relationships with customers from, Europe, America and south Asia, supplying obsolete and hard-to-find components to meet their specific needs.

With the principle of "Quality Parts, Customers Priority, Honest Operation, and Considerate Service", our business mainly focus on the distribution of electronic components. Line cards we deal with include Microchip, ALPS, ROHM, Xilinx, Pulse, ON, Everlight and Freescale. Main products comprise IC, Modules, Potentiometer, IC Socket, Relay, Connector. Our parts cover such applications as commercial, industrial, and automotives areas.

We are looking forward to setting up business relationship with you and hope to provide you with the best service and solution. Let us make a better world for our industry!



Contact us

Tel: +86-755-8981 8866 Fax: +86-755-8427 6832

Email & Skype: info@chipsmall.com Web: www.chipsmall.com

Address: A1208, Overseas Decoration Building, #122 Zhenhua RD., Futian, Shenzhen, China









Gas Discharge Tubes GTCX28-XXXM-R10 Series

Littelfuse Circuit Protection 8mm 2Pole GDTs (ceramic gas discharge tubes), are commonly used to help protect sensitive telecom equipment such as communication lines, signal lines and data transmission lines from damage caused by transient surge voltages that typically result from lightning strikes and equipment switching operations.

Littelfuse Circuit Protection GDTs offer a high level of surge protection, low capacitance and a broad array of breakover voltage levels, making them suitable for applications such as MDF (Main Distribution Frame) modules, high data-rate telecom applications (e.g. ADSL, VDSL), and surge protection on power lines. Littelfuse Circuit Protection GDTs, can help equipment meet the most stringent regulatory standards.



Benefits:

- Helps provide overvoltage fault protection against high energy surges
- Suitable for high-frequency applications

Features:

- 2Pole, 8mm devices
- Broad voltage range from 75V-600V
- Various form factors: surface mount, axial leads, no leads
- · Low capacitance and insertion loss
- UL 497B recognized
- · RoHS compliant
- Devices tested per ITU K.12 recommendations
- Non-radioactive materials

Applications:

- Telecommunications
- MDF modules, xDSL equipment, RF system protection, antenna, base station
- · Industrial and consumer electronics, such as
 - Surge protectors
 - Alarm system



GTCX28-XXXM-R10 Series

Device Voltage Ratings and Part Marking

| Part Number | DC Sparkover | Impulse Sparkover | | DC Holdover Voltage | On-State Voltage |
|-----------------|----------------------------------|----------------------|----------------|---------------------------------|--------------------------|
| | @100V/s ±20% Tolerance (V) | @100 V/μs (V) | @1000 V/μs (V) | Per ITU K.12 (<150ms) (V) | Nominal (@ 1A) (V) |
| GTCX28-750M-R10 | 75 | 450 | 550 | <52 | 20 |
| GTCX28-900M-R10 | 90 | 450 | 550 | <52 | 20 |
| GTCX28-141M-R10 | 140 | 500 | 600 | <80 | 20 |
| GTCX28-151M-R10 | 150 | 500 | 600 | <80 | 20 |
| GTCX28-201M-R10 | 200 | 600 | 700 | <135 | 20 |
| GTCX28-231M-R10 | 230 | 600 | 700 | <135 | 20 |
| GTCX28-251M-R10 | 250 | 600 | 700 | <135 | 20 |
| GTCX28-261M-R10 | 260 | 700 | 800 | <135 | 20 |
| GTCX28-301M-R10 | 300 | 800 | 900 | <150 | 20 |
| GTCX28-351M-R10 | 350 | 900 | 1000 | <150 | 20 |
| GTCX28-401M-R10 | 400 | 900 | 1000 | <150 | 20 |
| GTCX28-421M-R10 | 420 | 900 | 1000 | <150 | 20 |
| GTCX28-471M-R10 | 470 | 1050 | 1150 | <150 | 20 |
| GTCX28-501M-R10 | 500 | 1100 | 1200 | <150 | 20 |
| GTCX28-551M-R10 | 550 | 1300 | 1400 | <150 | 20 |
| GTCX28-601M-R10 | 600 | 1300 | 1400 | <150 | 20 |

Device Surge Rating, Capacitance, Insulation Resistance, UL

| Part Number | Impulse Discharge Current | Impulse Life | AC Discharge Current (1sec duration; 10 hits) | Capacitance | Insulation Resistance | UL Rating |
|-----------------|---------------------------------|-----------------------|---|-------------|--------------------------|--------------------|
| | 8x20μs 10 hits | 10x1000μs 300 hits | @50 Hz | @1Mhz* | @100V** | UL497B #E179610 |
| GTCX28-XXXM-R10 | 10kA | 100A | 10Arms | <1pF | 10,000 (MΩ) | All Devices |

^{* &}lt;1.2pF for 75V and 90V devices

^{**} Devices <=90V measured @ 50V: Devices >=500V measured @ 250V

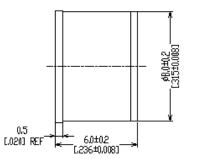


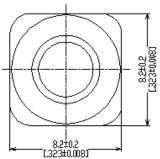
GTCX28-XXXM-R10 Series

Product Dimensions

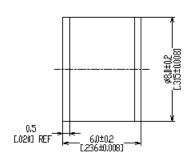
DIMENSIONS = MILLIMETERS [INCHES]

Surface-mount (GTCS28-XXXM-R10)

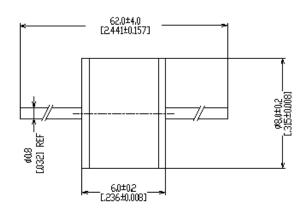




No Leads (GTCN28-XXXM-R10)

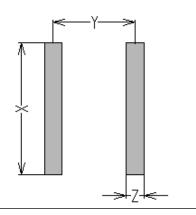


Axial Leads (GTCA28-XXXM-R10)



Pad Layout - Surface-mount Devices (GTCS28-XXXM-R10)

| _ | Χ | Υ | Z |
|------|---------|---------|---------|
| _ | NOM | NOM | NOM |
| mm: | 9.0 | 5.6 | 1.2 |
| in*: | (0.354) | (0.220) | (0.047) |





GTCX28-XXXM-R10 Series

General Characteristics

No Radioactive Material

Storage Temperature: -40° C to $+90^{\circ}$ C Operating Temperature: -40° C to $+90^{\circ}$ C

Body: Nickel Plated

Leads: Surface-mount, Axial Devices: Tin Plated

Devices with No Leads: Nickel Plated

Soldering Note: Devices with no leads are non-solderable; meant for insertion into magazine clips

Packaging Information

| Part Descri | ption | Tray / Reel | Standard Package |
|---------------|----------------------------|-------------|------------------|
| No Leads: | GTCN28-XXXM-R10 | 100pcs | 2,000pcs |
| Axial Leads: | GTCA28-XXXM-R10 | 100pcs | 1,000pcs |
| Surface-mount | :: GTCS28-XXXM-R10 | 100pcs | 2,000pcs |
| Tape & Reel S | MD part: GTCS28-XXXM-R10-2 | 500pcs | 4,000pcs |

Part Numbering System

Example Part Number: GTCX28-351M-R10

GT = Gas Tube

C = Ceramic

X = Lead Configuration: **N**= No leads; **A**= Axial Leads; **S**= Surface-mount

2 = 2 Electrode device

8 = 8mm Diameter

351 = DC Spark Over Voltage of 350V (at 100V/s)

M = Tolerance of 20% on DC Spark Over Voltage

R = Product Family Designator

10 = Surge rating: 8x20µs 10kA 10 times



GTCX28-XXXM-R10 Series

Part Marking Reference

Example Part Marking: X 35 R10 GN

X = Manufacture Mark

35 = Voltage Designator (35 = 350V)

R10 = Product Family Designator + Surge Current 10kA (8x20µs 10 hits)

GN = Year and Week of Manufacture

Littlefuse products are not designed for, and shall not be used for, any purpose (including, without limitation, automotive, military, aerospace, medical, life-sustaining or nuclear facility applications, devices intended for surgical implant into the body, or any other application in which the failure or lack of desired operation of the product may result in personal injury, death, or property damage) other than those expressly set forth in applicable Littlefuse product documentation. Warranties granted by Littlefuse shall be deemed void for products used for any purpose not expressly set forth in applicable Littlefuse documentation. Littlefuse shall not be liable for any claims or damages arising out of products used in applications not expressly intended by Littlefuse as set forth in applicable Littlefuse documentation. The sale and use of Littlefuse products is subject to Littlefuse Terms and Conditions of Sale, unless otherwise agreed by Littlefuse.