

Chipsmall Limited consists of a professional team with an average of over 10 year of expertise in the distribution of electronic components. Based in Hongkong, we have already established firm and mutual-benefit business relationships with customers from, Europe, America and south Asia, supplying obsolete and hard-to-find components to meet their specific needs.

With the principle of "Quality Parts, Customers Priority, Honest Operation, and Considerate Service", our business mainly focus on the distribution of electronic components. Line cards we deal with include Microchip, ALPS, ROHM, Xilinx, Pulse, ON, Everlight and Freescale. Main products comprise IC, Modules, Potentiometer, IC Socket, Relay, Connector. Our parts cover such applications as commercial, industrial, and automotives areas.

We are looking forward to setting up business relationship with you and hope to provide you with the best service and solution. Let us make a better world for our industry!



Contact us

Tel: +86-755-8981 8866 Fax: +86-755-8427 6832

Email & Skype: info@chipsmall.com Web: www.chipsmall.com

Address: A1208, Overseas Decoration Building, #122 Zhenhua RD., Futian, Shenzhen, China









For Fast Ethernet to Gigabit Ethernet Interchangeable Designs

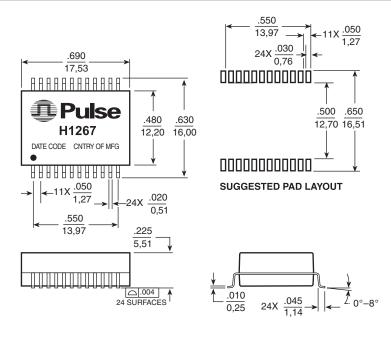


- Meets IEEE802.3 and ANSI X3.263 standards, including 350 μH OCL with 8 mA DC bias
- Pin-compatible to Pulse Gigabit Ethernet part numbers H5004 and H5007

Electrical Specifications @ $25^{\circ}C$ — Operating Temperature $0^{\circ}C$ to $+70^{\circ}C$													
Part Number	Turns Ratio (±5%)		Insertion Loss (dB MAX)			eturn Loss (dB MIN)		Crosstalk (dB MIN)			Differential to Common Mode Rejection (db MIN)		
	Receive	Transmit	100 kHz-100 MHz	30 MHz	60 MHz	80 Mhz	30 MHz	60 MHz	80 Mhz	30 MHz	60 MHz	100 MHz	
H1267	1CT:1CT	1CT:1CT	-1.0	-16	-12	-12	-40	-40	-35	-42	-37	-33	1500

Mechanical

H1267



Unless otherwise specified all tolerances are $\pm \frac{.010}{0.25}$.

When ordering Tape & Reel packaging add the suffix "T" to the part number, such as "H1267T."

 Weight
 .2.7 grams

 Tape & Reel
 .300/reel

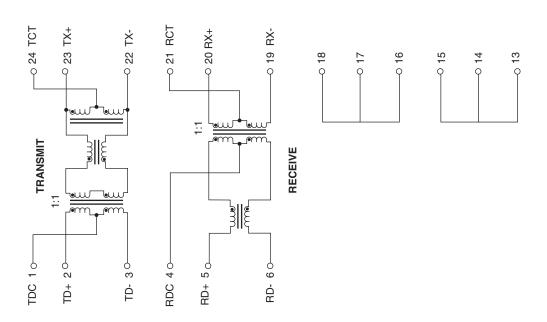
 Tube
 .25/tube





Schematic

H1267



Application Notes

The Fast Ethernet to Gigabit Ethernet interchangeable design is a design concept that allows design engineers to design a network applications board that can support both Fast Ethernet (10/100Base-T) and Gigabit Ethernet (1000Base-T) applications by simply replacing several components without having to re-design the whole board.

Two components that play a part in this design are the Ethernet silicon and the transformer. Both the silicon and the transformer for both 10/100 and gigabit must have footprint compatibility. This footprint compatibility will mean a single board layout for the interface between the Ethernet silicon and the transformer of either 10/100 or gigabit applications.

Presently, if a network design engineer wants to design a 10/100 card, he would have to choose a 10/100 transformer. If the engineer wants to design a gigabit card, he would have to choose a gigabit transformer. This leads to two different designs (board layout) for two different applications.

The objective of interchangeable design is to allow the engineer to utilize the same design (and board layout) for 10/100 and for a gigabit design (and vice versa) with minimal change as possible to the design.

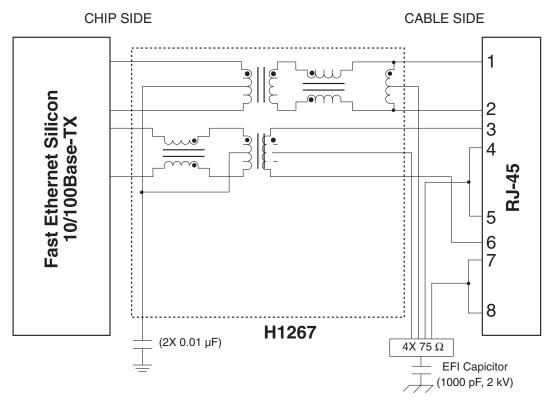


For Fast Ethernet to Gigabit Ethernet Interchangeable Designs

Application Circuit

H1267

Fast Ethernet Circuit



The above circuit is a simple interface for a Fast Ethernet tranformer connecting to both the Fast Ethernet silicon and the RJ-45 connector. In order to design a gigabit application, simply replace the Fast Ethernet Silicon, the Fast Ethernet transformer and the rest of the passive components with a gigabit ethernet silicon, a gigabit transformer and the rest of the passive components.

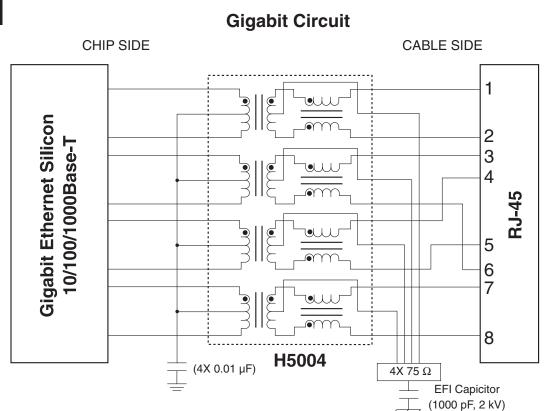
It is highly recommended that the cable side Center Taps of each transformer be terminated to 75 Ω resistors and that the four center taps be terminated to an EFI capacitor prior to ground termination.



For Fast Ethernet to Gigabit Ethernet Interchangeable Designs

Application Circuit

H5004



The above circuit is a simple interface for a gigabit transformer connectiong to both the Gigabit Ethernet silicon and the RJ-45 connector.

It is highly recommended that the cable side $\$ Center Taps of each transformer be terminated to 75 Ω resistors and that the four center taps be terminated to an EFI capacitor prior to ground termination.

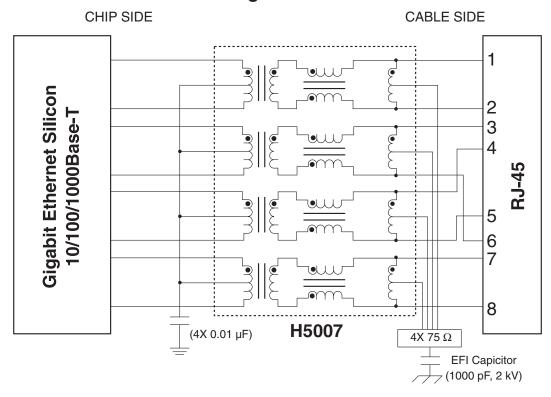


For Fast Ethernet to Gigabit Ethernet Interchangeable Designs

Application Circuit

H5007

Gigabit Circuit



The above circuit is a simple interface for a gigabit transformer connectiong to both the Gigabit Ethernet silicon and the RJ-45 connector.

It is highly recommended that the cable side Center Taps of each transformer be terminated to 75 Ω resistors and that the four center taps be terminated to an EFI capacitor prior to ground termination.

For More Information:

Pulse Worldwide Headquarters 12220 World Trade Drive San Diego, CA 92128 U.S.A.

www.pulseeng.com TEL: 858 674 8100 FAX: 858 674 8262

Pulse Northern Europe 3 Huxley Road Surrey Research Park Guildford, Surrey GU2 5RE United Kingdom TEL: 44 1483 401700

FAX: 44 1483 401701

Pulse Southern Europe Zone Industrielle F-39270 Orgelet

France TEL: 33 3 84 35 04 04 FAX: 33 3 84 25 46 41 **Pulse China Headquarters** No. 1

Industrial District Changan, Dongguan TEL: 86 769 5538070

Shanghai China FAX: 86 21 32181396 FAX: 86 769 5538870

Pulse North China Room 1002 No. 819 Nanjing West Rd TEL: 86 21 32181071

Pulse South Asia 150 Kampong Ampat #07-01/02 KA Centre

Singapore 368324

Pulse North Asia 3F-4, No. 81, Sec. 1 Hsin Tai Wu Road Hsi-Chih Taipei Hsien Taiwan

TEL: 886 2 26980228 TEL: 65 6287 8998 FAX: 65 6280 0080 FAX: 886 2 26980948

Performance warranty of products offered on this data sheet is limited to the parameters specified. Data is subject to change without notice. Other brand and product names mentioned herein may be trademarks or registered trademarks of their respective owners. © Copyright, 2005. Pulse Engineering, Inc. All rights reserved.