

Chipsmall Limited consists of a professional team with an average of over 10 year of expertise in the distribution of electronic components. Based in Hongkong, we have already established firm and mutual-benefit business relationships with customers from, Europe, America and south Asia, supplying obsolete and hard-to-find components to meet their specific needs.

With the principle of "Quality Parts, Customers Priority, Honest Operation, and Considerate Service", our business mainly focus on the distribution of electronic components. Line cards we deal with include Microchip, ALPS, ROHM, Xilinx, Pulse, ON, Everlight and Freescale. Main products comprise IC, Modules, Potentiometer, IC Socket, Relay, Connector. Our parts cover such applications as commercial, industrial, and automotives areas.

We are looking forward to setting up business relationship with you and hope to provide you with the best service and solution. Let us make a better world for our industry!



### Contact us

Tel: +86-755-8981 8866 Fax: +86-755-8427 6832

Email & Skype: info@chipsmall.com Web: www.chipsmall.com

Address: A1208, Overseas Decoration Building, #122 Zhenhua RD., Futian, Shenzhen, China








# 2mm Pitch Connector for Discrete Wire Connection(Product approved by UL CSA Standard)

#### **DF3** Series



#### **■**Features

#### **Correspond to Board Design in Wide Variation**

- ●ID Socket
- (1) Low profile design with the mounting height of 6.8mm
- (2) Achieves the multi-harness by the full automatic ID machine in combination with the DF11 series ID type.
  - (DF11 series represents the 2mm pitch single-row product. Please refer to page B220 to B233.)
- Crimp Socket
- (1) Low profile design with mounting height 7.5mm.
- (2) Provide the contact crimping area with the sufficient space, and secures the stable crimping operation.
- Receptacle
- (1) The board can be connected horizontally or vertically in combination with the straight header with the right angle header.
- (2) For horizontal connection, the board to board size is the low profile of 6.6mm.
- (3) Compatibility with the in-line plug allows the receptacle to set the board side to the receptacle and the cable side to the plug in the board to cable connection.
- ●Pin Header
- (1) The board pre-fixed kink is treated with the post pin.
- (2) The style employs a scoop-proof and sturborn box type.
- (3) The type corresponding to SMT is avilable, using the heat-proof resin.

  This SMT header is equipped with the metal tab to prevent peeling in the solder joint area.
- ●In-line Plug
- (1) The crimping in-line plug consits of two types, one type, which has pursued after space merits, and the other employs the panel lock type, which can be fixed to the panel.
- (2) The in-line adapter is available to insert and in-line the ID socket from both sides.

#### **■**Applications

Business equipment such as copy machine and printer

### **■**Product Specifications

						AWG#22 to 24 :3A		Operating Temperature Range	-30°C to +85°C Note 2.	
		Current rating	Crimping	rimping Wire size		AWG#26	:2A	Operating Humidity Range	40% to 80%	
Rating		Note 1				AWG#28	:1A	Storage Tomperature Dange	10°C to . 60°C Note 2	
			IDC	Wire size		AWG 26, 28:1A		Storage Temperature Range		
		Voltage rating AC100V	Crimping	Press-fit: 250V AC	IDC	IDC Press-connect: 10		Storagg Humidity Range	40% to 70% Note 3.	

UL-CSA Safety Standard and Approved specification										
Rating	Rated Current	Wire size	AWG 24 to 28: 1A							
	Rated Voltage	30V AC								

■UL CSA Safety Standard File No.

UL :E52653 CSA :LR95109

- ■UL CSA Acquisition Objective Item
- ①DF3-\*S-2C
- ②DF3/3A-\*P-2DSA/DS
- ③DF3/DF3AA-\*EP-2C
- (4)DF3-\*S-2R26/28
- ⑤DF3-\*P-2H

Item	Specification	Condition					
1. Insulation Resistance	1000M ohms min.	500V DC					
2. Withstanding voltage	No flashover or insulation breakdown.	650V AC/1 minute					
3. Contact Resistance	30m ohms max	100mA					
4. Single Insertor/Extraction Force	MIN0.3N (30gf), MAX4.4N(450gf)	Measure by the square steel pin with 0.5±0.002mm					
5. Vibration	No electrical discontinuity of 1 $\mu$ s or more	Frequency: 10 to 55 Hz, single amplitude of 0.75 mm, 2 hours in each of the 3 directions.					
6. Humidity (Steady state)	Contact resistance: 30m ohms max.Insulation resistance: 500M ohms min.	96 hours at temperature of 40°C and humidity of 90% to 95%					
7. Temperature Cycle	Contact resistance: 30m ohms max.:Insulation resistance: 1000M ohms min.	(-55°C: 30 minutes 5 to 35°C: 10 minutes 85°C: 30 minutes 5 to 35°C: 10minutes) 5 cycles					
8. Durability (Mating/un-mating)	Contact resistance: 30m ohms max.	Tin plating: 30 cycles Gold plating: 50 cycles					
Resistance to Soldering Heat	No deformation of components affecting performance	Flow: 260°C for 10 seconds Manual soldering: 300°C for 2 seconds					
9. nesistance to soldering heat	No deformation of components affecting performance.	Reflow: At the recommended temperature profile   Manual soldering: 300°C for 3 seconds					

Note 1: Current rating of header is 3A.

- Note 2: Includes temperature rise caused by current flow.
- Note 3: The term "storage" refers to products stored for long period of time prior to mounting and use. Operating Temperature Range and Humidity range covers non conducting condition of installed connectors in storage, shipment or during transportation.
- Note 4: Information contained in this catalog represents general requirements for this Series. Contact us for the drawings and specifications for a specific part number shown.

#### ■Material

Product	Part Materia		Finish	Remarks
Crimping Socket	Insulator	Polyamide	Black	UL94V-0
IDC Contact for Socket	Contact	Phosphor bronze	Tin plated or gold plated	
ID Socket	Insulator	Polyamide	Black	UL94V-0
ID Socket	Contact	Phosphor bronze	Tin plated or gold plated	
Receptacle	Insulator	Polyamide	Black	UL94V-0
песеріасіе	Contact	Phosphor bronze	Tin plated or gold plated	
Pin Header	Insulator	Polyamide	Black	UL94V-0
i iii iieadei	Contact	Brass	Tin plated or gold plated	
	Insulator	Polyamide	Beige	UL94V-0
SMT Pin Header	Contact	Brass	Tin plated or gold plated	
	Metal tab	Brass	Tin plated	
In-line Plug	Insulator	Polyamide	Black	UL94V-0
In-line IDC Contact	Contact	Phosphor bronze	Tin plated or gold plated	
In-line Adapter	Insulator	Polyamide	Black	UL94V-0
III-IIIIe Adaptei	Contact	Brass	Tin plated	

#### **■**Ordering Information

#### Connector

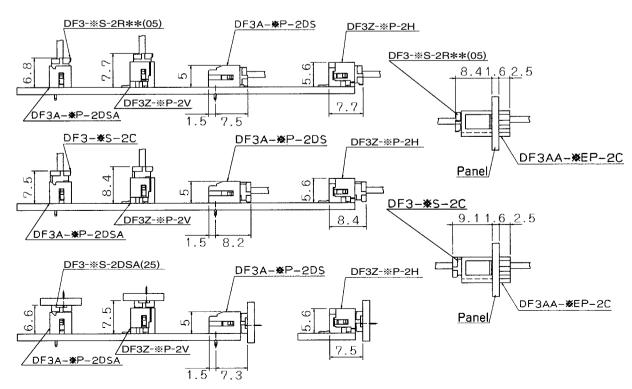
Series Name	: DF3, 3A, 3AA	5 Connection Form/Contact Style
Number of Contacts	: 2~15	C : Crimp socket
Connector Type		R26 : ID socket for AWG26
S	: Socket	R28 : ID socket for AWG28
Р	: Pin Header	DSA: Straight through hole
EP	: In-line Plug	DS: Right angle through hole
4 Contact Pitch	: 2mm	V : Straight SMT
		H : Right angle SMT
		A : Adapter

#### Contact


### DF3 - EP2428PCFA

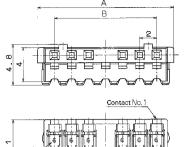
Contact Type	3 Contac	t Type/Packaging Type
Blank : For socket	SCF	: Socket contact, Reel
EP : For in-line plug	SC	: Socket contact, Bag
Applicable Wire Size	PCF	: Plug contact, Reel
22 : AWG#22	PC	: Plug contact, Bag
2428 : AWG#24 to#28	4 Plating	Type
	Blank	: Tin plated
	Α	: Gold plated (Plug contact)
	С	: Gold plated (Socket contact)

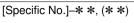
#### **■**Application pattern



#### **■ID Socket**



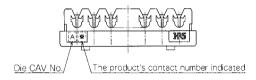




(01): Gold plated, 100 pieces per bag : Tin plated, 100 pieces per bag (05)

(25): Tin plated, Tube packaging





Note 1. Mark to determine the socket name Mark6: R26, Mark8: R28

●AWG#26 ●AWG#28 Unit: mm Unit: mm

Part Number	CL No.	Number of Contacts	Α	В	Tube packaging Quantity	RoHS
DF3- 2S-2R26(**)	543-0078-7-**	2	6	2	190 pieces	
DF3- 3S-2R26(**)	543-0079-0-**	3	8	4	142	
DF3- 4S-2R26(**)	543-0080-9-**	4	10	6	114	
DF3- 5S-2R26(**)	543-0081-1-**	5	12	8	94	
DF3- 6S-2R26(**)	543-0082-4-**	6	14	10	80	
DF3- 7S-2R26(**)	543-0083-7-**	7	16	12	70	
DF3- 8S-2R26(**)	543-0084-0-**	8	18	14	62	YES
DF3- 9S-2R26(**)	543-0085-2-**	9	20	16	56	ILS
DF3-10S-2R26(**)	543-0086-5-**	10	22	18	52	
DF3-11S-2R26(**)	543-0087-8-**	11	24	20	46	
DF3-12S-2R26(**)	543-0088-0-**	12	26	22	44	
DF3-13S-2R26(**)	543-0089-3-**	13	28	24	40	
DF3-14S-2R26(**)	543-0090-2-**	14	30	26	38	
DF3-15S-2R26(**)	543-0091-5-**	15	32	28	34	

					•	
Part Number	CL No.	Number of Contacts	Α	В	Tube packaging Quantity	RoHS
DF3- 2S-2R28(**)	543-0092-8-**	2	6	2	190 pieces	
DF3- 3S-2R28(**)	543-0093-0-**	3	8	4	142	
DF3- 4S-2R28(**)	543-0094-3-**	4	10	6	114	
DF3- 5S-2R28(**)	543-0095-6-**	5	12	8	94	
DF3- 6S-2R28(**)	543-0096-9-**	6	14	10	80	
DF3- 7S-2R28(**)	543-0097-1-**	7	16	12	70	
DF3- 8S-2R28(**)	543-0098-4-**	8	18	14	62	YES
DF3- 9S-2R28(**)	543-0099-7-**	9	20	16	56	TES
DF3-10S-2R28(**)	543-0100-4-**	10	22	18	52	
DF3-11S-2R28(**)	543-0101-7-**	11	24	20	46	
DF3-12S-2R28(**)	543-0102-0-**	12	26	22	44	
DF3-13S-2R28(**)	543-0103-2-**	13	28	24	40	
DF3-14S-2R28(**)	543-0104-5-**	14	30	26	38	
DF3-15S-2R28(**)	543-0105-8-**	15	32	28	34	

Note 2. The quantity for delivery of the specific No. (01) and (05) is determined per bag (100pcs.). If needed, please order the productsper bag.

Note 3.If the Full automatic IDC machine to hit the DF11 single core, the (25) tube packaging specification will be applied.

Note 4. Order the tube packaging product, multiplying the tube packaging quantity (pieces).


### **■**Applicable Cable

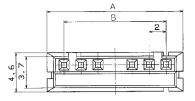
Part Number	Applicable Cable	Jacket Diameter
DF3-*S-2R26(**)	UL1061 AWG#26 (7/0.16)	<i>ϕ</i> 0.9 to 1mm
DF3-*S-2R28(**)	UL1061 AWG#28 (7/0.127)	<i>ϕ</i> 0.9 to 1mm

#### **■**Applicable ID Connection Tool

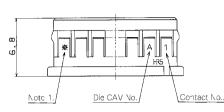
Туре	Part Number	Connection Type	Remarks
DF11 Single Contact Punching Full Automatic ID Machine	AM700/DF11	■ Effective Harness Form ①DF11-Both ended, single ended ②DF11-DF11, Separation ③DF11-DF3, Separation ■ Effective Harness Length 100 to 2,000mm ■ Conduction Inspection Mechanism Installed	Connector is the specification (25). Tube packaging applied
DF3 DF4 Desktop ID Machine	SA701/DF3	DF3 No restriction DF4 No restriction	Desktop machine for small lot

### **■**Crimping Socket





[Specific No.] -\* \*, (\* \*)
Blank: 100 pieces per pack





Unit: mm

Part Number	CL No.	Number of Contacts	Α	В	RoHS	Part Number	CL No.	Number of Contacts	Α	В	RoHS
DF3-2S-2C(**)	543-0003-8-**	2	6	2		DF3- 9S-2C(**)	543-0010-3-**	9	20	16	
DF3-3S-2C(**)	543-0004-0-**	3	8	4		DF3-10S-2C(**)	543-0011-6-**	10	22	18	
DF3-4S-2C(**)	543-0005-3-**	4	10	6		DF3-11S-2C(**)	543-0012-9-**	11	24	20	
DF3-5S-2C(**)	543-0006-6-**	5	12	8	YES	DF3-12S-2C(**)	543-0013-1-**	12	26	22	YES
DF3-6S-2C(**)	543-0007-9-**	6	14	10		DF3-13S-2C(**)	543-0014-4-**	13	28	24	
DF3-7S-2C(**)	543-0008-1-**	7	16	12		DF3-14S-2C(**)	543-0015-7-**	14	30	26	
DF3-8S-2C(**)	543-0009-4-**	8	18	14		DF3-15S-2C(**)	543-0016-0-**	15	32	28	

Note1: The product's contact number indicated.

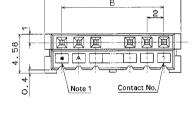
Note2: The quantity for delivery of the specification No. "None" is determined per bag (100 pcs.).

If needed, please order the products per bag.

Note3: A quantity of "500 pieces package" and "1000 pieces package" for delivery is dealt with pieces. Order example: 500, 1000, and 1500 pieces...

### **■**Receptacle





[Specific No.] -\* \*, (\* \*)

(25) :Tin plated, Tube packaging

(55) :Gold plated, Tube packaging

Note1: The product's contact number indicated




Unit: mm

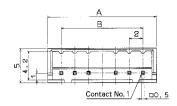
												U	THE THIRD
Part Number	CL No.	Number of Contacts	Α	В	Tube Package Quantity	RoHS	Part Number	CL No.	Number of Contacts	Α	В	Tube Package Quantity	RoHS
DF3-2S-2DSA(**)	543-0048-6-**	2	6	2	80 pieces		DF3- 9S-2DSA(**)	543-0055-1-**	9	20	16	24 pieces	
DF3-3S-2DSA(**)	543-0049-9-**	3	8	4	60		DF3-10S-2DSA(**)	543-0056-4-**	10	22	18	21	
DF3-4S-2DSA(**)	543-0050-8-**	4	10	6	48		DF3-11S-2DSA(**)	543-0057-7-**	11	24	20	20	
DF3-5S-2DSA(**)	543-0051-0-**	5	12	8	40	YES	DF3-12S-2DSA(**)	543-0058-0-**	12	26	22	18	YES
DF3-6S-2DSA(**)	543-0052-3-**	6	14	10	34		DF3-13S-2DSA(**)	543-0059-2-**	13	28	24	17	
DF3-7S-2DSA(**)	543-0053-6-**	7	16	12	30		DF3-14S-2DSA(**)	543-0060-1-**	14	30	26	16	
DF3-8S-2DSA(**)	543-0054-9-**	8	18	14	27		DF3-15S-2DSA(**)	543-0061-4-**	15	32	28	15	

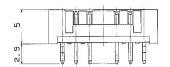
Note2: Please order the tube packaging at the multiplied tube packaging quantity (pieces).

### **■**Straight Pin Header



●Board Through-hole Diameter:  $\phi$ 0.8 $^{+0.1}_{0}$ 0.8 Kink Pre-fixed Effective Diameter:  $\phi$ 0.8 $^{+0.05}_{0}$ 0.0 Signature  $\phi$ 0.0 Signature







Unit: mm

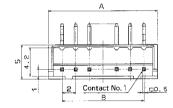
Tin Plat	ing	Gold Pla	ting	Number of Contacts	۸	_	RoHS
Part Number	CL No.	Part Number	CL No.	Number of Contacts	Α	В	ROHS
DF3A- 2P-2DSA	543-0165-0	DF3- 2P-2DSA(01)	543-0017-2-01	2	6	2	
DF3A- 3P-2DSA	543-0166-2	DF3- 3P-2DSA(01)	543-0018-5-01	3	8	4	
DF3A- 4P-2DSA	543-0167-5	DF3- 4P-2DSA(01)	543-0019-8-01	4	10	6	
DF3A- 5P-2DSA	543-0168-8	DF3- 5P-2DSA(01)	543-0020-7-01	5	12	8	
DF3A- 6P-2DSA	543-0169-0	DF3- 6P-2DSA(01)	543-0021-0-01	6	14	10	
DF3A- 7P-2DSA	543-0170-0	DF3- 7P-2DSA(01)	543-0022-2-01	7	16	12	
DF3A- 8P-2DSA	543-0171-2	DF3- 8P-2DSA(01)	543-0023-5-01	8	18	14	YES
DF3A- 9P-2DSA	543-0172-5	DF3- 9P-2DSA(01)	543-0024-8-01	9	20	16	I FES
DF3A-10P-2DSA	543-0173-8	DF3-10P-2DSA(01)	543-0025-0-01	10	22	18	
DF3A-11P-2DSA	543-0174-0	DF3-11P-2DSA(01)	543-0026-3-01	11	24	20	
DF3A-12P-2DSA	543-0175-3	DF3-12P-2DSA(01)	543-0027-6-01	12	26	22	
DF3A-13P-2DSA	543-0176-6	DF3-13P-2DSA(01)	543-0028-9-01	13	28	24	
DF3A-14P-2DSA	543-0177-9	DF3-14P-2DSA(01)	543-0029-1-01	14	30	26	
DF3A-15P-2DSA	543-0178-1	DF3-15P-2DSA(01)	543-0030-0-01	15	32	28	

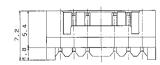
Note: The quantity for delivery is determined per bag (100 pcs.). If needed, please order the products per bag.

#### **■**Right Angle Pin Header



●Board Through-hole Diameter:  $\phi$ 0.8 $^{+0.1}_{0}$ ●Kink Pre-fixed Effective Diameter:  $\phi$ 0.8 $^{+0.05}_{0}$ 








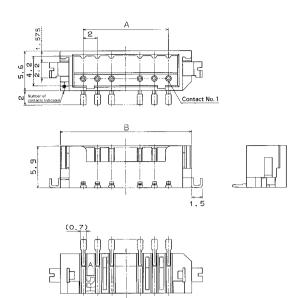
Unit: mm

Tin Plat	ing	Gold Pla	ting	Number of Contacts	Α	В	RoHS
Part Number	CL No.	Part Number	CL No.	Number of Contacts	А	В	ROH5
DF3A- 2P-2DS	543-0179-4	DF3- 2P-2DS(01)	543-0031-3-01	2	6	2	
DF3A- 3P-2DS	543-0180-3	DF3 -3P-2DS(01)	543-0032-6-01	3	8	4	
DF3A- 4P-2DS	543-0181-6	DF3- 4P-2DS(01)	543-0033-9-01	4	10	6	
DF3A- 5P-2DS	543-0182-9	DF3- 5P-2DS(01)	543-0034-1-01	5	12	8	
DF3A- 6P-2DS	543-0183-1	DF3- 6P-2DS(01)	543-0035-4-01	6	14	10	
DF3A- 7P-2DS	543-0184-4	DF3- 7P-2DS(01)	543-0036-7-01	7	16	12	
DF3A- 8P-2DS	543-0185-7	DF3- 8P-2DS(01)	543-0037-0-01	8	18	14	YES
DF3A- 9P-2DS	543-0186-0	DF3- 9P-2DS(01)	543-0038-2-01	9	20	16	150
DF3A-10P-2DS	543-0187-2	DF3-10P-2DS(01)	543-0039-5-01	10	22	18	
DF3A-11P-2DS	543-0188-5	DF3-11P-2DS(01)	543-0040-4-01	11	24	20	
DF3A-12P-2DS	543-0189-8	DF3-12P-2DS(01)	543-0041-7-01	12	26	22	
DF3A-13P-2DS	543-0190-7	DF3-13P-2DS(01)	543-0042-0-01	13	28	24	
DF3A-14P-2DS	543-0191-0	DF3-14P-2DS(01)	543-0043-2-01	14	30	26	
DF3A-15P-2DS	543-0192-2	DF3-15P-2DS(01)	543-0044-5-01	15	32	28	

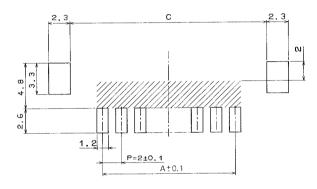
Note: The quantity for delivery is determined per bag(100 pcs.). If needed, please order the products per bag.

### **■**Straight Pin Header (SMT)





#### **●**PCB mounting pattern



Note: If a pattern is included in the shaded area and is not treated with resist, it could touch the connector contact.

[Specific No.] -\* \*, (\* \*)

(21) :Tin plated packaging

(51) :Gold plated packaging

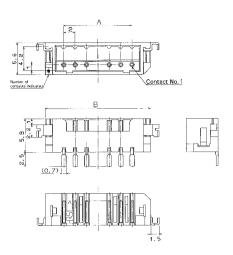
Unit: mm

Without	Boss	Number of	۸	В	С	RoHS
Part Number	CL No.	Contacts	Α	Ь		попо
DF3DZ- 2P-2V(**)	0543-1056-0-**	2	2	8.5	8.74	
DF3DZ- 3P-2V(**)	0543-1057-2-**	3	4	10.5	10.74	
DF3DZ- 4P-2V(**)	0543-1058-5-**	4	6	12.5	12.74	
DF3DZ- 5P-2V(**)	0543-1059-8-**	5	8	14.5	14.74	
DF3DZ- 6P-2V(**)	0543-1060-7-**	6	10	16.5	16.74	
DF3DZ- 7P-2V(**)	0543-1061-0-**	7	12	18.5	18.74	
DF3DZ- 8P-2V(**)	0543-1062-2-**	8	14	20.5	20.74	VE0
DF3DZ- 9P-2V(**)	0543-1063-5-**	9	16	22.5	22.74	YES
DF3DZ-10P-2V(**)	0543-1064-8-**	10	18	24.5	24.74	
DF3DZ-11P-2V(**)	0543-1065-0-**	11	20	26.5	26.74	
DF3DZ-12P-2V(**)	0543-1066-3-**	12	22	28.5	28.74	
DF3DZ-13P-2V(**)	F3DZ-13P-2V(**) 0543-1067-6-**		24	30.5	30.74	
DF3DZ-14P-2V(**)	0543-1068-9-**	14	26	32.5	32.74	
DF3DZ-15P-2V(**)	0543-1069-1-**	15	28	34.5	34.74	

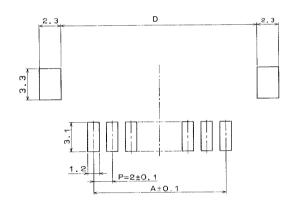
Note1: Please order the emboss packaging product by the reel number. (1 reel: 1000 pcs.) Note2: Embossed packaging products have the reel wrapped in polyethylene and include a desiccant. Note3: Small blisters of the molding compounds in small areas will not affect from, fit or function.

### ■Right Angle Pin Header (SMT)





#### **●**PCB mounting pattern



[Specific No.] -\* \*, (\* \*)

(21) :Tin plated embossed packaging (Note the number of contacts for marchandization.)

(51) :Gold plated embossded packaging

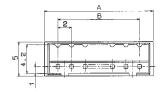
Unit: mm

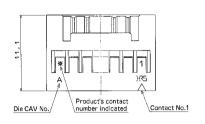
Without	Boss	Number of	Α	В	С	RoHS
Part Number	CL No.	Contacts	A			нопо
DF3DZ- 2P-2H(**)	0543-1070-0-**	2	2	8.5	8.74	
DF3DZ- 3P-2H(**)	0543-1071-3-**	3	4	10.5	10.74	
DF3DZ- 4P-2H(**)	0543-1072-6-**	4	6	12.5	12.74	
DF3DZ- 5P-2H(**)	0543-1073-9-**	5	8	14.5	14.74	
DF3DZ- 6P-2H(**)	0543-1074-1-**	6	10	16.5	16.74	
DF3DZ- 7P-2H(**)	0543-1075-4-**	7	12	18.5	18.74	
DF3DZ- 8P-2H(**)	0543-1076-7-**	8	14	20.5	20.74	YES
DF3DZ- 9P-2H(**)	0543-1077-0-**	9	16	22.5	22.74	169
DF3DZ-10P-2H(**)	0543-1078-2-**	10	18	24.5	24.74	
DF3DZ-11P-2H(**)	0543-1079-5-**	11	20	26.5	26.74	
DF3DZ-12P-2H(**)	0543-1080-4-**	12	22	28.5	28.74	
DF3DZ-13P-2H(**)	H(**) 0543-1081-7-**		24	30.5	30.74	
DF3DZ-14P-2H(**)	0543-1082-0-**	14	26	32.5	32.74	
DF3DZ-15P-2H(**)	0543-1083-2-**	15	28	34.5	34.74	

Note1: Please order the emboss packaging product by the reel number. (1 reel: 1000 pcs.) Note2: Embossed packaging products have the reel wrapped in polyethylene and include a desiccant. Note3: Small blisters of the molding compounds in small areas will not affect from, fit or function.

### ■In-line Plug








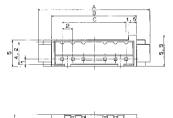


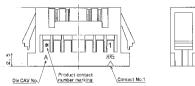
Part Number	CL No.	Number of Contacts	Α	В	RoHS	Part Number	CL No.	Number of Contacts	Α	В	RoHS
DF3- 2EP-2C	543-0064-2	2	6	2		DF3- 9EP-2C	543-0071-8	9	20	16	
DF3- 3EP-2C	543-0065-5	3	8	4		DF3-10EP-2C	543-0072-0	10	22	18	
DF3- 4EP-2C	543-0066-8	4	10	6		DF3-11EP-2C	543-0073-3	11	24	20	
DF3- 5EP-2C	543-0067-0	5	12	8	YES	DF3-12EP-2C	543-0074-6	12	26	22	YES
DF3- 6EP-2C	543-0068-3	6	14	10		DF3-13EP-2C	543-0075-9	13	28	24	
DF3- 7EP-2C	543-0069-6	7	16	12		DF3-14EP-2C	543-0076-1	14	30	26	
DF3- 8EP-2C	543-0070-5	8	18	14		DF3-15EP-2C	543-0077-4	15	32	28	

Note: The specific No."None" item is delivered per bag (100 pcs.). Please order products per bag unit.

#### ■In-line Plug with Panel Lock







Panel

◆ Panel Cutouts

Note1: Applicable panel thickness is 1.6 to 1.0mm. (However, a slight backlash is considered for the thickness other than 1.6 and 1.2mm.)

Note2: Use the non-radius surface at the hooking panel edge.

Note3: Contact No. indicates 1, 4, 8, 12, and 15.

Unit: mm

Critic triain								
Part Number	CL No.	Number of Contacts	Α	В	С	D	Е	RoHS
DF3AA- 2EP-2C	543-0151-5	2	11	6	2	9.4	6.3	
DF3AA- 3EP-2C	543-0152-8	3	13	8	4	11.4	8.3	
DF3AA- 4EP-2C	543-0153-0	4	15	10	6	13.4	10.3	
DF3AA- 5EP-2C	543-0154-3	5	17	12	8	15.4	12.3	
DF3AA- 6EP-2C	543-0155-6	6	19	14	10	17.4	14.3	
DF3AA- 7EP-2C	543-0156-9	7	21	16	12	19.4	16.3	
DF3AA- 8EP-2C	543-0157-1	8	23	18	14	21.4	18.3	YES
DF3AA- 9EP-2C	543-0158-4	9	25	20	16	23.4	20.3	150
DF3AA-10EP-2C	543-0159-7	10	27	22	18	25.4	22.3	
DF3AA-11EP-2C	543-0160-6	11	29	24	20	27.4	24.3	
DF3AA-12EP-2C	543-0161-9	12	31	26	22	29.4	26.3	
DF3AA-13EP-2C	543-0162-1	13	33	28	24	31.4	28.3	
DF3AA-14EP-2C	543-0163-4	14	35	30	26	33.4	30.3	
DF3AA-15EP-2C	543-0164-7	15	37	32	28	35.4	32.3	

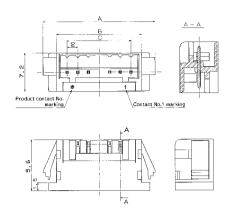
Note: Delivered per bag (100 pcs.). Please order products per bag unit.

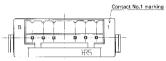
[Specific No.] -\* \*, (\* \*) Blank: 100 pcs. per bag

### ■In-line Adapter with Panel Lock



Adapter to in-line by pushing 2 pcs. of socket from both sides
No.1-No.1 connection circuit type

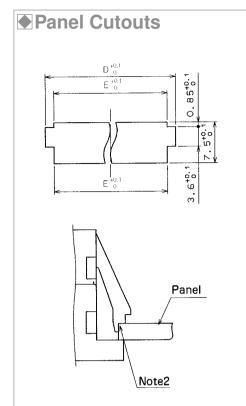




Unit: mm

	Part Number	CL No.	Number of Contacts	Α	В	С	D	Е	RoHS
	DF3- 2EP-2A	543-0267-0	2	11	6	2	9.4	6.3	
	DF3- 3EP-2A	543-0268-2	3	13	8	4	11.4	8.3	
	DF3- 4EP-2A	543-0269-5	4	15	10	6	13.4	10.3	
	DF3- 5EP-2A	543-0270-4	5	17	12	8	15.4	12.3	
	DF3- 6EP-2A	543-0271-7	6	19	14	10	17.4	14.3	
	DF3- 7EP-2A	543-0272-0	7	21	16	12	19.4	16.3	
	DF3- 8EP-2A	543-0273-2	8	23	18	14	21.4	18.3	VEC
	DF3- 9EP-2A	543-0274-5	9	25	20	16	23.4	20.3	YES
	DF3-10EP-2A	543-0275-8	10	27	22	18	25.4	22.3	
	DF3-11EP-2A	543-0276-0	11	29	24	20	27.4	24.3	
	DF3-12EP-2A	543-0277-3	12	31	26	22	29.4	26.3	
	DF3-13EP-2A	543-0278-6	13	33	28	24	31.4	28.3	
ĺ	DF3-14EP-2A	543-0279-9	14	35	30	26	33.4	30.3	
ĺ	DF3-15EP-2A	543-0280-8	15	37	32	28	35.4	32.3	

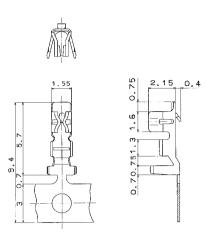
Note: Delivered per bag (100 pcs.). Please order products per bag unit.



Note1: Applicable panel thickness is 1.6 to 1.0mm.(However,backlash will occur except for 1.6, 1.2mm thickness.)

Note2: Please use the non-radius surface at the hooking panel edge.

#### **■**Crimping Contact for Socket



Part Number	CL No.	Туре	Quantity	Finish	RoHS
DF3-22SCF	543-0235-3	Reel contact	10000 pcs. per reel	Tip plated	
DF3-22SC	543-0236-6	Bulk contact	100 pcs. per pack	Tin plated	
DF3-22SCFC	543-0861-0	Reel contact	10000 pcs. per reel	Cold plated	
DF3-22SCC	543-0862-3	Bulk contact	100 pcs. per pack	Gold plated	YES
DF3-2428SCF	543-0001-2	Reel contact	10000 pcs. per reel	Tip plated	YES
DF3-2428SC	543-0002-5	Bulk contact	100 pcs. per pack	Tin plated	
DF3-2428SCFC	543-0046-0	Reel contact	10000 pcs. per reel	Cold plated	
DF3-2428SCC	543-0047-3	Bulk contact	100 pcs. per pack	Gold plated	

#### Applicable Wire (Tin Plating Annealed Copper Wire)

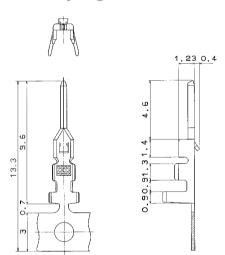
● Recommended Wire UL1061, UL1007 (Note 2.)

●Strip Length

1.8 to 2.3mm

Note1: If other wires are used instead of the applicable cable, please contact HRS company. Note2: DF3-22SCF is applicable to UL1061.

### **■**Crimping Contact for In-line Plug



Part Number	CL No.	Type	Quantity	Finish	RoHS
DF3-EP2428PCF	543-0062-7	Reel contact	10000 pcs. per reel		
DF3-EP2428PC	543-0063-0	Bulk contact	100 pcs. per pack	Tin plated	YES
DF3-EP2428PCFA	543-0149-3	Reel contact	10000 pcs. per reel	0 11 1 1	TES
DF3-EP2428PCA	543-0150-2	Bulk contact	100 pcs. per pack	Gold plated	

## Applicable Wire (Tin Plating Annealed Copper Wire)

Conductor Size (Wire Configuration)

AWG#24 (11pcs./0.16mm)

AWG#26 (7pcs./0.16mm)

AWG#28 (7pcs./0.127mm)

Jacket Diameter

#### ●Recommended Wire

UL1061, UL1007

●Strip Length

1.9 to 2.5mm

Note1: If other wires are used instead of the applicable cable, please contact HRS company.

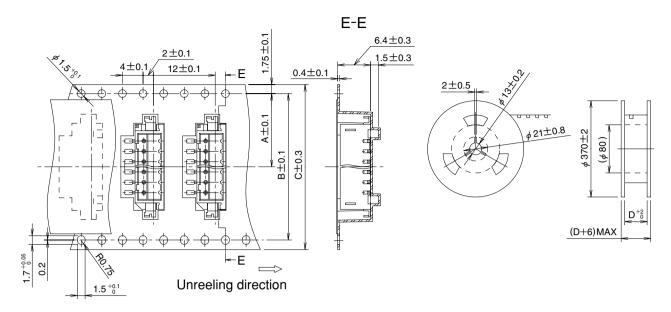
#### **◆**Applicable Crimping Tool

Type	Part Number	CL No.	Applicable Contact
	AP105-DF3-2428S	901-4503-3	DF3-2428SCF/SCFC
Applicator	AP105-DF3-22S	901-4549-4	DF3-22SCF
	AP105-DF3-EP2428P	901-4508-7	DF3-EP2428PCF/PCFA
Press Unit CM-105		901-0005-4	
	DF3-TA2428HC	550-0164-5	DF3-2428SC/SCC
Hand Crimping Tool	DF3EP-TA2428HC	550-0184-2	DF3-EP2428PC/PCA
	DF3-TA22HC	550-0257-4	DF3-22SC
Fortunation Total	DE O DO (A)	FF0 0470 0	DF3-***SCF
Extraction Tool	DF-C-PO (A)	550-0170-8	DF3-EP***PCF

Note: If any trouble has occurred due to tools other than designated tool, Hirose bears no respoisibility for any trouble.

#### **● Embossed Carrier Tape Dimensions**

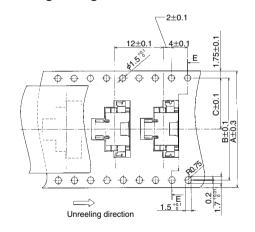
#### ●Straight Pin Header

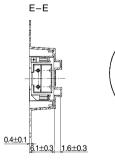


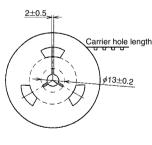
Unit: mm

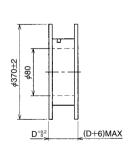
Product Type Size	Number of Contacts	Α	В	С	D
	2 to 4	24.0		11.5	24.4
DF3DZ-*P-2V	5 to 7	32.0	28.4	14.2	32.4
DF3DZ-*P-2V	8 to 10	44.0	40.4	20.2	44.4
	11 to 15	56.0	52.4	26.2	56.4

#### ●Right Angle Pin Header









Unit: mm

Product Type Size	Number of Contacts	Α	В	С	D
	2 to 4	24.0		11.5	24.4
DF3DZ-*P-2H	5 to 7	32.0	28.4	14.2	32.4
DF3DZ-4F-2H	8 to 10	44.0	40.4	20.2	44.4
	11 to 15	56.0	52.4	26.2	56.4

#### Precautions

