

Chipsmall Limited consists of a professional team with an average of over 10 year of expertise in the distribution of electronic components. Based in Hongkong, we have already established firm and mutual-benefit business relationships with customers from, Europe, America and south Asia, supplying obsolete and hard-to-find components to meet their specific needs.

With the principle of "Quality Parts, Customers Priority, Honest Operation, and Considerate Service", our business mainly focus on the distribution of electronic components. Line cards we deal with include Microchip, ALPS, ROHM, Xilinx, Pulse, ON, Everlight and Freescale. Main products comprise IC, Modules, Potentiometer, IC Socket, Relay, Connector. Our parts cover such applications as commercial, industrial, and automotives areas.

We are looking forward to setting up business relationship with you and hope to provide you with the best service and solution. Let us make a better world for our industry!



Contact us

Tel: +86-755-8981 8866 Fax: +86-755-8427 6832

Email & Skype: info@chipsmall.com Web: www.chipsmall.com

Address: A1208, Overseas Decoration Building, #122 Zhenhua RD., Futian, Shenzhen, China









HBD SERIES - DUAL OUTPUT, 60 WATT

DESCRIPTION

HBD dual output, DC/DC converters feature high efficiency, 1500 VDC isolation, and open-frame packaging. The HBD family allows board designers to deliver any combination of power from either output, up to each model's maximum rating. The HBD is available in 5V/3.3V or 3.3V/2.5V combinations in either a 24V or 48V input version. The HBD uses planar magnetics and has an MTBF of over a million hours.

TECHNICAL SPECIFICATIONS

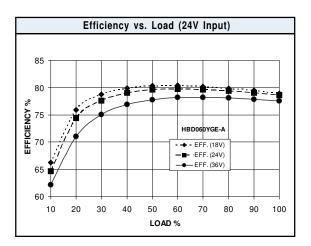
ĺ	nput
Voltage Range	
24 VDC Nominal	18.00 - 36.00 VDC
48 VDC Nominal	34.00 - 75.00 VDC
Reflected Ripple	80 mA
Input Reverse Voltage Protection	Shunt Diode

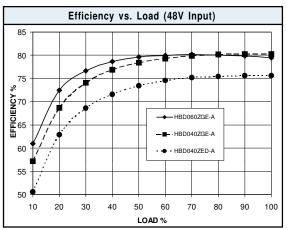
Output	
Setpoint Accuracy	±1%
Line Regulation V _{in} Min V _{in} Max., I _{out} Rated, Output 1	0.2% V _{out}
Line Regulation V _{in} Min V _{in} Max., I _{out} Rated, Output 2	1.0% V _{out}
Load Regulation I Min I Max., V Nom., Output 1	0.5% V _t
Load Regulation I Min I Max., V Nom., Output2	1.0% V _{out}
Minimum Output Current	10% I _{out} Rated
Dynamic Regulation, Loadstep	25% I
Pk Deviation	4% V _{out}
Settling Time	500 μs
Voltage Trim Range (5V/3.3V Units)	±10%
Power Limit Threshold Range, % of I Rated	110 - 140%
OVP Trip Range (Main Ouput)	115 - 140% V _{out} Nom.

General				
Turn-On Time Remote Shutdown	10 ms Positive Logic			
Switching Frequency	500 kHz			
Isolation Input - Output	1500 VDC			
Input - Case	1050 VDC			
Output - Case Temperature Coefficient	500 VDC 0.03%/°C			
Case Temperature Operating Range	-40 To +100°C			
Storage Range	-40 To +125°C			
Thermal Shutdown Range Humidity Max., Non-Condensing	105 To 115°C 95%			
Vibration, 3 Axes, 5 Min Each	5 g			
MTBF [†] (Bellcore TR-NWT-000332) Safety	1.3 x 10 ⁶ Hrs UL, CUL, VDE			
Weight (approx.)	2.4 oz			

FEATURES

- Independent Dual Outputs Independent Trim
- Flexible Load Sharing
- High Efficiency Topology
- Open-Frame Design
- Planar Magnetics
- Independent Trin For Each Output
- 1500V Isolation
- 100°C Baseplate Operation





Notes 1 For negative logic, add suffix "N" to model number. 1 MTBF predictions may vary slightly from model to model. Specifications typically at 25°C, normal line, and full load, unless otherwise stated. Soldering Conditions: I/O pins, 260°C, ten seconds; fully compatible with commercial wave-soldering equipment. Safety: Agency approvals may vary from model to model. Please consult factory for specific model information. Units are water-washable and fully compatible with commercial spray or immersion post wave-solder washing equipment.



HBD SERIES - DUAL OUTPUT, 60 WATT

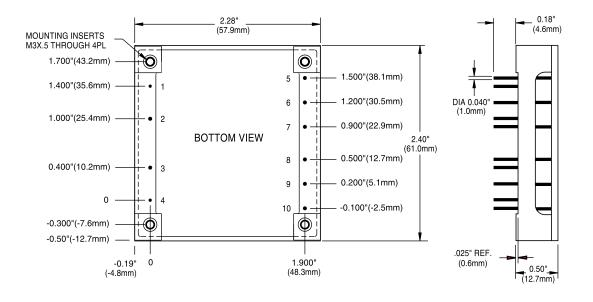
MODELS - (See the last page of this file for options.)

Vin (Volts)	Vin Range (Volts)	lin Max* (Amps)	Vout (Volts)	lout Rated (Amps)	Ripple & Noise Pk-Pk (mV)	Efficiency Typ. **	Model
24	18 - 36	2.89	3.3/2.5	12/15	75/75	75%	HBD040YED-A
24	18 - 36	4.54	5.0/3.3	12/15	100/75	78%	HBD060YGE-A
24	18 - 36	3.02	5.0/3.3	8/12	100/75	80%	HBD040YGE-A
48	34 - 75	1.51	5.0/3.3	8/12	100/75	80%	HBD040ZGE-A
48	34 - 75	1.62	3.3/2.5	12/15	75/75	75%	HBD040ZED-A
48	34 - 75	2.27	5.0/3.3	12/15	100/75	79%	HBD060ZGE-A

Denotes advanced product release. Consult factory for product availability.

Note: Current can be drawn from either output to its maximum value, or from both outputs to a combined total of 15A.

MECHANICAL DRAWING



Thermal Impedance				
Natural Convection 100 LFM 200 LFM 300 LFM 400 LFM	6.6 °C/W 5.7 °C/W 4.2 °C/W 3.1 °C/W 2.6 °C/W			
Note: Thermal impedance data is dependent on many environmental factors. The exact thermal performance should be validated for specific application.				

Pin	Function		
1	-V _{in}		
2	Case		
3	On/Off		
4	+V _{in}		
5	+V _{out 2}		
6	- Vout 2		
7	111111 2		
8	+V _{out 1}		
9	-V _{out 1}		
10	Trim 1		

Tolerances		
Inches: .XX ± 0.020 .XXX ± 0.010	(Millimeters) .X ± 0.5 .XX ± 0.25	
Pin: ± 0.002	± 0.05	
(Dimensions as listed unless otherwise specified.)		

^{*} Maximum input current at minimum input voltage, maximum rated output power.

^{**} At nominal Vin, rated output.



OPTIONS

When ordering equipment options, use the following suffix information. Select the option(s) that you prefer and add them to the model number. Example ordering options are located below the options table.

OPTION	SUFFIX	APPLICABLE SERIES	REMARKS
Negative Logic	N	HAS, HBD, HBS, HES, LES, QBS, QES, TES, TQD	TTL "Low" Turns Module ON TTL "High" Turns Module OFF
Lucent Compatible Trim	Т	HAS, HBD, HBS, HES, QBS, QES	
Terminal Strip	TS	XWS, XWD, XWT	
Trim	1	IAS, LES	
Enable	2	IAD, IAS, LES, SMS	
Trim and Enable	3	IAS, LES	
Current Share	4	SMS	
Headerless	Υ	Encapsulated EWS, IWS, OWS	
PIN LENGTH AND HEATSINK OPTIONS			Standard Pin Length is 0.180" (4.6mm)
0.110" (2.8mm) Pin Length	8	All Units (Except SMS)	
0.150" (3.8mm) Pin Length	9	All Units (Except SMS)	
0.24" (6.1mm) Horizontal Heatsink	1H	All Units (Except DIP, SIP, and SM Packages)	Includes Thermal Pad
0.24" (6.1mm) Vertical Heatsink	1V	All Units (Except DIP, SIP, and SM Packages)	Includes Thermal Pad
0.45" (11.4mm) Horizontal Heatsink	2H	All Units (Except DIP, SIP, and SM Packages)	Includes Thermal Pad
0.45" (11.4mm) Vertical Heatsink	2V	All Units (Except DIP, SIP, and SM Packages)	Includes Thermal Pad
0.95" (24.1mm) Horizontal Heatsink	3H	All Units (Except DIP, SIP, and SM Packages)	Includes Thermal Pad
0.95" (24.1mm) Vertical Heatsink	3V	All Units (Except DIP, SIP, and SM Packages)	Includes Thermal Pad

Example Options: HBS050ZG-ANT3V = HBS050ZG-A with negative logic, Lucent compatible trim, and 0.95" vertical heatsink.

LES015YJ-3N = LES015YJ with optional trim and enable, negative logic.

QBS066ZG-AT8 = QBS066ZG-A with Lucent compatible trim and 0.110" pin length.

NUCLEAR AND MEDICAL APPLICATIONS Power-One products are not authorized for use as critical components in life support systems, equipment used in hazardous environments, or nuclear control systems without the express written consent of the President of Power-One, Inc.

TECHNICAL REVISIONS The appearance of products, including safety agency certifications pictured on labels, may change depending on the date manufactured. Specifications are subject to change without notice.