imall

Chipsmall Limited consists of a professional team with an average of over 10 year of expertise in the distribution of electronic components. Based in Hongkong, we have already established firm and mutual-benefit business relationships with customers from, Europe, America and south Asia, supplying obsolete and hard-to-find components to meet their specific needs.

With the principle of "Quality Parts, Customers Priority, Honest Operation, and Considerate Service", our business mainly focus on the distribution of electronic components. Line cards we deal with include Microchip, ALPS, ROHM, Xilinx, Pulse, ON, Everlight and Freescale. Main products comprise IC, Modules, Potentiometer, IC Socket, Relay, Connector. Our parts cover such applications as commercial, industrial, and automotives areas.

We are looking forward to setting up business relationship with you and hope to provide you with the best service and solution. Let us make a better world for our industry!



Contact us

Tel: +86-755-8981 8866 Fax: +86-755-8427 6832 Email & Skype: info@chipsmall.com Web: www.chipsmall.com Address: A1208, Overseas Decoration Building, #122 Zhenhua RD., Futian, Shenzhen, China





HDC Series

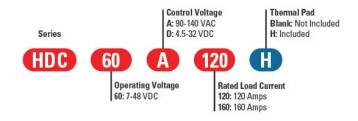


- Ratings of 120A and 160A @ 48VDC
- LED Status Indicator
- Heavy Duty Stud Terminals
- AC or DC control
- μS Turn-On and Off times
- Low On-State Voltage Drop
- PWM to 1K Hz

PRODUCT SELECTION

Control Voltage	120A	160A
4.5-32 Vdc	HDC60D120	HDC60D160
90-140 Vac	HDC60A120	HDC60A160

AVAILABLE OPTIONS



OUTPUT SPECIFICATIONS (1)

Description	120A	160A
Operating Voltage [Vdc]	7-48	7-48
Blocking Voltage [Vdc]	60	60
Rated Load Current [Arms] (2)	120	160
Minimum Load Current [mA]	2.5	2.5
Maximum Surge Current (10ms) [Adc]	360	470
Maximum Off-State Leakage Current @ Rated Voltage [mA]	0.1	0.1
Maximum On-State Voltage Drop @ Rated Current [Vdc]	0.53	0.56
Thermal Resistance Junction to Case (Rjc) [°C/W]	0.42	0.36
Maximum On-State Resistance @ Rated Current (RDS-ON) [mOhms]	4.32	3.5
Wire Size max (solid/stranded) [AWG/ IEC mm ²]	2/0 / 67.4	2/0 / 67.4
Output Terminal Nut Torque Range [in lb (Nm)	225-300 (25.4-33.9)	225-300 (25.4-33.9)
Maximum PWM (Hz) (3)	1000	1000





INPUT SPECIFICATIONS (1)

HDC60Dxxx	HDC60Axxx
4.5-32 Vdc	90-140 VAC
4.2 VDC	35 VAC
23 mA	31 mA
45 mA	33 mA
Current Regulated	Current Regulated
90.5 µs	6 ms
8.5 μs	4 ms
145 μs	9.2 ms
330 μs	9.2 ms
Green	Green
QC / 0.187 (4.75)	QC / 0.187 (4.75)
	4.5-32 Vdc 4.2 VDC 23 mA 45 mA Current Regulated 90.5 μs 8.5 μs 145 μs 330 μs Green

GENERAL SPECIFICATIONS

Description	Parameters	
Dielectric Strength, Input/Output/Base (50/60Hz)	2500 Vrms	
Minimum Insulation Resistance (@ 500 V DC)	10 ¹⁰ Ohm	
Maximum Capacitance, Input/Output	10 pF	
Ambient Operating Temperature Range	-30 to 80 °C	
Ambient Storage Temperature Range	-40 to 125 °C	
Maximum Humidity	85% non-condensing	
Weight (typical) lbs/grams	0.75/340.2	
Housing Material	PBT 30% GF, UL 94 V-0	
SSR Mounting Torque Range [in lbs/Nm]	18-20 (2-2.2)	
Baseplate Material	Aluminum	
Encapsulation	Thermal Conductive Epoxy	
RoHS Exemption #'s	None	
CENEDAL NOTES		

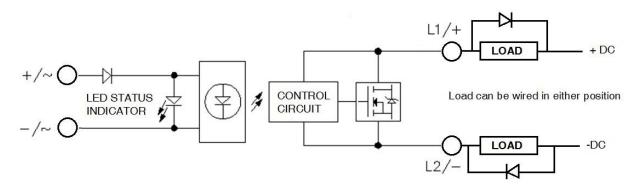
GENERAL NOTES

1) All parameters at 40°C unless otherwise specified.

2) Heat sinking required, see derating curves.3) See PWM Derating Chart.

3) See PWM Derating Chart.

WIRING DIAGRAM



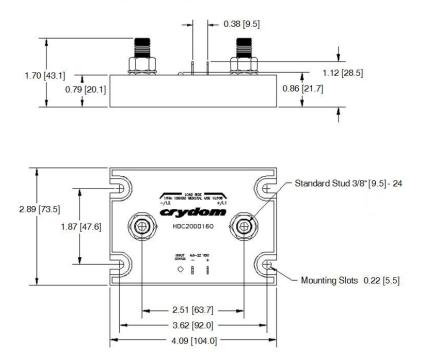
NOTE: Inductive loads must be diode supressed to prevent damage to SSR





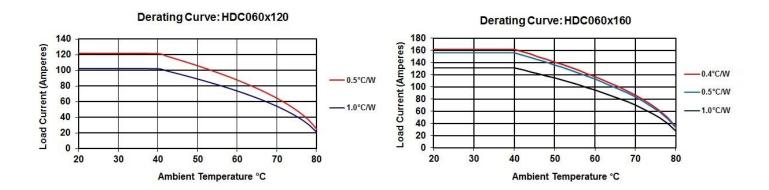


MECHANICAL SPECIFICATIONS



All dimensions are in inches [millimeters]

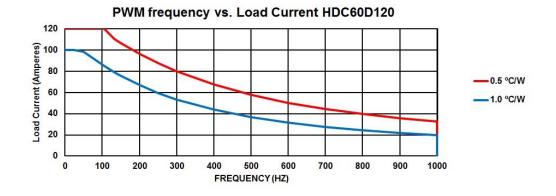
THERMAL DERATE INFORMATION

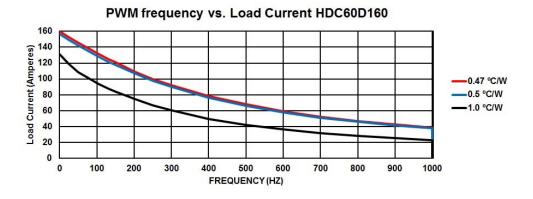






PWM DERATE INFORMATION





AGENCY APPROVALS

Designed in accordance with the requirements of IEC 62314

IEC 61000-4-2 : Electrostatic Discharge: Level 3 (Criteria A) IEC 61000-4-4 : Electrically Fast Transients: Level 3 (Criteria A) IEC 61000-4-5 : ElectricsI Surges: Level 3 (Criteria A)











!	DANGER / PE	LIGKO / DANG	ER /GEFAHR / P		30
AZARD OF ELECTRIC SHOCK, EXPLOSION, DR ARC FLASH. • Disconnect all power before installing or working with this equipment. • Verify all connections and replace all covers before turning on power. Fallure to follow hese instructions will result in death or serious injury.	RIESGO DE DESCARGA ELECTRICA O EXPLOSION. • Desconectar todos los suministros de energia a este equipo antes de trabajar con este equipo. • Verificar todas las conexiones y colocar todas las tapas antes de energizer el equipo. El incumplimiento de estas instrucciones puede provocar la muerte o lesiones serias.	RISQUE DE DESCHARGE ELECTRIQUE OU EXPLOSION • Eteindre toutes les sources d'énergie de cet appareil avant de travailler dessus de cet appareil • Vérifier tous connections, et remettre tous couverts en olace avant de mettre sous De non-suivi de ces instructions provoquera la mort ou des lésions sérieuses sérieuses.	GEFAHR EINES ELEKTRISCHE N SCHLAGES ODER EINER EXPLOSION. • Stellen Sie jeglichen Strom ab, der dieses Gerät versorgt, bevor Sie an dem Gerät Arbeiten durchführen • Vor der Inbetriebnahme alle Anschlüsse überprüfen und alle Gehäuseteile montieren. Unterlassung dieser Anweisungen können zum Tode oder zu schweren Verletzungen führen.	RISCHIO DI SCOSSA ELETTRICA O DELL'ESPLOSI ONE. • Spenga tutta l'alimentazion e che fornisce questa apparecchiatu ra prima del lavorare a questa apparecchiatu ra • Verificare tutti i collegamenti e sostituire tutte le coperture prima della rotazione sull'alimentazi one L'omissione di seguire queste istruz ioni provocherà la morte o di lesioni serie	RISCO DE DESCARGA ELÉTTRICA OU EXPLOSÃO • Desconectar o equipamento de toda á energia antes de instalar ou trabalhar com este equipamen to • Verificar todas as conexões e recolocar todas as tampas antes de religar o equipamento O não cumprimento destas instruções pode levar á morte ou lesões sérias.

Panel Mount

A WARNING / AVERTISSEMENT / WARNUNG /ADVERTENCIA / AVVERTENZA / AVISO					
RISK OF MATERIAL DAMAGE AND HOT ENCLOSURE	RISQUE DE DOMMAGE MATERIEL ET DE SURCHAUFFE DU BOITIER	GEFAHR VON MATERIALSCHÄDEN UND GEHÄUSEERHITZUNG			
 The product's side panels may be hot, allow the product to cool before touching. Follow proper mounting instructions including torque values. Do not allow liquids or foreign objects to enter this product. 	 Les panneaux latéraux du produit peuvent être chauds. Laisser le produit refroidir avant de le toucher. Respecter les consignes de montage, et notamment les couples de serrage. Ne pas laisser pénétrer de liquide ni de corps étrangers à l'intérieur du produit. 	 Die Seitenwände können heiß sein. Lassen Sie das Produkt abkühlen, bevor Sie es berühren. Beachten Sie die Montageanweisungen, Führen Sie keine Flüssigkeiten oder Fremdkörper in das Produkt ein. 			
Failure to follow these instructions can result in serious injury, or equipment damage.	Le non-respect de cette directive peut entraîner, des lésions corporelles graves ou des dommages matériels.	Die Nichtbeachtung dieser Anweisung kann Körperverletzung oder Materialschäden zur Folge haben.			
RIESGO DE DAÑOS MATERIALES Y DE SOBRECALENTAMIENTO DE LA UNIDAD	RISCHIO DI DANNI MATERIALI E D'INVOLUCRO CALDO	RISCO DE DANO MATERIAL E DE AQUECIMENTO			
 Los paneles laterales del producto pueden estar calientes. Esperar que el producto se enfrie antes de tocarlo. Respetar las instrucciones de montaje, y en particular los pares de apretado. No dejar que penetren líquidos o cuerpos extraños en el producto. 	 I pannelli laterali dell'apparecchio possono scottare; lasciar quindi raffreddare il prodotto prima di toccarlo. Seguire le istruzioni di montaggio corrette. Non far entrare liquidi o oggetti estranei in questo apparecchio. 	 Os painéis laterais do produto podem estar quentes; dê tempo ao produto para arrefecer antes de lhe tocar. Siga devidamente as instruções de montagem. Não permita a entrada de líquidos e de objectos estranhos no produto. 			
Si no se respetan estas precauciones pueden producirse graves lesiones, daños materiales.	La mancata osservanza di questa precauzione può causare gravi rischi per l'incolumità personale o danni alle apparecchiature.	A não observância destas precauções pode provocar a morte, ferimentos graves ou danos materiais.			



crydom



ANNEX - ENVIROMENTAL INFORMATION

The environmental information disclosed in this annex including the EIP Pollution logo are in compliance with People's Republic of China Electronic Industry Standard SJ/T11364 – 2006, Marking for Control of Pollution Caused by Electronic Information Products.

	Toxic or hazardous Substance and Elements						
Part Name	Lead (Pb)	Mercury (Hg)	Cadmium (Cd)	Hexavalent Chromium (Cr (VI))	Polybrominated biphenyls (PBB)	Polybrominated diphenyl ethers (PBDE)	
Semiconductor die	х	0	0	0	0	0	
Solder	Х	0	0	0	0	0	

此附件所标示的包括电子信息产品污染图标的环保信息 符合中华人民共和国电子行业标准 SJ/T11364 - 2006, 电子信息产品污染控制标识要求



部件 名称	有毒有害物质或元素					
	铅 (Pb)	汞 (Hg)	镉 (Cd)	六价铬 (Cr (VI))	多溴联苯 (PBB)	多溴二苯醚 (PBDE)
半导体芯片	x	ο	0	0	о	0
焊接点	X	0	0	0	0	0

