

Chipsmall Limited consists of a professional team with an average of over 10 year of expertise in the distribution of electronic components. Based in Hongkong, we have already established firm and mutual-benefit business relationships with customers from, Europe, America and south Asia, supplying obsolete and hard-to-find components to meet their specific needs.

With the principle of "Quality Parts, Customers Priority, Honest Operation, and Considerate Service", our business mainly focus on the distribution of electronic components. Line cards we deal with include Microchip, ALPS, ROHM, Xilinx, Pulse, ON, Everlight and Freescale. Main products comprise IC, Modules, Potentiometer, IC Socket, Relay, Connector. Our parts cover such applications as commercial, industrial, and automotives areas.

We are looking forward to setting up business relationship with you and hope to provide you with the best service and solution. Let us make a better world for our industry!



Contact us

Tel: +86-755-8981 8866 Fax: +86-755-8427 6832

Email & Skype: info@chipsmall.com Web: www.chipsmall.com

Address: A1208, Overseas Decoration Building, #122 Zhenhua RD., Futian, Shenzhen, China







HDNS-2100

Solid-State Optical Mouse Lens



Data Sheet

Description

The HDNS-2100 Solid-State Optical Mouse Lens is designed for use with Avago Optical Mouse Sensors and the illumination subsystem provided by the HDNS-2200 or HDNS-2200 #001 LED Assembly Clip and the HLMP-ED80 LED. Together with the LED, the HDNS-2100 provides the directed illumination and optical imaging necessary for proper operation of the Optical Mouse Sensor. The HDNS-2100 is a precision molded optical component and should be handled with care to avoid scratching of the optical surfaces.

Ordering Information

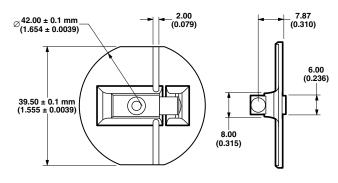
Specify Part Number as follows:

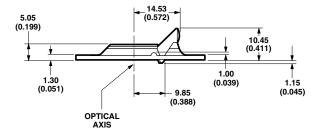
Flange	Part Number					
Round	HDNS-2100					
Rectangular	HDNS-2100 #001					

Minimum order quantity of 1000.

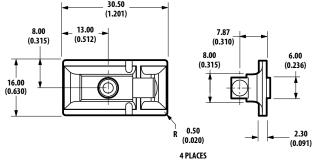
Outline Drawings

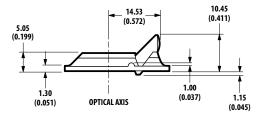
HDNS-2100





HDNS-2100 #001





NOTES:

- 1. DIMENSIONS IN MILLIMETERS (INCHES).
- 2. TOLERANCE IS \pm 0.2 mm (\pm 0.0079 IN.) EXCEPT WHERE NOTED.
- 3. THERE IS ALSO A FLASH TOLERANCE OF -0, +0.2 mm ON THE FLANGE.

Mechanical Assembly Requirements

All specifications reference Figure 2, Optical System Assembly Diagram.

	Symbol	Min.	Typical	Max.	Units	Conditions
Distance from Object Surface to Lens Reference Plane	Α	2.3	2.4	2.5	mm	
Distance from Mouse Sensor Lid Surface to Object Surface	В		7.45		mm	Sensor lid must be in contact with lens housing surface
Lateral Distance from Center of Aperture Stop to Center of Lens Surface	С		0	0.20	mm	Aperture stop should self- center on lens

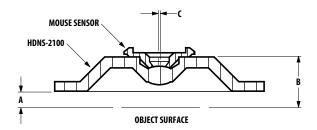


Figure 2. Optical system assembly diagram.

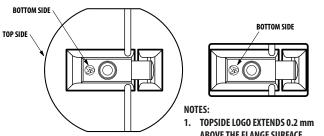


Figure 3. Logo locations.

- ABOVE THE FLANGE SURFACE.
- 2. BOTTOMSIDE LOGO EXTENDS 0.1 mm BELOW THE SURFACE.

Lens Design Optical Performance Specifications

All specifications are based on the Mechanical Assembly Requirements.

	Symbol	Min.	Typical	Max.	Units	Conditions
Numerical Aperture	NA	0.1	0.13	0.16		
Magnification		0.85	1.00	1.15		Image at nominal location
Design Wavelength	λ		639		nm	
Object to Image Distance		8.735	8.823	8.911	mm	
Lens Material* Index of Refraction	N	1.5800	1.5818	1.5840		$\lambda = 639 \text{ nm}$
Depth of Field	DOF		± 0.5		mm	
Field Coverage Radius			1.00		mm	

^{*} Lens material is polycarbonate. Cyanoacrylate based adhesives should not be used as they will cause lens material deformation.

Mounting Instructions for the HDNS-2100 Lens to the Base Plate

An IGES format drawing file with design specifications for mouse base plate features is available. These features are useful in maintaining proper positioning and alignment of the HDNS-2100 when used with the Avago Optical Mouse Sensor. This file can be obtained by contacting your local sales representative.

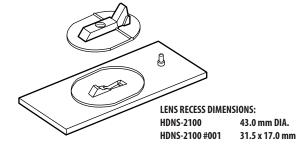


Figure 4. Illustration of base plate mounting features.

For product information and a complete list of distributors, please go to our website: www.avagotech.com

