

Chipsmall Limited consists of a professional team with an average of over 10 year of expertise in the distribution of electronic components. Based in Hongkong, we have already established firm and mutual-benefit business relationships with customers from, Europe, America and south Asia, supplying obsolete and hard-to-find components to meet their specific needs.

With the principle of "Quality Parts, Customers Priority, Honest Operation, and Considerate Service", our business mainly focus on the distribution of electronic components. Line cards we deal with include Microchip, ALPS, ROHM, Xilinx, Pulse, ON, Everlight and Freescale. Main products comprise IC, Modules, Potentiometer, IC Socket, Relay, Connector. Our parts cover such applications as commercial, industrial, and automotives areas.

We are looking forward to setting up business relationship with you and hope to provide you with the best service and solution. Let us make a better world for our industry!



# Contact us

Tel: +86-755-8981 8866 Fax: +86-755-8427 6832

Email & Skype: info@chipsmall.com Web: www.chipsmall.com

Address: A1208, Overseas Decoration Building, #122 Zhenhua RD., Futian, Shenzhen, China





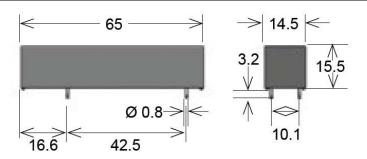




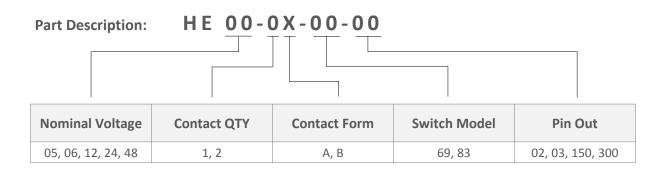
# Series Datasheet – HE Reed Relays

# www.standexmeder.com

# HE Series Reed Relays



- Features: High Voltage Relay, Through-Hole / Axial Wire Option, Compact Design, Special Pin-Outs
- Applications: High Voltage Test Sets, Cable Testers, Medical Equipment & Others
- Markets: Medical, Test and Measurement & Others



Customer Options	Switch Model		Unit
Contact Data	69	83	Onit
Rated Power (max.) Any DC combination of V&A not to exceed their individual max.'s	50	50	W
Switching Voltage (max.) DC or peak AC	10,000	7,500	V
Switching Current (max.) DC or peak AC	3.0	3.0	А
Carry Current (max.) DC or peak AC	5.0	5.0	А
Contact Resistance (max.) @ 0.5V & 50mA	150	150	mOhm
Breakdown Voltage (min.) According to EN60255-5	15	10	kVDC
Operating Time (max.) Incl. Bounce; Measured with w/ Nominal Voltage	3.0	3.0	ms
Release Time (max.) Measured with no Coil Excitation	1.5	1.5	ms
Insulation Resistance (typ.) Rh<45%, 100V Test Voltage	10 <sup>12</sup>	10 <sup>12</sup>	Ohm
Capacitance (typ.) @ 10kHz across open Switch	0.2	0.2	pF



USA: +1.866.782.6339 Europe: +49.7731.8399.0 Asia: +86.21.37820625 | salesusa@standexmeder.com | info@standexmeder.com | salesasia@standexmeder.com



# Series Datasheet – HE Reed Relays

#### www.standexmeder.com

Coil Data		Coil Voltage	Coil Resistance	Dull In Voltage	Drop-Out Voltage	Nominal Coil Power
Contact Form	Switch Model	(nom.)	(typ.)	Pull-In Voltage (max.)	(min.)	(typ.)
Unit		VDC	Ohm	VDC	VDC	mW
1A -	69	12	110	9	1	1,310
		24	465	18	2	1,240
	83	12	260	9	1	554
		24	1050	18	2	554
18*	69	12	260	9	1	554
		24	1,050	18	2	548
	83	12	410	9	1	351
		24	1,520	18	2	378
2A	83	12	140	9	1	1,000

The Pull-In / Drop-Out Voltage and Coil Resistance will change at rate of 0.4% per °C.

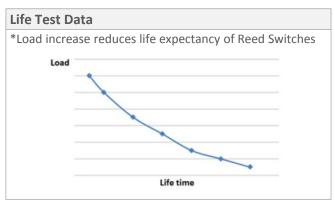
<sup>\*</sup> Re-closure of Form B may occur if the max. coil voltage is exceeded. Coil polarity on Form B must be observed. Pin 2 is positive.

<b>Environmental Data</b>	Unit	
Shock Resistance (max.) 1/2 sine wave duration 11ms	50	g
Vibration Resistance (max.)	20	g
Operating Temperature	-20 to 70	°C
Storage Temperature	-35 to 105	°C
Soldering Temperature (max.) 5 sec. max.	260	°C

# **Handling & Assembly Instructions**

- Switching inductive and/or capacitive loads create voltage and/or current peaks, which may damage the relay. Protective circuits need to be used.
- External magnetic fields needs to be taken into consideration, including a too high packing density. This may influence the relays' electrical characteristics.
- Mechanical shock impacts e.g. dropping the relays may cause immediate or post-installation failure.
- Wave soldering: maximum 260°/5 seconds.
- Reflow soldering: Recommendations given by the soldering paste manufacturer need to be considered as well as the temperature limits of other components/processes.









# Series Datasheet – HE Reed Relays

# www.standexmeder.com

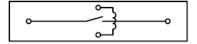
Glossary Contact Form				
Form A	NO = Normally Open Contacts SPST = Single Pole Single Throw			
Form B	NC = Normally Closed Contacts SPST = Single Pole Single Throw			
Form C	Changeover SPDT = Single Pole Double Throw			





# **Pin Outs**

Dimensions available in Product Datasheets.



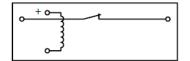
HExx - 1A83 - 02

HExx - 1A69 - 02

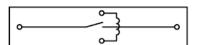


HExx - 1A83

HExx - 1A69

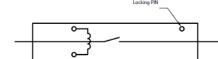


HExx - 1B



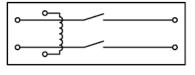
HExx - 1A83 - 03

HExx - 1A69 - 03

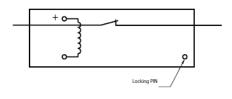


HExx - 1A83 - 150

HExx - 1A69 - 150



HExx - 2A



HExx - 1B83 - 150

HExx - 1B69 - 150