

Chipsmall Limited consists of a professional team with an average of over 10 year of expertise in the distribution of electronic components. Based in Hongkong, we have already established firm and mutual-benefit business relationships with customers from, Europe, America and south Asia, supplying obsolete and hard-to-find components to meet their specific needs.

With the principle of "Quality Parts, Customers Priority, Honest Operation, and Considerate Service", our business mainly focus on the distribution of electronic components. Line cards we deal with include Microchip, ALPS, ROHM, Xilinx, Pulse, ON, Everlight and Freescale. Main products comprise IC, Modules, Potentiometer, IC Socket, Relay, Connector. Our parts cover such applications as commercial, industrial, and automotives areas.

We are looking forward to setting up business relationship with you and hope to provide you with the best service and solution. Let us make a better world for our industry!



Contact us

Tel: +86-755-8981 8866 Fax: +86-755-8427 6832

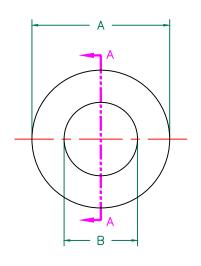
Email & Skype: info@chipsmall.com Web: www.chipsmall.com

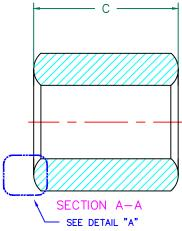
Address: A1208, Overseas Decoration Building, #122 Zhenhua RD., Futian, Shenzhen, China



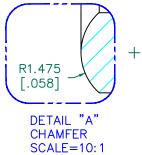








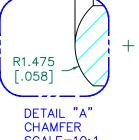




NOTES: UNLESS OTHERWISE SPECIFIED

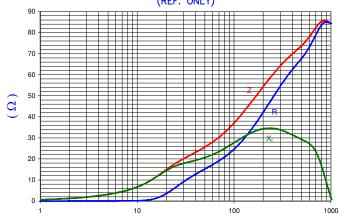
1. COSMETIC SPECIFICATION REFER TO WI-QA-038.

_		_	_			_	_	+
·	<u> </u>	SE	EC1	ΠΟΝ	I A	– A		



NET IMPEDANCE (Z) Frequency 300 MHz 500 MHz 1 GHz 74 Ω Nominal (REF) 64 Ω 85 Ω 59 Ω Minimum - Ω Ω

NET Z.R AND X vs. FREQUENCY (REF. ONLY)



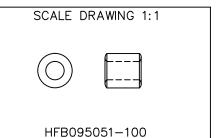
FREQUENCY (MHz)

AGILENT E4991A Impedance/Material Analyzer HP 16092A-Test Fixture

FERRITE CORE DIMENSIONS (SPEC) MM [Inches]:

0.20 [.008] 9.52 [.375] 5.08 [.200] 0.15 [.006] 10.00 [.394] 0.20 [.008]

WEIGHT/1000 2.50 kgs [5.52 Lbs]



	DIMENSIONS ARE IN mm [INCHE	ES].	This print is the property of Laird				
				Tech. and is loaned in confidence subject to return upon request			
				subject to return upon request and with the understanding that no copies shall be made without			
				the written consent of Laird Tech.			
D	CHANGE THE CHAMFER ,ADD NOTE	08/28/14	QIU	All rights to design or invention are reserved.			
С	C UPDATE FORMAT CHG CURVE & Z SPECS		JRK	PROJECT/PART NUMBER: REV DRAWN BY:			
В	CHANGE CHAMFER DETAIL FROM .021 CORRECT P/N IN SCALE DRAWING			HFB095051-100 D JRK			
	CHG TEST FIXTURE			DATE: 08/19/02 SCALE: 4:1 MATERIAL:			
Α	ORIGINAL DRAFT 08/19/02		JRK	ITOO #			
REV	DESCRIPTION	DATE		HFB095051-100-D			