imall

Chipsmall Limited consists of a professional team with an average of over 10 year of expertise in the distribution of electronic components. Based in Hongkong, we have already established firm and mutual-benefit business relationships with customers from, Europe, America and south Asia, supplying obsolete and hard-to-find components to meet their specific needs.

With the principle of "Quality Parts, Customers Priority, Honest Operation, and Considerate Service", our business mainly focus on the distribution of electronic components. Line cards we deal with include Microchip, ALPS, ROHM, Xilinx, Pulse, ON, Everlight and Freescale. Main products comprise IC, Modules, Potentiometer, IC Socket, Relay, Connector. Our parts cover such applications as commercial, industrial, and automotives areas.

We are looking forward to setting up business relationship with you and hope to provide you with the best service and solution. Let us make a better world for our industry!



Contact us

Tel: +86-755-8981 8866 Fax: +86-755-8427 6832 Email & Skype: info@chipsmall.com Web: www.chipsmall.com Address: A1208, Overseas Decoration Building, #122 Zhenhua RD., Futian, Shenzhen, China



Honeywell

Fiber Optic Components

50 Mbps 650 nm LED

FEATURES

- Super bright LED for optical fiber communication
- Integrated lens provides maximum coupling into plastic fibers
- High power output at 650 nm
- High speed (50 Mbps)
- High reliability
- Designed to meet SERCOS requirements

PERSONAL INJURY DO NOT USE these products as safety or emergency stop devices, or in any other application where failure of the product could result in personal injury. Failure to comply with these instructions could result in death or serious injury.

MISUSE OF DOCUMENTATION

- The information presented in this product sheet is for reference only. Do not use this document as a product installation guide.
- Complete installation, operation, and maintenance information is provided with each product.

Failure to comply with these instructions could result in death or serious injury.

NOTICE

Stress greater than those listed under "Absolute Maximum Ratings" may cause permanent damage to the device. This is a stress rating only and functional operation of the device at these or any other conditions above those indicated in the operational section of this specification is not implied. Exposure to absolute maximum rating conditions for extended periods of time may affect reliability.



HFE7000-210

DESCRIPTION

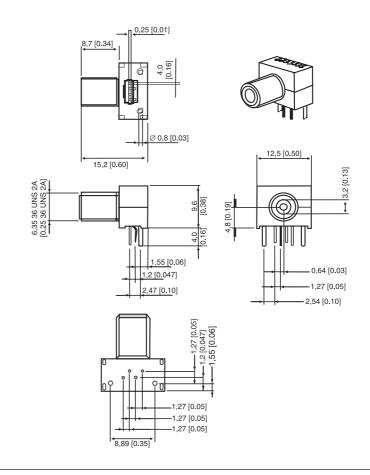
The HFE7000-210 is a 50 Mbps LED designed to meet the data transmission requirements needed in factory and office automation. The 650 nm wavelength provides operation for the low attenuation area of PMMA (Polymethylmethacrylat) fibers. The plastic SMA housing delivers a cost-effective module that can be easily mounted on a PCB. The HFE7000-210 is designed to work with Honeywell's high-speed receivers, HFD7000-XXX and HFD7500-XXX.

APPLICATIONS

Designed for data transmission in factory automation and office settings. The HFE7000-210 delivers high speed and short distance links.

FIGURE 1. PACKAGE INFORMATION

Outline dimensions mm [in] (for reference only)



HFE7000-210

Fiber Optic Components

50 Mbps 650 nm LED

Parameter Symbol Rating Forward current lf 40 mA Reverse voltage V_R 5 V 250 mW Power dissipation¹ P_{Max} Soldering temperature 230 °C [446 °F] for 5 sec T_{Sold} 0 °C to 70 °C [32 °F to 338 °F] Operating temperature T_{Op} -40 °C to 85 °C [-40 °F to 185 °F] Storage temperature T_{Stor}

ABSOLUTE MAXIMUM RATINGS (T_A = 25 °C [77 °F])

¹ Derate power dissipation at a rate of 1.7 mW/°C above $T_A = 25$ °C [77 °F].

ELECTRO-OPTICAL CHARACTERISTICS (T_A = 25 °C [77 °F])

Parameters	Test Condition	Symbol	Min.	Тур.	Max.	Unit
Data rate	Driven by recommended circuit	fD	dc		50	Mbps
Forward voltage	lf = 20 mA	Vf		1.9	2.3	V
Reverse current	Vr = 5 V	lr			10	μA
Output power	lf = 10 mA	Po	-10			dBm
	lf = 20 mA	Po	-7			dBm
Peak wavelength	lf = 20 mA	lp		650		nm
Spectral halfwidth ¹	lf = 20 mA	DI		20		nm
Rise time ²	lf = 20 mA	tr			8	ns
Fall time ²	lf = 20 mA	tf			8	ns

1 Output from a 1,0 m [39.37 in] long, 1,0 mm [0.04 in] diameter plastic fiber (GH4001 made by Mitsubishi Rayon). Measured with recommended drive circuit.

2 Time required for change in the output as shown below. Measured with recommended drive circuit (Figure 7).

FIGURE 2. TYPICAL OUTPUT WAVEFORM

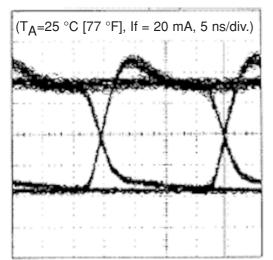
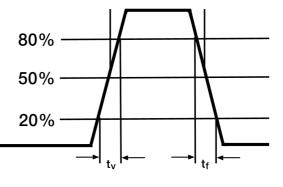


FIGURE 3. RISE/FALL TIME



ORDER GUIDE

Catalog Listing	Description			
HFE7000-210	650 nm LED in plastic SMA housing			

Fiber Optic Components 50 Mbps 650 nm LED

HFE7000-210

FIGURE 4. TYPICAL LIGHT OUTPUT VS. LED CURRENT

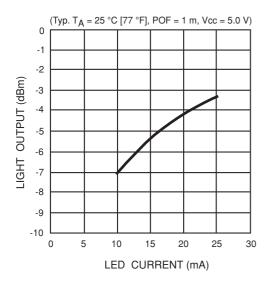
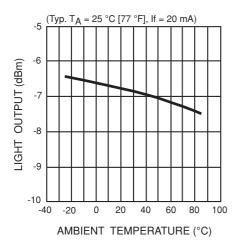


FIGURE 6. TYPICAL LIGHT OUTPUT VS. TEMP.



NOTICE

The inherent design of this component causes it to be sensitive to electrostatic discharge (ESD). To prevent ESD-induced damage and/or degradation to equipment, take normal ESD precautions when handling this product.

(Typ. T_A = 25°C [77 °F], If = 20 mA) 1 0.9 0.8 0.7 0.6

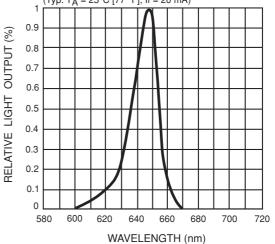
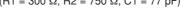


FIGURE 5. TYPICAL EMISSION SPECTRUM

FIGURE 7. RECOMMENDED DRIVE CIRCUIT (R1 = 300 Ω, R2 = 750 Ω, C1 = 77 pF)



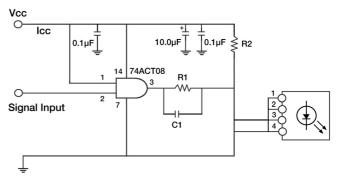
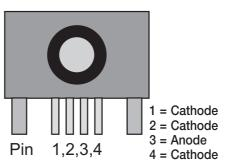


FIGURE 8. PINOUT



Fiber Optic Components 50 Mbps 650 nm LED

HFE7000-210

WARRANTY/REMEDY

Honeywell warrants goods of its manufacture as being free of defective material and faulty workmanship. Contact your local sales office for warranty information. If warranted goods are returned to Honeywell during that period of coverage, Honeywell will repair or replace without charge those items it finds defective. The foregoing is Buyer's sole remedy and is in lieu of all other warranties, expressed or implied, including those of merchantability and fitness for a particular purpose.

While we provide application assistance, personally, through our literature and the Honeywell web site, it is up to the customer to determine the suitability of the product in the application.

Specifications may change at any time without notice. The information we supply is believed to be accurate and reliable as of this printing. However, we assume no responsibility for its use.

SALES AND SERVICE

Honeywell serves its customers through a worldwide network of sales offices and distributors.

For application assistance, current specifications, pricing, or name of the nearest Authorized Distributor, contact a nearby sales office or call:

TELEPHONE

+49(0)89 3581 3310
+44(0) 1698 481 481
1-800-537-6945
1-815-235-6847

INTERNET

http://www.honeywell.com/sensing e-mail: info.sc@honeywell.com

Honeywell

Sensing and Control Honeywell 11 West Spring Street Freeport, Illinois 61032