

Chipsmall Limited consists of a professional team with an average of over 10 year of expertise in the distribution of electronic components. Based in Hongkong, we have already established firm and mutual-benefit business relationships with customers from, Europe, America and south Asia, supplying obsolete and hard-to-find components to meet their specific needs.

With the principle of "Quality Parts, Customers Priority, Honest Operation, and Considerate Service", our business mainly focus on the distribution of electronic components. Line cards we deal with include Microchip, ALPS, ROHM, Xilinx, Pulse, ON, Everlight and Freescale. Main products comprise IC, Modules, Potentiometer, IC Socket, Relay, Connector. Our parts cover such applications as commercial, industrial, and automotives areas.

We are looking forward to setting up business relationship with you and hope to provide you with the best service and solution. Let us make a better world for our industry!



Contact us

Tel: +86-755-8981 8866 Fax: +86-755-8427 6832

Email & Skype: info@chipsmall.com Web: www.chipsmall.com

Address: A1208, Overseas Decoration Building, #122 Zhenhua RD., Futian, Shenzhen, China





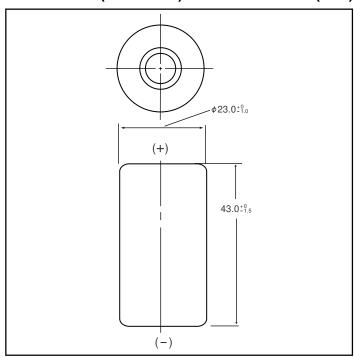


NICKEL METAL HYDRIDE BATTERIES: INDIVIDUAL DATA SHEET

HHR250SCH Cylindrical SC size (HR 23/43)

Dimensions (with Tube)

(mm)



Specifications

	mm	inch
Diameter	23.0+0/-1.0	0.91+0/-0.04
Height	43.0+0/-1.5	1.69+0/-0.06
Approximate	Grams	Ounces
Weight	55	1.94

Nominal Voltage			1.2V	
Discharge Capacity ¹		Average ²	2650 mAh	
		Rated (Min.)	2500 mAh	
Approx. Internal impedance at 1000Hz at charged state.		$5 \text{m}\Omega$		
Charge		Standard	250mA x 16hrs.	
		Rapid ³	1250mA x 2.4 hrs.4	
		Low Rate	125mA x 32 hrs. 83mA x 48 hrs.	
ıt ure	Charge	Standard	°C	°F
			-10°C to 60°C	14°F to 140°F
		Rapid	-10°C to 45°C	14°F to 113°F
ier rat	Dis	charge	-10°C to 60°C	14°F to 140°F
Ambient Temperature	Storage	< 1 year	-20°C to 35°C	-4°F to 95°F
		< 6 months	-20°C to 45°C	-4°F to 113°F
		< 1 month	-20°C to 55°C	-4°F to 131°F
		< 1 week	-20°C to 65°C	-4°F to 149°F

- $\stackrel{1}{\circ}$ After charging at 0.1lt for 16 hours, discharging at 0.2lt.
- ² For reference only.
- Need specially designed control system Control System:

dT/dt cut-off; 1 to 2°C/min

 $-\triangle V$ cut-off; $-\triangle V$ per cell = 5 to 10 mV

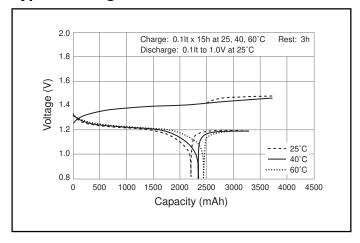
T-control; T=65°C

Rapid charger timer; 2.4h (at 1.25a)

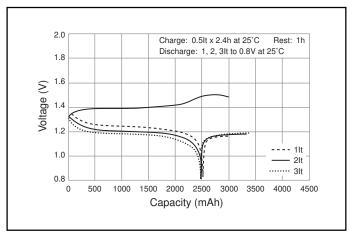
Trickle timer; within 2h 4 With control system

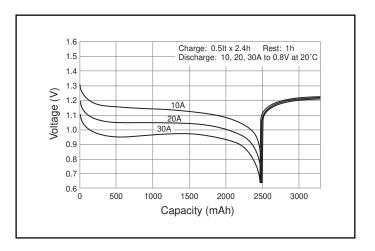
Battery performance and cycle life are strongly affected by how they are used. In order to maximize battery safety, please consult Panasonic when determining charge / discharge specs, warning label contents and unit design.

Typical Charge Characteristics



Typical Discharge Characteristics





 [It] was previously expressed as [C]. [It] is an IEC standard expression for the amount of charge or discharge current and is expressed as: It(A) = Cn (Ah)/1h

- * [It] is the reference test current in ampres
- * [Cn] is the rated capacity of the cell or battery in Ampere-hours. n = the time base [hours] for which the rated capacity is declared

