# mail

Chipsmall Limited consists of a professional team with an average of over 10 year of expertise in the distribution of electronic components. Based in Hongkong, we have already established firm and mutual-benefit business relationships with customers from, Europe, America and south Asia, supplying obsolete and hard-to-find components to meet their specific needs.

With the principle of "Quality Parts, Customers Priority, Honest Operation, and Considerate Service", our business mainly focus on the distribution of electronic components. Line cards we deal with include Microchip, ALPS, ROHM, Xilinx, Pulse, ON, Everlight and Freescale. Main products comprise IC, Modules, Potentiometer, IC Socket, Relay, Connector. Our parts cover such applications as commercial, industrial, and automotives areas.

We are looking forward to setting up business relationship with you and hope to provide you with the best service and solution. Let us make a better world for our industry!



### Contact us


Tel: +86-755-8981 8866 Fax: +86-755-8427 6832 Email & Skype: info@chipsmall.com Web: www.chipsmall.com Address: A1208, Overseas Decoration Building, #122 Zhenhua RD., Futian, Shenzhen, China



# Honeywell



## Humidity Sensors



#### DESCRIPTION

The HIH-40104020/4021 Series Humidity Sensors are designed specifically for high volume OEM (Original Equipment Manufacturer) users.

Direct input to a controller or other device is made possible by this sensor's near linear voltage output. With a typical current draw of only 200  $\mu$ A, the HIH-4010/4020/4021 Series is often ideally suited for low drain, battery operated systems.

Tight sensor interchangeability reduces or eliminates OEM production calibration costs. Individual sensor calibration data is available.

The HIH-4010/4020/4021 Series delivers instrumentationquality RH (Relative Humidity) sensing performance in a competitively priced, solderable SIP (Single In-line Package).

#### **FEATURES**

- Molded thermoset plastic housing
- Near linear voltage output vs %RH
- Laser trimmed interchangeability
- Low power design
- Enhanced accuracy
- Fast response time
- Stable, low drift performance
- Chemically resistant

The HIH-4010 is an uncovered integrated humidity sensor, the HIH-4020 is a covered integrated circuit humidity sensor, and the HIH-4021 is a covered, condensation-resistant, integrated circuit humidity sensor. All three products are available in two lead space configurations.

The RH sensor is a laser trimmed, thermoset polymer capacitive sensing element with on-chip integrated signal conditioning.

The sensing element's multilayer construction provides excellent resistance to most application hazards such as wetting, dust, dirt, oils and common environmental chemicals. Both products are available in two lead spacing configurations, as well as with or without calibration and data printouts.

#### POTENTIAL APPLICATIONS

- Refrigeration equipment
- HVAC (Heating, Ventilation and Air Conditioning) equipment
- Medical equipment
- Drying
- Metrology
- Battery-powered systems
- OEM assemblies

### HIH-4010/4020/4021 Series

### TABLE 1. PERFORMANCE SPECIFICATIONS (At 5 Vdc supply and 25 °C [77 °F] unless otherwise noted.)

Minimum	Typical	Maximum	Unit	Specific Note
_	_	_	_	-
-5	-	5	% RH	_
-8	_	8	% RH	_
-3.5	_	+3.5	% RH	1
_	3	_	% RH	-
_	±0.5	_	% RH	-
_	_	70	ms	-
_	5	-	S	-
_	±1.2	-	% RH	2
_	±0.5		% RH	3
4	-	5.8	Vdc	4
_	200	500	μA	-
V <sub>OUT</sub> =(V <sub>SUPPLY</sub> )(0.0062(sensor RH) + 0.16), typical at 25 °C				
True RH = (Sensor RH)/(1.0546 – 0.00216T), T in °C				
_	-4	_	mV/ºC	_
-40[-40]	See Figure 1.	85[185]	°C[°F]	_
0	See Figure 1.	100	% RH	5
0	See Figure 1.	100	% RH	5
0	See Figure 1.	100	% RH	_
-50[-58]	_	125[257]	°C[°F]	-
	See Figure 2.		% RH	5
	$\begin{array}{c} - \\ -5 \\ -8 \\ -3.5 \\ - \\ - \\ - \\ - \\ - \\ - \\ - \\ - \\ - \\ $	$\begin{array}{c ccccccccccccccccccccccccccccccccccc$	$\begin{array}{c c c c c c c c c c c c c c c c c c c $	- - - -   -5 - 5 % RH   -8 - 8 % RH   -3.5 - +3.5 % RH   - 3 - % RH   - - 70 ms   - - 70 ms   - 5 - % RH   - - 70 ms   - 5 - % RH   - - % RH    - 5 - % RH   - - % RH    - 58 - % RH   - ±0.5 - % RH   4 - 5.8 Vdc   - 200 500 µA   V <sub>out</sub> =(V <sub>supply</sub> )(0.0062(sensor RH) + 0.16), typical at 25 °C True RH = (Sensor RH)/(1.0546 - 0.00216T), T in °C   - - - - mV/°C   -40[-40] See Figure 1. 85[185]

### **Specific Notes:**

- 1. For HIH-4010/20/21-003/004 catalog listings only.
- 2. Includes testing outside of recommended operating zone.
- 3. Includes testing for recommended operating zone only.
- 4. Device is calibrated at 5 Vdc and 25 °C.
- 5. Non-condensing environment. When liquid water falls on the humidity sensor die, output goes to a low rail condition indicating no humidity.

### FACTORY CALIBRATION DATA

HIH-4010/4020/4021 Sensors may be ordered with a calibration and data printout. See Table 2 and the order guide on the back page.

### **TABLE 2. EXAMPLE DATA PRINTOUT**

TABLE 2. EXAMPLE DATA PRINTOUT				
Model	HIH-4010-003			
Channel	92			
Wafer	030996M			
MRP	337313			
Calculated values at 5 V V <sub>out</sub> at 0% RH V <sub>out</sub> at 75.3% RH	0.958 V 3.268 V			
Linear output for 3.5% RH accuracy at 25 °C Zero offset Slope Sensor RH	0.958 V 30.680 mV/%RH (V <sub>ουτ</sub> - zero offset)/slope (V <sub>ουτ</sub> - 0.958)/0.0307			
Ratiometric response for 0% RH to 100% RH V <sub>our</sub>	V <sub>SUPPLY</sub> (0.1915 to 0.8130)			

### **General Notes:**

- Sensor is ratiometric to supply voltage.
- Extended exposure to >90% RH causes a reversible shift of 3% RH.
- Sensor is light sensitive. For best performance, shield sensor from bright light.

For HIH-4010-001/002/003/004 catalog listings only.



For HIH-4020-001/002/003/004 and HIH-4021-001/002/003/ 004 catalog listings only.



### **Humidity Sensors**

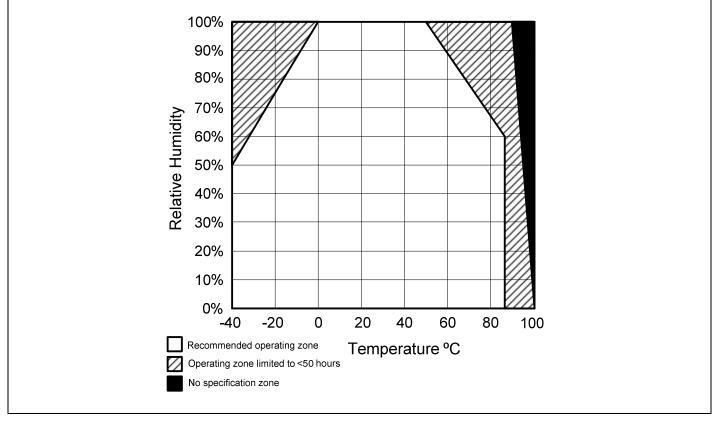
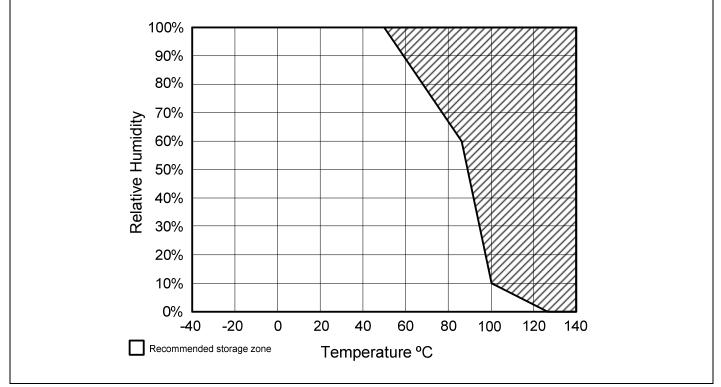


FIGURE 1. OPERATING ENVIRONMENT (Non-condensing environment for HIH-4010 and HIH-4020 catalog listings only.)

### FIGURE 2. STORAGE ENVIRONMENT (Non-condensing environment for HIH-4010 and HIH-4020 catalog listings only.)



### HIH-4010/4020/4021 Series

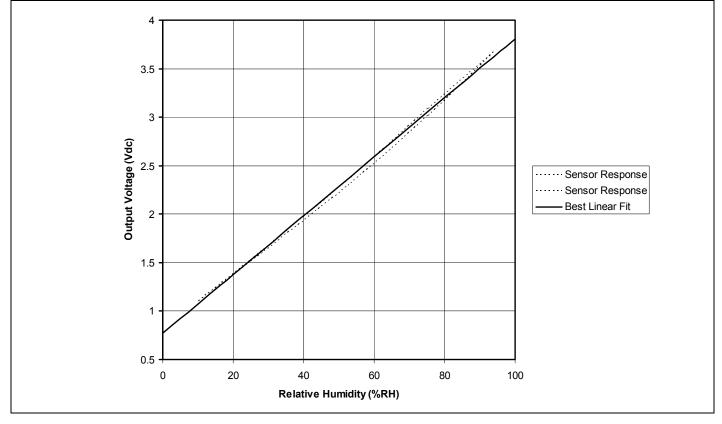
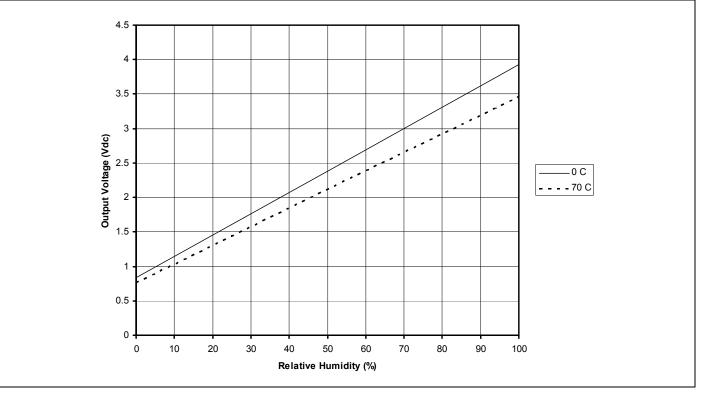


FIGURE 3. TYPICAL OUTPUT VOLTAGE VS RELATIVE HUMIDITY (At 25 °C and 5 V.)

FIGURE 4. TYPICAL OUTPUT VOLTAGE (BFSL) VS RELATIVE HUMIDITY (At 0 °C, 70 °C and 5 V.)



### **Humidity Sensors**

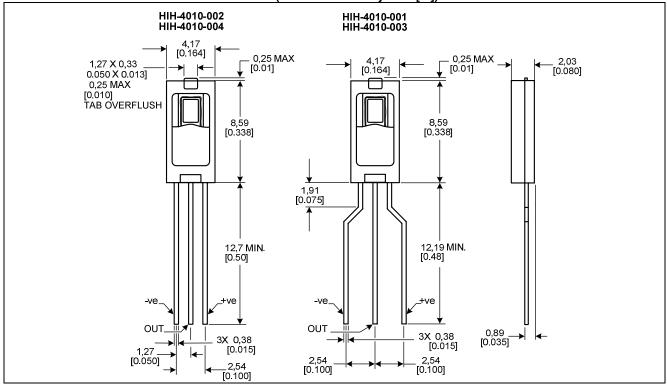
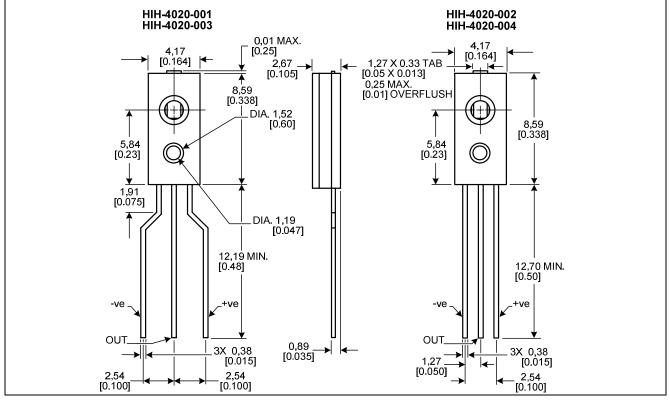


FIGURE 5. HIH-4010 MOUNTING DIMENSIONS (For reference only. mm/[in])





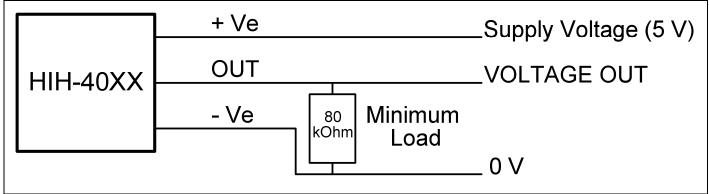
### HIH-4010/4020/4021 Series

#### HIH-4021-001 HIH-4021-003 HIH-4021-002 HIH-4021-004 0,01 MAX. [0.25] 4,17 [0.164] 4,17 [0.164] ( ≻ 1,27 X 0.33 TAB \_\_\_\_\_\_ [0.05 X 0.013] 0,25 MAX. [0.01] OVERFLUSH 2,67 [0.105] ▲ 8,59 [0.338] FILTER L DIA. 1,52 +₳ ∮ 5,84 [0.23] 8,59 [0.338] Τ 5,84 [0.23] $\bigcirc$ $\bigcirc$ FILTER \* 1,91 [0.075] 7 DIA. 1.19 [0.047] 12,19 MIN. [0.48] 12,70 MIN. [0.50] -ve .+ve ve -ve OUT OUT 0,89 \_ [0.035] 3X 0,38 3X 0,38 [0.015] 1,27 |← [0.015] • [0.050] 2,54 [0.100] \_\_\_\_2,54 [0.100] \_ 2,54 [0.100] ->

#### FIGURE 7. HIH-4021 MOUNTING DIMENSIONS (For reference only. mm/[in])

### **Humidity Sensors**

FIGURE 8. TYPICAL APPLICATION CIRCUIT



#### **ORDER GUIDE**

Catalog Listing	Description
HIH-4010-001	Integrated circuit humidity sensor, 2,45 mm [0.100 in] lead pitch SIP
HIH-4010-002	Integrated circuit humidity sensor, 1.27 mm [0.050 in] lead pitch SIP
HIH-4010-003	Integrated circuit humidity sensor, 2,45 mm [0.100 in] lead pitch SIP, calibration and data printout
HIH-4010-004	Integrated circuit humidity sensor, 1.27 mm [0.050 in] lead pitch SIP, calibration and data printout
HIH-4020-001	Covered integrated circuit humidity sensor, 2,45 mm [0.100 in] lead pitch SIP
HIH-4020-002	Covered integrated circuit humidity sensor, 1.27 mm [0.050 in] lead pitch SIP
HIH-4020-003	Covered integrated circuit humidity sensor, 2,45 mm [0.100 in] lead pitch SIP, calibration and data printout
HIH-4020-004	Covered integrated circuit humidity sensor, 1.27 mm [0.050 in] lead pitch SIP, calibration and data printout
HIH-4021-001	Covered, filtered integrated circuit humidity sensor, 2,45 mm [0.100 in]lead pitch SIP
HIH-4021-002	Covered, filtered integrated circuit humidity sensor, 1.27 mm [0.050 in] lead pitch SIP
HIH-4021-003	Covered, filtered integrated circuit humidity sensor, 2,45 mm [0.100 in] lead pitch SIP, calibration and data printout
HIH-4021-004	Covered, filtered integrated circuit humidity sensor, 1.27 mm [0.050 in] lead pitch SIP, calibration and data printout

### FURTHER HUMIDITY SENSOR INFORMATION

See the following associated literature at www.honeywell.com/sensing:

- Product installation instructions
- Application sheets:
  - Humidity Sensor Performance Characteristics
  - Humidity Sensor Theory and Behavior
  - Humidity Sensor Moisture and Psychrometrics
  - Thermoset Polymer-based Capacitive Sensors

### \Lambda WARNING

### **MISUSE OF DOCUMENTATION**

- The information presented in this product sheet is for reference only. Do not use this document as a product installation guide.
- Complete installation, operation, and maintenance information is provided in the instructions supplied with each product.

### Failure to comply with these instructions could result in death or serious injury.

### WARRANTY/REMEDY

Honeywell warrants goods of its manufacture as being free of defective materials and faulty workmanship. Honeywell's standard product warranty applies unless agreed to otherwise by Honeywell in writing; please refer to your order acknowledgement or consult your local sales office for specific warranty details. If warranted goods are returned to Honeywell during the period of coverage, Honeywell will repair or replace, at its option, without charge those items it finds defective. The foregoing is buyer's sole remedy and is in lieu of all other warranties, expressed or implied, including those of merchantability and fitness for a particular purpose. In no event shall Honeywell be liable for consequential, special, or indirect damages.

While we provide application assistance personally, through our literature and the Honeywell web site, it is up to the customer to determine the suitability of the product in the application.

Specifications may change without notice. The information we supply is believed to be accurate and reliable as of this printing. However, we assume no responsibility for its use.

### A WARNING

### PERSONAL INJURY

DO NOT USE these products as safety or emergency stop devices or in any other application where failure of the product could result in personal injury.

Failure to comply with these instructions could result in death or serious injury.

### SALES AND SERVICE

Honeywell serves its customers through a worldwide network of sales offices, representatives and distributors. For application assistance, current specifications, pricing or name of the nearest Authorized Distributor, contact your local sales office or:

E-mail: info.sc@honeywell.com

Internet: www.honeywell.com/sensing

### Phone and Fax:

Asia Pacific	+65 6355-2828
	+65 6445-3033 Fax
Europe	+44 (0) 1698 481481
	+44 (0) 1698 481676 Fax
Latin America	+1-305-805-8188
	+1-305-883-8257 Fax
USA/Canada	+1-800-537-6945
	+1-815-235-6847
	+1-815-235-6545 Fax

Automation and Control Solutions Sensing and Control Honeywell 1985 Douglas Drive North Minneapolis, MN 55422 www.honeywell.com/sensing

### Honeywell

009020-1-EN IL50 GLO Printed in USA January 2007 © 2007 Honeywell International Inc. All rights reserved.