# imall

Chipsmall Limited consists of a professional team with an average of over 10 year of expertise in the distribution of electronic components. Based in Hongkong, we have already established firm and mutual-benefit business relationships with customers from, Europe, America and south Asia, supplying obsolete and hard-to-find components to meet their specific needs.

With the principle of "Quality Parts, Customers Priority, Honest Operation, and Considerate Service", our business mainly focus on the distribution of electronic components. Line cards we deal with include Microchip, ALPS, ROHM, Xilinx, Pulse, ON, Everlight and Freescale. Main products comprise IC, Modules, Potentiometer, IC Socket, Relay, Connector. Our parts cover such applications as commercial, industrial, and automotives areas.

We are looking forward to setting up business relationship with you and hope to provide you with the best service and solution. Let us make a better world for our industry!



## Contact us

Tel: +86-755-8981 8866 Fax: +86-755-8427 6832 Email & Skype: info@chipsmall.com Web: www.chipsmall.com Address: A1208, Overseas Decoration Building, #122 Zhenhua RD., Futian, Shenzhen, China



# Panasonic

# New models

Measure distances as long as 250mm

# Diffuse reflection type

Ideal for measuring mirrored objects

# Specular reflection type

### NEW

Compact

Laser Displacement Sensor

Diffuse reflection type  $HL\text{-}G125\square$  Specular reflection type  $HL\text{-}G10\square A\square$ 



# **Extensive selection**

A total of 8 models accommodate a variety of applications



### SPECIFICATIONS

For more information about I/O circuit diagrams and communication specifications of the high-function type, refer to the **HL-G1** catalog or our website.

$\backslash$	Туре			use reflection	•	Specular reflection type					
Standard type		HL-G103-A-C5	HL-G105-A-C5	HL-G108-A-C5	HL-G112-A-C5	HL-G125-A-C5	HL-G103A-RA-C5	HL-G105A-RA-C5	HL-G108A-RA-C5		
Item	High function type	HL-G103-S-J	HL-G105-S-J	HL-G108-S-J	HL-G112-S-J	HL-G125-S-J	HL-G103A-RS-J	HL-G105A-RS-J	HL-G108A-RS-J		
Measurement center distance		30 mm 1.181 in	50 mm 1.969 in	85 mm 3.346 in	120 mm 4.724 in	250 mm 9.843 in	26.3 mm 1.035 in	47.3 mm 1.862 in	82.9 mm 3.264 in		
Measuring range		±4 mm ±0.157 in	±10 mm ±0.394 in	±20 mm ±0.787 in	±60 mm ±2.362 in	±150 mm ±5.906 in	±2 mm ±0.079 in	±5 mm ±0.197 in	±10 mm ±0.394 in		
Resolution		0.5 µm 0.020 mil	1.5 μm 0.059 mil	2.5 µm 0.098 mil	8 μm 0.315 mil	20 µm 0.787 mil	0.5 µm 0.020 mil	1.5 μm 0.059 mil	2.5 μm 0.098 mil		
Linearity		±0.1 % F.S. ±0.3 % F.S. ±0.2 % F.S.									
Temprerature characteristics		±0.08 % F.S. / °C									
Light source		Red semiconductor laser, Class 2 (Class 1 for specular reflection type) (IEC / JIS / FDA, Laser Notice No. 50) Max. output: 1 mW (0.39mW for specular reflection type) Peak emission wavelength: 655 nm 0.026 mil									
Beam diameter (Note 2)		0.1 × 0.1 mm 0.004 × 0.004 in	0.5 ×1.0 mm 0.020 × 0.039 in	0.75 × 1.25 mm 0.030 × 0.049 in	1.0 × 1.5 mm 0.039 × 0.059 in	1.75 × 3.5 mm 0.069 × 0.138 in		).1 mm 0.004 in	0.2 × 0.2 mm 0.008 × 0.008 in		
Receiving element		CMOS image sensor									
Supply voltage		24 V DC ±10 % including ripple 0.5 V (P-P)									
Current consumption		100 mA max.									
Sampling rate		200 µs, 500 µs, 1 ms, 2 ms									
Ana	og Voltage		Output range: 0 to 10.5 V (normal) / 11 V (at alarm), Output impedance: 100 Ω								
outp		Output range: 3.2 to 20.8 mA (normal) / 21.6 mA (at alarm), Load impedance: 300 Ω max.									
Output (OUT 1, OUT 2, OUT 3)		<in case="" npn="" of="" output="" using=""> • Maximum sink current : 50 mA • Applied voltage : 3 to 24 V DC (between output and 0 V) • Residual voltage : 2 V or less (at 50 mA of sink current) • Maximum source current : 50 mA • Residual voltage : 2.8 V or less (at 50 mA of source current) • Maximum source current : 50 mA • Residual voltage : 2.8 V or less (at 50 mA of source current)</in>									
	Open when the output is ON.										
Short circuit protection Incorporated (automatic restoration						,					
Outp	ut polarity setting input	NPN open collector output operates when 0 V is connected. PNP open collector output operates when 24 V DC is connected.									
Timing input		NPN output operates when 0 V is connected and NPN is set (depending on settings). PNP output operates when external power + is connected and PNP is set (depending on settings).									
Multi input		Zero set, zero set off, reset, memory switching, teaching, saving, and laser control according to the input time. In case NPN output is selected, function varies according to the time 0 V is connected NPN. In case PNP output is selected, function varies according to the time external power + is connected.									
Communications interface (high-function type only)		RS-422 or RS-485 (selectable) Baud rate: 9,600 / 19,200 / 38,400 / 115,200 / 230,400 / 460,800 / 921,600 bps Data length 8 bit, stop bit length 1 bit, without parity check, BCC check, termination code: CR									
Indicator	Laser emission	Green LED (lights up during laser emission)									
	Alarm	Orange LED (lights up when this product cannot measure because of insufficient or excessive light intensity)									
	Output	Yellow LED x 3									
Digital display		Red LED 5.5 digit display									
Protection		IP67 (IEC)									
Ambient temperature		-10 to +45 °C +14 to +113 °F (No dew condensation), Storage: -20 to +60 °C -4 to +140 °F (No dew condensation)									
Material		Enclosure: PBT, front cover: acrylic, cable: PVC									
Cable		Standard type: 0.1 mm <sup>2</sup> 10-core cabtyre cable, 5 m 16.404 ft long, high functionality type: 14-core cabtyre cable with connector, 0.5 m 1.640 ft long									
Cable extension		Extension up to total 20 m 65.617 ft is possible with optional cable (Cable for standard type cannot be extended).									
ght	Standard type	Net weight: 70 g approx. (not including cable), 320 g approx. (including cable), gross weight: 380 g approx.									
High functionality type		Net weight: 70 g approx. (not including cable), 110 g approx. (including cable), gross weight: 160 g approx.									
>		Warning label: 1 set									

Notes: 1) Where measurement conditions have not been specified precisely, the conditions used were as follows: supply voltage 24 V DC, ambient temperature +20 °C +68 °F, sampling rate 500 µs, average number of samples: 1024, measurement center distance, object measured is made of white ceramic and analog measurement values.
2) This beam diameter is the size at the measurement center distance. These values were defined by using 1/e<sup>2</sup> (13.5 %) of the center light intensity. The results may be affected if there is a slight leakage of light outside the normal spot diameter and if the periphery surrounding the sensing point has a higher reflectivity than the sensing point itself.

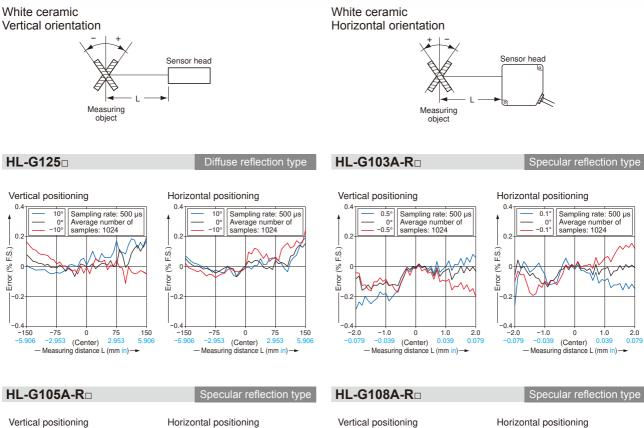
### **OPTIONS**

Туре	Appearance	Model No.	Description		
		HL-G1CCJ2	Length: 2 m 6.562 ft, Weight: 130 g approx.	14-core cabtyre cable with connector on both ends	
Extension		HL-G1CCJ5	Length: 5 m 16.404 ft, Weight: 320 g approx.		
cable (for High function type)		HL-G1CCJ10	Length: 10 m 32.808 ft, Weight: 630 g approx.		
		HL-G1CCJ20	Length: 20 m 65.617 ft, Weight: 1300 g approx.		

### SENSING CHARACTERISTICS (TYPICAL)

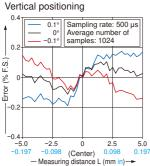
For sensing characteristics diagrams for the diffuse reflection type (other than the HL-G125 ), refer to the HL-G1 catalog or our website.


#### Correlation between measuring distance and error characteristics



(% F.S.)

Error





PRECAUTIONS FOR PROPER USE

- · This product has been developed / produced for industrial use.
- Never use this product as a sensing device for personnel protection.



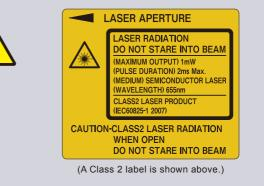
In case of using sensing devices for personnel protection, use products which meet laws and standards, such as OSHA, ANSI or IEC etc., for personnel protection applicable in each region or country.

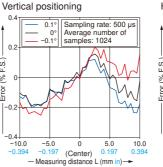
· Do not operate products using methods other than the ones described in the instruction manual included with each product. Control or adjustment through procedures other than the ones specified

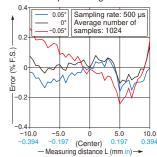


may cause hazardous laser radiation exposure. The following label is attached to the product. Handle the product according to the instruction given on the warning label. The Japanes, English, Chinese, Korean warning label is packed with the sensor.

 This product is classified as a Class 2 (specular reflection type: Class 1) Laser Product under IEC / JIS standards and FDA regulations. Do not look at the laser beam directly or through an optical system such as a lens.







# A variety of high-end functions are included in a compact, self-contained body for exceptional ease of use

### Easy input settings while looking at digital display

The built-in digital display makes it easy to perform sensor setting while checking displacement values.





#### FREE Download Global Support

## Software tool for sensor configuration and evaluation

In addition to configuring up to 16 sensors at once, this free tool makes it easy to gather data needed for analysis, such as received light waveform monitoring and data buffering. The interface language can be selected at the time of installation.

- Data buffering
- Stores and displays measurement data, which can be superimposed on previously recorded data for easy comparison and analysis.
- Received light waveform display
- Displays the amount of light received by cell from light-receiving element. • Measured value display
- Displays measured values as well as the output state for each terminal.



## HMI screen data for sensor setting and data indication

The GT02 / GT12 series HMI can be used in combination with the HL-G1 to allow easy confirmation of sensor status and configuration of sensor settings from a remote location. Japanese, English, Chinese, and Korean are supported. For more information about the GT series, visit our website or refer to our cataloo.





## Select from the following HMI operator panels:

Power supply: 24 V

Communication port: RS422 (RS485)

- AIG02GQ14D
- AIG02MQ15D
- AIG12GQ14D / AIG12GQ15D
- AIG12MQ14D / AIG12MQ15D



### Software is available for download.

Sensor configuration and evaluation software tool, HMI screen data, function blocks, etc.


#### Terms of use

Panasonic Industrial Devices SUNX offers no warranty for this software and is not liable for any loss or damage suffered as a result of its use or operation, whether direct, indirect, incidental, consequential, or unforeseen.

## Controller installation and mounting space is not required because controller function is included in sensor unit.

Easy to embed in machines and production

lines thanks to a built-in controller



## Lightweight body that can be installed on movable parts

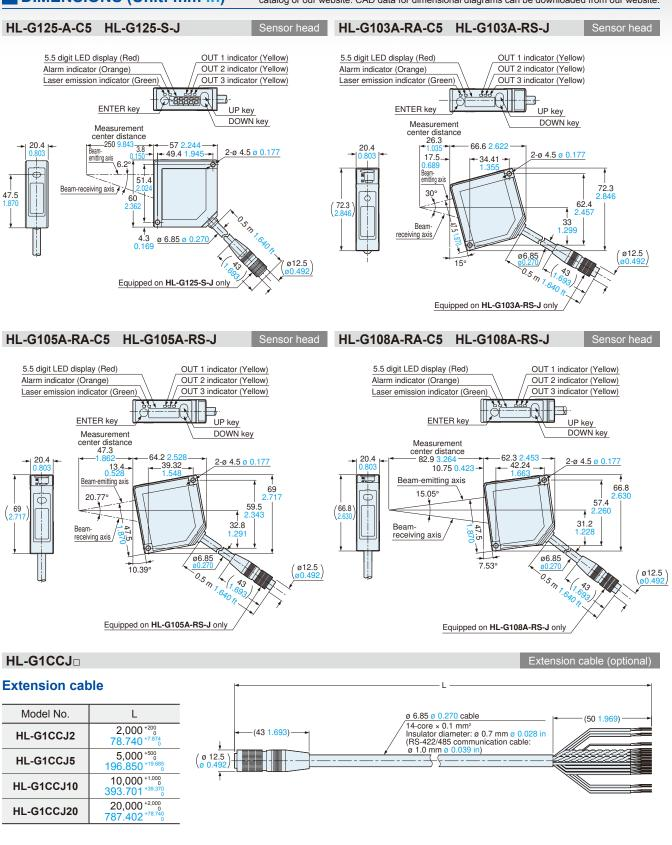
Its lightweight resin body weighs 70 g approx., which can be installed on moving parts such as sliders and robot arms. Cable with superior flexibility is fitted as standard.

## IP67 protective enclosure protects from water and dust

Thanks to its IP67 protective enclosure, the **HL-G1** can be used in the presence of water and dust. Mounting holes are lined with metal sleeves, allowing the instrument to be tightened securely in place with up to 0.8 N·m of torque.

#### DIMENSIONS (Unit: mm in)

For dimensions of the diffuse reflection type (other than the **HL-G125**<sup>□</sup>), refer to the **HL-G1** catalog or our website. CAD data for dimensional diagrams can be downloaded from our website.



2013.12 panasonic.net/id/pidsx/global

#### Panasonic Industrial Devices SUNX Co., Ltd. Global Sales Department 2431-1 Ushiyama-cho, Kasugai-shi, Aichi, 486-0901, Japan

No.CE-HLG1A-4 December, 2013

2431-1 Ushiyama-cho, Kasugai-shi, Aichi, 486-0901, Japan ■Telephone: +81-568-33-7861 ■Facsimile: +81-568-33-8591 All Rights Reserved ©Panasonic Industrial Devices SUNX Co., Ltd. 2013