

Chipsmall Limited consists of a professional team with an average of over 10 year of expertise in the distribution of electronic components. Based in Hongkong, we have already established firm and mutual-benefit business relationships with customers from, Europe, America and south Asia, supplying obsolete and hard-to-find components to meet their specific needs.

With the principle of "Quality Parts, Customers Priority, Honest Operation, and Considerate Service", our business mainly focus on the distribution of electronic components. Line cards we deal with include Microchip, ALPS, ROHM, Xilinx, Pulse, ON, Everlight and Freescale. Main products comprise IC, Modules, Potentiometer, IC Socket, Relay, Connector. Our parts cover such applications as commercial, industrial, and automotives areas.

We are looking forward to setting up business relationship with you and hope to provide you with the best service and solution. Let us make a better world for our industry!



Contact us

Tel: +86-755-8981 8866 Fax: +86-755-8427 6832

Email & Skype: info@chipsmall.com Web: www.chipsmall.com

Address: A1208, Overseas Decoration Building, #122 Zhenhua RD., Futian, Shenzhen, China





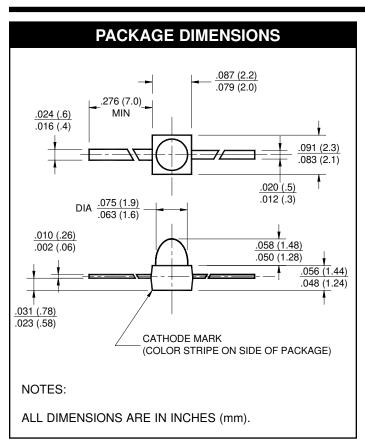




SUBMINIATURE T-3/4 LED DIFFUSED and CLEAR LAMPS

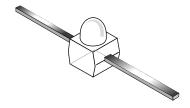
HIGH EFF. RED YELLOW GREEN AIGaAs RED HLMP-6305A HLMP-6405A HLMP-6505A HLMP-Q105A Water Clear Water Clear Water Clear Water Clear

MV6700A MV6300A MV6400A HLMP-Q150A Red Diffused Yellow Diffused Green Diffused Red Diffused



FEATURES

- Subminiature T-3/4 transfer molded
- · Low package profile
- · Axial leads
- · Wide viewing angle
- SMT versions



DESCRIPTION

These T-3/4 subminiature LED lamps feature a square-base, transfer molded package for surface mount applications. A tinted diffused or water clear epoxy lens — available in AlGaAs red, high-efficiency red, green, and yellow — produces wide-angle beam emission and sharp on/off contrast. They are available with gullwing lead bends for top mounting, as well as yoke lead bends and Z-bends for mounting to the back of a PCB.

ABSOLUTE MAXIMUM RATING (TA =25°C)								
Parameter	HLMP-6305A MV6700A	HLMP-6405A MV6300A	HLMP-6505A MV6400A	HLMP-Q105A HLMP-Q150A	UNITS			
Power Dissipation	135	85	135	85	mW			
Average Forward Current	30	20	30	30	mA			
Peak Forward Current								
(1 μS pulsewidth, 0.1% DF)	90	60	90	300	mA			
Lead Soldering Time at 260° C	5	5	5	5	sec			
Operating Temperature	-55 to +100	-55 to +100	-50 to +100	-20 to +100	°C			
Storage Temperature	-55 to +100	-55 to +100	-50 to +100	-20 to +100	°C			



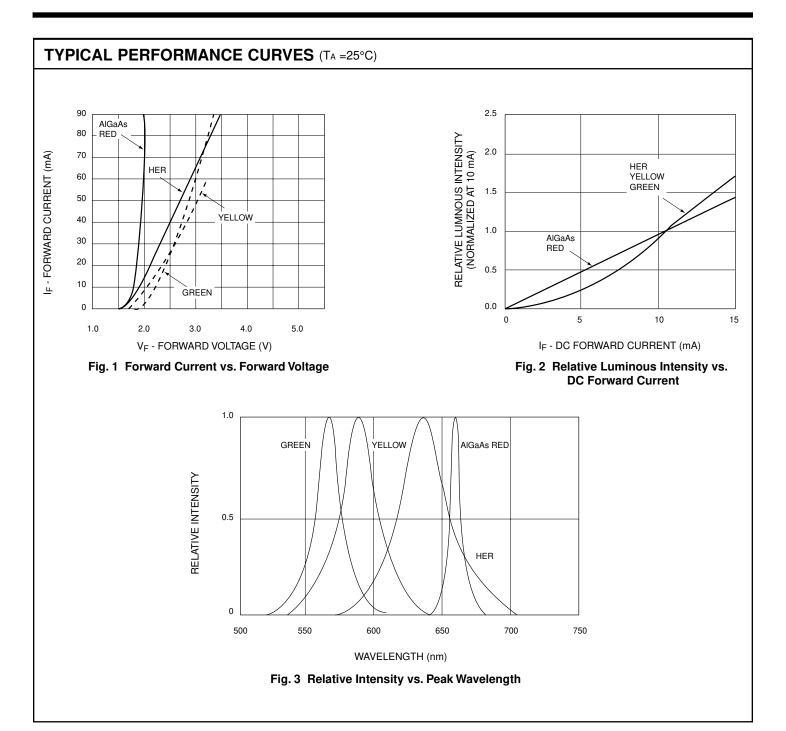
SUBMINIATURE T-3/4 LED DIFFUSED and CLEAR LAMPS

ELECTRICAL / OPTICAL CHARACTERISTICS (TA =25°C)							
Part Number QTLP-	MV6700A	MV6300A	MV6400A	HLMP-Q150A	Condition		
Luminous Intensity (mcd)					I _F = 10mA		
Minimum	1.0	1.0	1.0	1.0*			
Typical	3.0	3.0	3.0	1.8*	*Tested at I _F = 1mA		
Forward Voltage (V)					I _F = 10mA		
Maximum	3.0	3.0	3.0	1.8*			
Typical	1.8	2.0	2.0	1.6*	*Tested at I _F = 1mA		
Peak Wavelength (nm)	635	585	565	660	I _F = 10mA		
Spectral Line Half Width (nm)	40	36	28	20	I _F = 10mA		
Reverse Voltage (V)	5	5	5	5	I _R = 100μA		
Viewing Angle (°)	50	50	50	50	I _F = 10mA		

ELECTRICAL / OPTICAL CHARACTERISTICS (TA =25°C)								
Part Number QTLP-	HLMP-6305A	HLMP-6405A	HLMP-6505A	HLMP-Q105A	Condition			
Luminous Intensity (mcd)					I _F = 10mA			
Minimum	3.0	3.0	3.0	20.0**				
Typical	12.0	12.0	12.0	50.0**	**Tested at I _F = 20mA			
Forward Voltage (V)					I _F = 10mA			
Maximum	3.0	3.0	3.0	2.4**				
Typical	1.8	2.0	2.0	1.8**	**Tested at I _F = 20mA			
Peak Wavelength (nm)	635	585	565	660	I _F = 10mA			
Spectral Line Half Width (nm)	40	36	28	20	I _F = 10mA			
Reverse voltage (V)	5	5	5	5	I _R = 100μA			
Viewing Angle (°)	25	25	25	25	I _F = 10mA			



SUBMINIATURE T-3/4 LED DIFFUSED and CLEAR LAMPS





SUBMINIATURE T-3/4 LED DIFFUSED and CLEAR LAMPS OPTIONAL CONFIGURATIONS

GULLWING LEAD CONFIGURATION .087 (2.2) .079 (2.0) ANODE CATHODE .091 (2.3) .083 (2.1) .024 (.6) .020 (.5) .016 (.4) .012 (.3) .154 (3.90) .148 (3.75) .078 (1.9) .063 (1.6) .058 (1.48) .010 (.26) .050 (1.28) .115 (2.92) .002 (.06) .099 (2.52) .039 (1.0) .033 (.82) .016 (.4) .000 (.00) .028(.7).008 (.2)

FEATURES

- · Available in Gullwing, Yoke and Z-bend lead formings
- · Compatible with automatic placement equipment
- · Compatible with vapor phase reflow soldering processes
- · Long life solid state reliability
- · Reel and tape or bulk packaging available

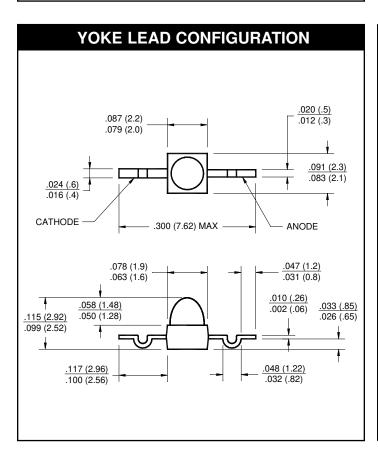
DESCRIPTION

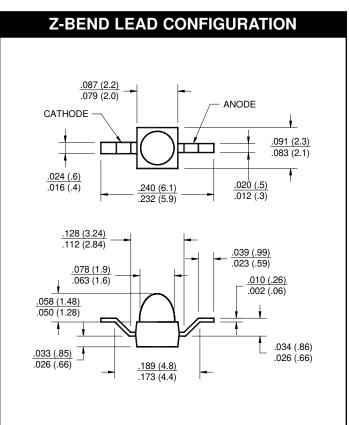
These subminiature solid state lamps are transfer molded in an axial lead package. They are available in yellow, green, high efficiency red and AlGaAs red in both diffused and water clear lens.

Automatic placement equipment can be used to mount the LEDs on the PC board. The lamps can be mounted using either batch or in line vapor phase reflow solder processes.

NOTES:

ALL DIMENSIONS ARE IN INCHES (mm)







SUBMINIATURE T-3/4 LED DIFFUSED and CLEAR LAMPS

DISCLAIMER

FAIRCHILD SEMICONDUCTOR RESERVES THE THE RIGHT TO MAKE CHANGES WITHOUT FURTHER NOTICE TO ANY PRODUCTS HEREIN TO IMPROVE RELIABILITY, FUNCTION OR DESIGN. FAIRCHILD DOES NOT ASSUME ANY LIABILITY ARISING OUT OF THE APPLICATION OR USE OF ANY PRODUCT OR CIRCUIT DESCRIBED HEREIN; NEITHER DOES IT CONVEY ANY LICENSE UNDER ITS PATENT RIGHTS, NOR THE RIGHTS OF OTHERS.

LIFE SUPPORT POLICY

FAIRCHILD'S PRODUCTS ARE NOT AUTHORIZED FOR USE AS CRITICAL COMPONENTS IN LIFE SUPPORT DEVICES OR SYSTEMS WITHOUT THE EXPRESS WRITTEN APPROVAL OF THE PRESIDENT OF FAIRCHILD SEMICONDUCTOR CORPORATION. As used herein:

- Life support devices or systems are devices or systems which, (a) are intended for surgical implant into the body,or (b) support or sustain life, and (c) whose failure to perform when properly used in accordance with instructions for use provided in labeling, can be reasonably expected to result in a significant injury of the user.
- A critical component in any component of a life support device or system whose failure to perform can be reasonably expected to cause the failure of the life support device or system, or to affect its safety or effectiveness.