

Chipsmall Limited consists of a professional team with an average of over 10 year of expertise in the distribution of electronic components. Based in Hongkong, we have already established firm and mutual-benefit business relationships with customers from, Europe, America and south Asia, supplying obsolete and hard-to-find components to meet their specific needs.

With the principle of "Quality Parts, Customers Priority, Honest Operation, and Considerate Service", our business mainly focus on the distribution of electronic components. Line cards we deal with include Microchip, ALPS, ROHM, Xilinx, Pulse, ON, Everlight and Freescale. Main products comprise IC, Modules, Potentiometer, IC Socket, Relay, Connector. Our parts cover such applications as commercial, industrial, and automotives areas.

We are looking forward to setting up business relationship with you and hope to provide you with the best service and solution. Let us make a better world for our industry!



# Contact us

Tel: +86-755-8981 8866 Fax: +86-755-8427 6832

Email & Skype: info@chipsmall.com Web: www.chipsmall.com

Address: A1208, Overseas Decoration Building, #122 Zhenhua RD., Futian, Shenzhen, China







### **Transmissive Optoschmitt Sensor**

#### **FEATURES**

- · Direct TTL interface
- · Accurate position sensing
- · Four mounting configurations
- Buffer or inverting logic available
- Choice of detector aperture
- 0.125 in.(3.18 mm) slot width

#### **DESCRIPTION**

The HOA096X/097X series consists of an infrared emitting diode facing an Optoschmitt detector encased in a black thermoplastic housing. Detector switching takes place whenever an opaque object passes through the slot between emitter and detector. The photodetector consists of a photodiode, amplifier, voltage regulator, Schmitt trigger and an NPN output transistor with 10  $k\Omega$  (nominal) pull-up resistor. The user can choose from available options: (1) detector aperture size, (2) mounting tab configuration, and (3) housing material.

The HOA096X series utilizes an IR transmissive polysulfone housing which features smooth optical faces without external aperture openings; this feature is desirable when aperture blockage from airborne contaminants is a possibility. The HOA097X series employs an opaque polysulfone housing with aperture openings for use in applications where maximum rejection of ambient light is important and in situations in which maximum position resolution is desired. The HOA096X/097X series employs plastic molded components. For additional component information see SEP8506 and SDP8600.

Housing material is polysulfone. Housings are soluble in chlorinated hydrocarbons and ketones. Recommended cleaning agents are methanol and isopropanol.

#### Device Polarity:

Buffer - Output is LO when optical path is blocked. Inverter - Output is HI when optical path is blocked.

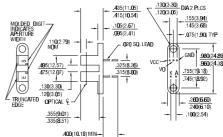
To specify the complete product characteristics, see PART NUMBER GUIDE.



#### **OUTLINE DIMENSIONS** in inches (mm)

3 plc decimals ±0.010(0.25) 2 plc decimals ±0.020(0.51)

#### Package T



DIM 066a cdr

#### Packages N/P/L PACKAGE N PACKAGE P PACKAGE L .435(11.05) .495(12.57) .737(18.72) .415(10.54) .475(12.07) .717(18.21) .737(18.72)

.435(11.05)

.415(10.54)

.415(10.54) DIM\_41b.ds4

.435(11.05)

Honeywell

Honeywell reserves the right to make changes in order to improve design and supply the best products possible.

.717(18.21)

### **Transmissive Optoschmitt Sensor**

#### ELECTRICAL CHARACTERISTICS (25°C unless otherwise noted)

PARAMETER	SYMBOL	MIN	TYP	MAX	UNITS	TEST CONDITIONS
IR EMITTER						
Forward Voltage	VF			1.6	V	I <sub>F</sub> =20 mA
Reverse Leakage Current	I <sub>R</sub>			10	μΑ	V <sub>R</sub> =3 V
DETECTOR						
Operating Supply Voltage	Vcc	4.5		10	V	
Low Level Supply Current	IccL	4.0		12	mA	Vcc=5 V
Low Level Supply Current		5.0		15		Vcc=12 V
High Level Supply Current	Іссн	2.0		10	mA	Vcc=5 V
High Level Supply Current		3.0		12		Vcc=12 V
Low Level Output Voltage	Vol				V	loL=12.8 mA
HOA0961/0971				0.4		I <sub>F</sub> =0 mA
HOA0963/0973				0.4		I <sub>F</sub> =20 mA
High Level Output Voltage	Voн				V	Іон=0
HOA0961/0971		2.4				I <sub>F</sub> =20 mA
HOA0963/0973		2.4				I <sub>F</sub> =0 mA
Hysteresis (2)	HYST		10		%	
Propagation Delay, Low-High	tpLH		5		μs	Vcc=5 V, I <sub>F</sub> =20 mA
Propagation Delay, High-Low	t <sub>PHL</sub>		5		μs	Vcc=5 V, I <sub>F</sub> =20 mA
Rise Time	t <sub>r</sub>		60		ns	R <sub>L</sub> =390 $\Omega$ , C <sub>L</sub> =50 pF
Fall Time	t <sub>f</sub>		15		ns	R <sub>L</sub> =390 Ω, C <sub>L</sub> =50 pF
COUPLED CHARACTERISTICS						
IRED Trigger Current	IFT				mA	Vcc=5 V
All Series				20		

#### **ABSOLUTE MAXIMUM RATINGS**

(25°C Free-Air Temperature unless otherwise noted)

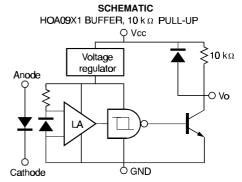
Operating Temperature Range -40°C to 70°C -40°C to 85°C Storage Temperature Range Soldering Temperature (5 sec) 240°C

IR EMITTER

Power Dissipation 100 mW (1) Reverse Voltage 3 V Continuous Forward Current 50 mA **DETECTOR** 

12 V (2) Supply Voltage Output Sink Current 18 mA **Duration of Output** 

Short to V<sub>CC</sub> or Ground



Honeywell reserves the right to make changes in order to improve design and supply the best products possible. Honeywell

1.0 sec.

Notes
1. It is recommended that a bypass capacitor, 0.1 µF typical, be added between V<sub>CC</sub> and GND near the device in order to stabilize power supply line.

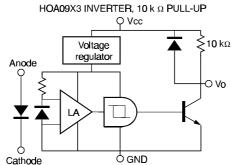
2. Hysteresis is defined as the difference between the operating and release threshold intensities, expressed as a percentage of the

operate threshold intensity.

### **Transmissive Optoschmitt Sensor**

#### **SCHEMATIC**

SCH\_029.cdr



SWITCHING WAVEFORM FOR INVERTERS

cir 011.cdr

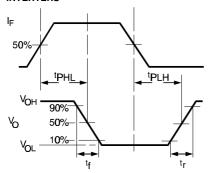
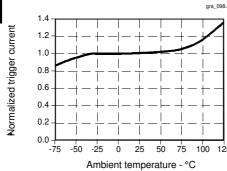


Fig. 2 IRED Trigger Current vs Temperature



All Performance Curves Show Typical Values

#### SWITCHING WAVEFORM FOR BUFFERS

cir\_013.cdr

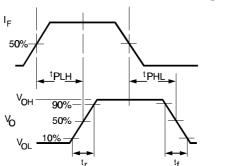
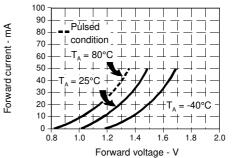


Fig. 1 IRED Forward Bias Characteristics

gra\_073.ds4



358

### **Transmissive Optoschmitt Sensor**

#### PART NUMBER GUIDE **HOA09XX-XXX** Housing Material Aperture Width In Front Of Detector 6 = Polysulfone, IR transmissive 1 = 0.010 in. (0.25 mm) 7 = Polysulfone, opaque 5 = **0.0**50 in. (1.27 mm) Aperture length Is 0.060 In. (1.52 mm) Output Configuration Aperture Width In Front Of IRED 1 = Buffer, output high with light on 5 = 0.050 in. (1.27 mm) Aperture length is 0.060 in. (1.52 mm) 3 = Inverter, output low with light on Aparticle length is 0.000 in (1.32 min) Mounting Configuration L = Single mounting tab, emitter side N = No mounting tabs P = Single mounting tab, detector side T = Two mounting tabs