

Chipsmall Limited consists of a professional team with an average of over 10 year of expertise in the distribution of electronic components. Based in Hongkong, we have already established firm and mutual-benefit business relationships with customers from, Europe, America and south Asia, supplying obsolete and hard-to-find components to meet their specific needs.

With the principle of "Quality Parts, Customers Priority, Honest Operation, and Considerate Service", our business mainly focus on the distribution of electronic components. Line cards we deal with include Microchip, ALPS, ROHM, Xilinx, Pulse, ON, Everlight and Freescale. Main products comprise IC, Modules, Potentiometer, IC Socket, Relay, Connector. Our parts cover such applications as commercial, industrial, and automotives areas.

We are looking forward to setting up business relationship with you and hope to provide you with the best service and solution. Let us make a better world for our industry!



Contact us

Tel: +86-755-8981 8866 Fax: +86-755-8427 6832

Email & Skype: info@chipsmall.com Web: www.chipsmall.com

Address: A1208, Overseas Decoration Building, #122 Zhenhua RD., Futian, Shenzhen, China








HOA7720/7730

Connectorized Transmissive Optoschmitt Sensor

FEATURES

- · Direct TTL interface
- No interface circuits required
- Inverting logic
- Two device output options
- · High resolution
- 0.118 in.(3.00 mm) slot width



DESCRIPTION

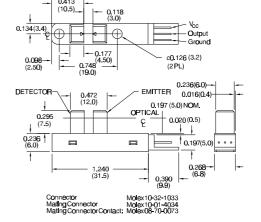
The HOA7720/7730 Series consists of an infrared emitting diode facing an Optoschmitt detector encased in a black thermoplastic housing. The photodetector consists of a photodiode, amplifier, voltage regulator and Schmitt trigger with two output configurations. The user can choose from available options of totem pole (HOA7720-M22) or open collector (HOA7730-M22) output. The totem pole output is well suited for applications which require fast transition times. The open collector allows the output of the sensor to interface with circuit elements driven by supply voltages other than Vcc supply. The inverting logic provides a high output when the optical path is interrupted, and a low output when the path is clear. The infrared emitting diode is biased internally eliminating the need for any external circuitry. Interconnection is simplified through the use of an integral Molex three pin connector.

Both emitter and detector have a 0.020 in.(.508 mm) x 0.070 in.(1.78 mm) vertical aperture. The narrow aperture is ideal for use in applications in which maximum rejection of ambient light is important, and maximum position resolution is desired. The HOA7720/7730 series employ plastic molded components. For additional component information see SEP8506, SDP8014 and SDP8314.

Housing material is opaque polycarbonate. Housings are soluble in chlorinated hydrocarbons and ketones. Recommended cleaning agents are methanol and isopropanol.

OUTLINE DIMENSIONS in inches (mm)

Tolerance 3 plc decimals ±0.010(0.25) 2 plc decimals ±0.020(0.51)



DIM_073.ds4



Honeywell

Honeywell reserves the right to make changes in order to improve design and supply the best products possible.

HOA7720-M22

Connectorized Transmissive Optoschmitt Sensor Totem-Pole Output

ELECTRICAL CHARACTERISTICS (-40°C to +70°C unless otherwise noted)

PARAMETER	SYMBOL	MIN	TYP	MAX	UNITS	TEST CONDITIONS
Operating Supply Voltage	Vcc	4.5		5.5	V	T _A =25°C
Supply Current	Icc			40	mA	Vcc=5.5 V
Low Level Output Voltage	Vol			0.4	V	Vcc=4.5 V, IoL=12.8 mA
High Level Output Voltage	Voн	2.4			V	Vcc=4.5 V, Iон=-800 µA (2)
Short Circuit Output Current	los	-20		-100	mA	Vcc=5.25 V, Output=GND
Hysteresis (3)	HYST		50		%	
Propagation Delay, Low-High, High-Low	t _{PLH} , t _{PHL}		5		μs	Vcc=5 V
Output Rise Time, Output Fall Time	t _r , t _f		70		ns	RL=8 TTL Loads

- Notes

 1. It is recommended that a bypass capacitor, 0.1 µF typical, be added between V_{CC} and GND near the device in order to stabilize power supply line.

 2. Output is HI when the optical path is interrupted.

 3. Hysteresis is defined as the difference between the operating and release threshold intensities, expressed as a percentage of the
- operate threshold intensity.

ABSOLUTE MAXIMUM RATINGS

(25°C Free-Air Temperature unless otherwise noted)

Operating Temperature Range -40°C to 70°C Storage Temperature Range -40°C to 85°C Power Dissipation 220 mW Supply Voltage 5.5 V Supply Current 40 mA Low Level Output Current 12.8 mA

Duration of Output

Short to V_{CC} or Ground 1.0 sec

HOA7730-M22

Connectorized Transmissive Optoschmitt Sensor Open-Collector Output

ELECTRICAL CHARACTERISTICS (-40°C to +70°C unless otherwise noted)

PARAMETER	SYMBOL	MIN	TYP	MAX	UNITS	TEST CONDITIONS
Operating Supply Voltage	Vcc	4.5		5.5	V	T _A =25°C
Supply Current	lcc			40	mA	Vcc=5.5 V
Low Level Output Voltage	Vol			0.4	V	Vcc=4.5 V, loL=12.8 mA
High Level Output Current	Іон			100	μΑ	Vcc=5.5 V Voн=28 V
Hysteresis (3)	HYST		50		%	
Propagation Delay, Low-High, High-Low	t _{PLH} , t _{PHL}		5		μs	Vcc=5 V
Output Rise Time, Output Fall Time	t _r , t _f		70		ns	RL=8 TTL Loads

- Notes
 1. It is recommended that a bypass capacitor, 0.1 µF typical, be added between V_{CC} and GND near the device in order to stabilize power supply line.
 2. Output is HI when the optical path is interrupted.
 3. Hysteresis is defined as the difference between the operating and release threshold intensities, expressed as a percentage of the
- operate threshold intensity.

ABSOLUTE MAXIMUM RATINGS

(25°C Free-Air Temperature unless otherwise noted)

Operating Temperature Range -40°C to 70°C Storage Temperature Range -40°C to 85°C Power Dissipation 220 mW Supply Voltage 5.5 V Supply Current 40 mA Low Level Output Current 12.8 mA **Duration of Output**

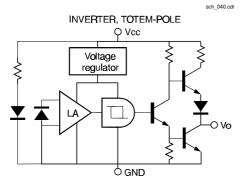
Short to V_{CC} or Ground 1.0 sec. Applied Output Voltage 35 V

HOA7720/7730

Connectorized Transmissive Optoschmitt Sensor

cir_011.cdr

SCHEMATICS FOR HOA7720/7730



SWITCHING WAVEFORM FOR INVERTERS

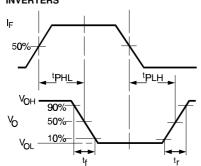
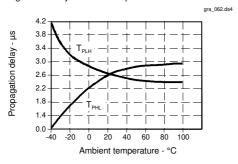


Fig. 2 Delay Time vs Temperature



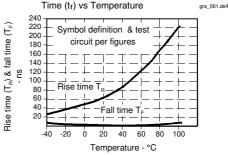
INVERTER, OPEN-COLLECTOR

Voltage
regulator

Volvo

GND

Fig. 1 Output Rise Time (t_r) and Output Fall Time (t_f) vs Temperature



All Performance Curves Show Typical Values