

Chipsmall Limited consists of a professional team with an average of over 10 year of expertise in the distribution of electronic components. Based in Hongkong, we have already established firm and mutual-benefit business relationships with customers from, Europe, America and south Asia, supplying obsolete and hard-to-find components to meet their specific needs.

With the principle of "Quality Parts, Customers Priority, Honest Operation, and Considerate Service", our business mainly focus on the distribution of electronic components. Line cards we deal with include Microchip, ALPS, ROHM, Xilinx, Pulse, ON, Everlight and Freescale. Main products comprise IC, Modules, Potentiometer, IC Socket, Relay, Connector. Our parts cover such applications as commercial, industrial, and automotives areas.

We are looking forward to setting up business relationship with you and hope to provide you with the best service and solution. Let us make a better world for our industry!



Contact us

Tel: +86-755-8981 8866 Fax: +86-755-8427 6832

Email & Skype: info@chipsmall.com Web: www.chipsmall.com

Address: A1208, Overseas Decoration Building, #122 Zhenhua RD., Futian, Shenzhen, China








Honeywell

Fibre Optic Components Single Fibre Duplex Modules

HOD1340-312/GBA HOD2135-142/GBA

Features

- Full duplex over single fibre
- DC to 25MHz link bandwidth
- 2km+ link budget
- 40dB isolation
- Close mount ST housing
- Other options available



Description

The Honeywell HOD-XXXX series of dual wavelength 'Fibre Duplexers' allow communication over a single optical fibre link. Applications include full duplex data transmission, multiplexing two signals to a single fibre, LED coupled power measurements and reflected power measurements, depending upon the configuration of the duplexer.

The HOD2135-142/GBA comprises a 1300nm LED and an 850nm PIN Diode and its corresponding part, HOD1340-312/GBA, comprises an 850nm LED and a 1300nm PIN Diode. The pair facilitate full duplex communication over a single fibre and are designed to be used where a dual fibre solution is not possible or economical. Alternatively the duplexer can be used to double the capacity of an existing system.

Each part consists of an on-axis port and an off-axis port loaded with the appropriate components, these are then coupled to the single fibre via integral lenses and a 3dB wavelength differentiating mirror within the duplexer body. In this configuration the two pairs of components can communicate in opposing directions simultaneously and independently of each other. Links of 2km+ are possible with this duplexer pair depending upon the receiver circuitry used. The duplexer housing is a special low profile design, being the same width as a standard ST for close mounting, the component ports are positioned to the rear and underside of the housing.

Other standard options are available on request. These include two LEDs in one duplexer for single fibre multiplexing, PIN+Preamp receivers, VCSEL emitters or any other preferred components. Housing options include SC or FC/PC optical ports or a low profile ST housing the same height as a standard ST.

HOD2135-142/GBA Duplexer : 1300nm Transmit, 850nm Receive. Electro-Optical Specifications.

1300nm LED (All tests made at 25°C unless otherwise specified)

Parameter	Symbol	Min.	Typ.	Max.	Units	Test Conditions
Fibre Coupled Power	P_{OC}	12	28		μW	$I_F = 100 \text{mA}$
		-19.0	-17.0		dBm	50/125μm fibre
Forward Voltage	$V_{\rm F}$		1.4	1.7	V	$I_F = 100 \text{mA}$
Reverse Voltage	V_R			2.0		$I_R = 2\mu A$
Peak Wavelength	λр	1290		1350	nm	$I_F = 100 \text{mA DC}$
Spectral Bandwidth	Δλ			170	nm	$I_F = 100 \text{mA DC}$
Response Time						
10-90%	t _r		2.5	4	ns	$I_F = 100 \text{mA}, 50\% \text{ Duty}$
90-10%	$t_{ m f}$		2.5	4		Cycle, f=12.5MHz
Analogue Bandwidth	BWE		115		MHz	$I_F = 100 \text{mA}$
Po Temperature Coefficient	$\Delta P_{O}/\Delta T$		-0.03		dB/°C	$I_F = 100 \text{mA}$
Capacitance	С		15	50	pF	$V_F = 0V$, $f = 1MHz$

850nm PIN Diode (All tests made at 25°C unless otherwise specified)

Parameter	Symbol	Min.	Typ.	Max.	Units	Test Conditions
Flux Responsivity	R	0.40	0.45		A/W	$\lambda = 850$ nm
Dark Current	I_D		0.05	2.0	nA	$V_R = 5V, f = 1MHz$
Reverse Breakdown Voltage	BVR	110	250		V	$I_R = 5V$
Response Time 10-90%	t_R		17.0	30.0	ns	$V_R = 5V$
Capacitance	С		2.1		pF	$V_R = 5V, f = 1MHz$
Isolation	I_{CX}		40		dB	$I_F (LED) = 100 \text{mA DC}$

Absolute Maximum Ratings

Storage Temperature -40 to +100°C
Operating Temperature -40 to +85°C
Lead Solder Temperature 260°C, 10s
Continuous Forward Current
Reverse Voltage 2V (LED)

The inherent design of this component causes it to be sensitive to electrostatic discharge (ESD). To prevent ESD-induced damage and/or degradation to equipment, take normal ESD precautions when handling this product.

HOD1340-312/GBA Duplexer : 850nm Transmit, 1300nm Receive. Electro-Optical Specifications.

850nm LED (All tests made at 25°C unless otherwise specified)

Parameter	Symbol	Min.	Typ.	Max.	Units	Test Conditions
Fibre Coupled Power	P _{OC}	20	30		μW	$I_F = 100 \text{mA}$
		-17.0	-15.0		dBm	50/125μm fibre
Forward Voltage	V_{F}		1.70	2.00	V	$I_F = 100 \text{mA}$
Reverse Voltage	BVR	1.0	5.0		V	$I_R = 10\mu A$
Peak Wavelength	λр		850		nm	$I_F = 100 \text{mA DC}$
Spectral Bandwidth	Δλ		50		nm	$I_F = 100 \text{mA DC}$
Response Time						
-40 <t<+100°c, 10-90%<="" td=""><td>$t_{\rm r}$</td><td></td><td>6</td><td>9</td><td>ns</td><td>1V prebias, 100mA peak</td></t<+100°c,>	$t_{\rm r}$		6	9	ns	1V prebias, 100mA peak
-40 <t<+100°c, 90-10%<="" td=""><td>t_{f}</td><td></td><td>8</td><td>11</td><td></td><td></td></t<+100°c,>	t_{f}		8	11		
Analogue Bandwidth	BWE		85		MHz	$I_F = 100 \text{mA}$
Po Temperature Coefficient	$\Delta P_{\rm O}/\Delta T$		-0.019		dB/°C	$I_F = 100 \text{mA}$
Capacitance	С		70		pF	$V_F = 0V$, $f = 1MHz$
Thermal Resistance			250		°C/W	Heatsinked

1300nm PIN Diode (All tests made at 25°C unless otherwise specified)

Parameter	Symbol	Min.	Typ.	Max.	Units	Test Conditions
Flux Responsivity	R	0.50	0.55		A/W	$\lambda = 1300$ nm
Dark Current	I_D		2.0	5.0	nA	$V_R = 5V, f = 1MHz$
Response Time						
10 - 90%	$t_{\rm r}$			1	ns	$\lambda = 1300$ nm
90 - 10%	t_{f}			1		
Cut Off Frequency	F_C		1500		MHz	$V_R = 5V, R_L = 50\Omega$
Capacitance	С		1.5	1.7	pF	$V_R = 5V, f = 1MHz$
Max. Reverse Voltage	V _{Rmax}			20	V	
Isolation	I_{CX}		40		dB	$I_F(LED) = 100 \text{mA DC}$

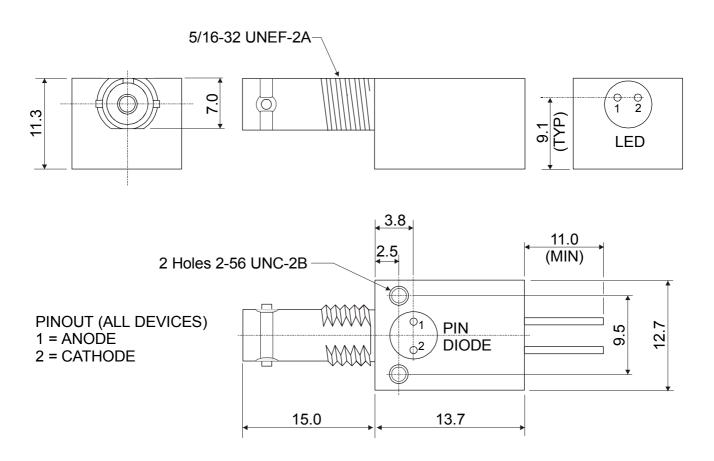
Absolute Maximum Ratings

Storage Temperature
Operating Temperature
Lead Solder Temperature
Continuous Forward Current
Reverse Voltage

-40 to +100°C
-40 to +85°C
260°C, 10s
100mA (LED)
1V @ 10µA (LED)

The inherent design of this component causes it to be sensitive to electrostatic discharge (ESD). To prevent ESD-induced damage and/or degradation to equipment, take normal ESD precautions when handling this product.

Duplexer Block Mechanical Dimensions & Device Pin-out



SALES AND SERVICE

Honeywell serves its customers through a world-wide network of sales offices and distributors. For application assistance, current specifications, pricing or name of the nearest Authorised Distributor, contact a nearby sales office or call:

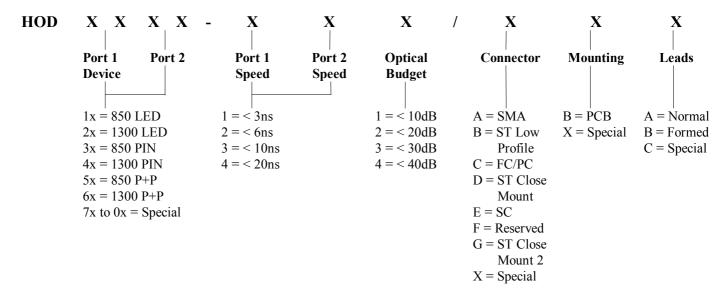
00 - 44 -1189 819 511 UK 1-800-367-6786 USA & Canada 1-214-470-4271 International

INTERNET

http://www.honeywell.sensing.com info@micro.honeywell.com

Ordering Information - Duplexer Part Numbering Scheme

The Duplexer design supports any combination of LED, Laser, PIN Diode or PIN+Preamp. The following table details the Duplexer part numbering scheme. Please contact Optoelectronics Sales on 01189 819511 to discuss any requirements not detailed in this data sheet.



For example: HOD1340-312/GBA defines:-

850 LED in Port 1 (on axis)
1300 PIN in Port 2 (perpendicular axis)
LED < 10ns Rise/Fall Time
PIN < 3ns Rise/Fall Time
<20dB link budget when used with corresponding duplexer

Close Mount (Low profile), PCB housing, unformed leads

Specifications may change at anytime and without notice. The information we supply is believed to be accurate and reliable as of this printing. However, we assume no responsibility for its use. While we provide application assistance, personally and through our literature, it is up to the customer to determine The suitability of the product in the application.

Honeywell

Honeywell Control Systems
Optolectronics Division
Zodiac House, Calleva Park
Aldermaston, Berkshire
RG7 8HW

MICRO SWITCH Honeywell Inc. Optoelectronics Facility 830 East Arapaho Road Richardson, Texas 75081



Solutions for your World