

Chipsmall Limited consists of a professional team with an average of over 10 year of expertise in the distribution of electronic components. Based in Hongkong, we have already established firm and mutual-benefit business relationships with customers from, Europe, America and south Asia, supplying obsolete and hard-to-find components to meet their specific needs.

With the principle of "Quality Parts, Customers Priority, Honest Operation, and Considerate Service", our business mainly focus on the distribution of electronic components. Line cards we deal with include Microchip, ALPS, ROHM, Xilinx, Pulse, ON, Everlight and Freescale. Main products comprise IC, Modules, Potentiometer, IC Socket, Relay, Connector. Our parts cover such applications as commercial, industrial, and automotives areas.

We are looking forward to setting up business relationship with you and hope to provide you with the best service and solution. Let us make a better world for our industry!



Contact us

Tel: +86-755-8981 8866 Fax: +86-755-8427 6832

Email & Skype: info@chipsmall.com Web: www.chipsmall.com

Address: A1208, Overseas Decoration Building, #122 Zhenhua RD., Futian, Shenzhen, China









High Efficient Surface Mount Rectifiers

FEATURES

- Glass passivated junction chip
- Ideal for automated placement
- Low profile package
- Low power loss, high efficiency
- Fast switching for high efficiency
- Moisture sensitivity level: level 1, per J-STD-020
- Compliant to RoHS Directive 2011/65/EU and in accordance to WEEE 2002/96/EC
- Halogen-free according to IEC 61249-2-21 definition







MECHANICAL DATA

Case: Sub SMA Sub SMA

Molding compound, UL flammability classification rating 94V-0

Base P/N with suffix "G" on packing code - green compound (halogen-free)

Base P/N with prefix "H" on packing code - AEC-Q101 qualified **Terminal:** Matte tin plated leads, solderable per JESD22-B102

Meet JESD 201 class 1A whisker test

with prefix "H" on packing code meet JESD 201 class 2 whisker test

Polarity: Indicated by cathode band **Weight:** 0.019 g (approximately)

MAXIMUM RATINGS AND ELECTRICAL CHARACTERISTICS (T _A =25℃ unless otherwise noted)										
PARAMETER	SYMBOL	HS	HS	HS	HS	HS	HS	HS	HS	UNIT
FARAWLIER	31 WBOL	1AL	1BL	1DL	1FL	1GL	1JL	1KL	1ML	
Marking code		HAL	HBL	HDL	HFL	HGL	HJL	HKL	HML	
Maximum repetitive peak reverse voltage	V_{RRM}	50	100	200	300	400	600	800	1000	V
Maximum RMS voltage	V_{RMS}	35	70	140	210	280	420	560	700	V
Maximum DC blocking voltage	V_{DC}	50	100	200	300	400	600	800	1000	V
Maximum average forward rectified current	I _{F(AV)}		1			Α				
Peak forward surge current, 8.3 ms single half sine-wave superimposed on rated load	I _{FSM}	30			Α					
Maximum instantaneous forward voltage (Note 1) @ 1 A	V _F	0.95 1.3 1.7			1.7		V			
Maximum reverse current @ rated VR T_J =25 $^{\circ}$ C T_J =125 $^{\circ}$ C	I _R	5 150			μΑ					
Typical junction capacitance (Note 2)	Cj	20 15			pF					
Maximum reverse recovery time (Note 3)	Trr	50 75				ns				
Typical thermal resistance	$R_{\theta jA}$	100					°C/W			
Operating junction temperature range	T _J	- 55 to +150			οС					
Storage temperature range	T _{STG}	- 55 to +150			оС					

Note 1: Pulse test with PW=300 μ s, 1% duty cycle

Note 2: Measured at 1 MHz and Applied VR=4.0 Volts.

Note 3: Reverse Recovery Test Conditions: I_F =0.5A, I_R =1.0A, I_{RR} =0.25A





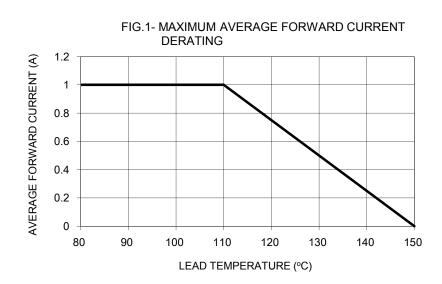
ORDERING	INFORMATION				
PART NO.	AEC-Q101	PACKING CODE	GREEN COMPOUND	PACKAGE	PACKING
	QUALIFIED		CODE		
		RU		Sub SMA	1,800 / 7" Plastic reel (8mm tape)
		RV		Sub SMA	3,000 / 7" Plastic reel (8mm tape)
		RT	Suffix "G"	Sub SMA	7,500 / 13" Paper reel (8mm tape)
		MT		Sub SMA	7,500 / 13" Plastic reel (8mm tape)
	Prefix "H"	RQ		Sub SMA	10,000 / 13" Paper reel (8mm tape)
HS1xL		MQ		Sub SMA	10,000 / 13" Plastic reel (8mm tape)
(Note 1)		R3		Sub SMA	1,800 / 7" Plastic reel (12mm tape)
		RF		Sub SMA	3,000 / 7" Plastic reel (12mm tape)
		R2		Sub SMA	7,500 / 13" Paper reel (12mm tape)
		M2		Sub SMA	7,500 / 13" Plastic reel (12mm tape)
		RH		Sub SMA	10,000 / 13" Paper reel (12mm tape)
		MH		Sub SMA	10,000 / 13" Plastic reel (12mm tape)

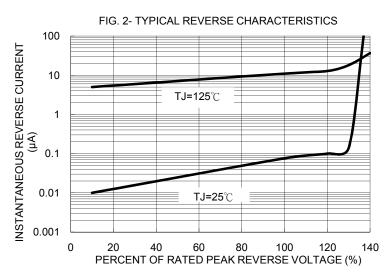
Note 1: "x" defines voltage from 50V (HS1AL) to 1000V (HS1ML)

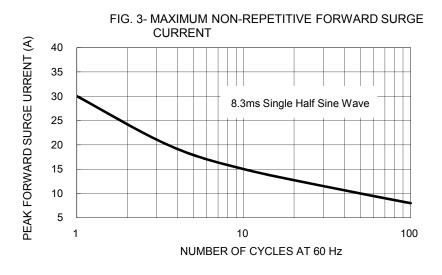
EXAMPLE						
PREFERRED P/N	PART NO.	AEC-Q101 QUALIFIED	PACKING CODE	GREEN COMPOUND CODE	DESCRIPTION	
HS1JL RU	HS1JL		RU			
HS1JL RUG	HS1JL		RU	G	Green compound	
HS1JLHRU	HS1JL	Н	RU		AEC-Q101 qualified	

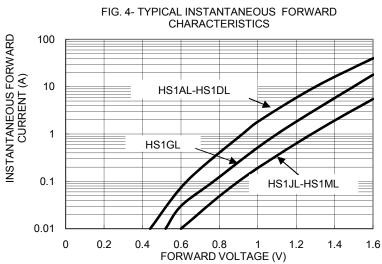
RATINGS AND CHARACTERISTICS CURVES

(TA=25°C unless otherwise noted)











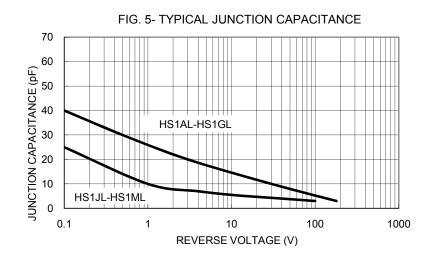
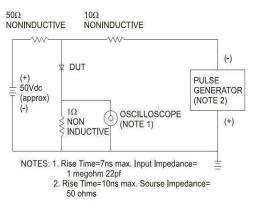
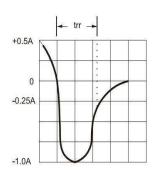
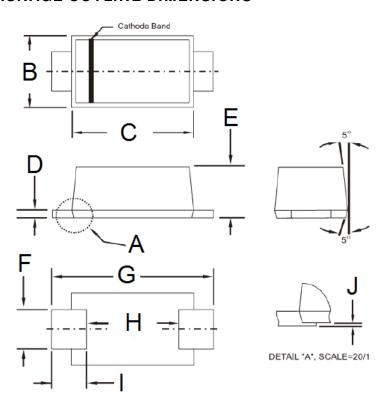


FIG.6- REVERSE RECOVERY TIME CHARACTERISTIC AND TEST CIRCUIT DIAGRAM



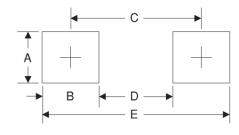


PACKAGE OUTLINE DIMENSIONS



DIM.	Unit	(mm)	Unit (inch)		
DIIVI.	Min	Max	Min	Max	
В	1.70	1.90	0.067	0.075	
С	2.70	2.90	0.106	0.114	
D	0.16	0.30	0.006	0.012	
Е	1.23	1.43	0.048	0.056	
F	0.80	1.20	0.031	0.047	
G	3.40	3.80	0.134	0.150	
Н	2.45	2.60	0.096	0.102	
I	0.35	0.85	0.014	0.033	
J	0.00	0.10	0.000	0.004	

SUGGESTED PAD LAYOUT



Symbol	Unit (mm)	Unit (inch)
Α	1.4	0.055
В	1.2	0.047
С	3.1	0.122
D	1.9	0.075
E	4.3	0.169

MARKING DIAGRAM



P/N = Marking Code G = Green Compound

YW = Date Code

F = Factory Code





Notice

Specifications of the products displayed herein are subject to change without notice. TSC or anyone on its behalf, assumes no responsibility or liability for any errors inaccuracies.

Information contained herein is intended to provide a product description only. No license, express or implied,to any intellectual property rights is granted by this document. Except as provided in TSC's terms and conditions of sale for such products, TSC assumes no liability whatsoever, and disclaims any express or implied warranty, relating to sale and/or use of TSC products including liability or warranties relating to fitness for a particular purpose, merchantability, or infringement of any patent, copyright, or other intellectual property right.

The products shown herein are not designed for use in medical, life-saving, or life-sustaining applications. Customers using or seling these products for use in such applications do so at their own risk and agree to fully indemnify TSC for any damages resulting from such improper use or sale.

Document Number: DS_D1405079 Version: B14