

Chipsmall Limited consists of a professional team with an average of over 10 year of expertise in the distribution of electronic components. Based in Hongkong, we have already established firm and mutual-benefit business relationships with customers from, Europe, America and south Asia, supplying obsolete and hard-to-find components to meet their specific needs.

With the principle of "Quality Parts, Customers Priority, Honest Operation, and Considerate Service", our business mainly focus on the distribution of electronic components. Line cards we deal with include Microchip, ALPS, ROHM, Xilinx, Pulse, ON, Everlight and Freescale. Main products comprise IC, Modules, Potentiometer, IC Socket, Relay, Connector. Our parts cover such applications as commercial, industrial, and automotives areas.

We are looking forward to setting up business relationship with you and hope to provide you with the best service and solution. Let us make a better world for our industry!



Contact us

Tel: +86-755-8981 8866 Fax: +86-755-8427 6832

Email & Skype: info@chipsmall.com Web: www.chipsmall.com

Address: A1208, Overseas Decoration Building, #122 Zhenhua RD., Futian, Shenzhen, China







Proximity Inductive Sensors Increased Operating Distance, Nickel-Plated Brass Housing - Types ICB, M12





- · Sensing distance: 6 to 10 mm
- Quasi-flush or non-flush mountable
- Short or long body versions
- Rated operational voltage (U_b): 10 36 VDC
- Output: DC 200 mA, NPN or PNP
- Normally open or Normally closed
- LED indication for output ON, short-circuit and overload
- Protection: reverse polarity, short circuit, transients
- Cable or M12 plug versions
- According to IEC 60947-5-2

Ordering Key

- Setup indicator
- Laser engraved on front cap, permanently legible
- **CSA** certified for Hazardous Locations



Connection

Type





ICB12S30F06NOM1

Product Description

A family of inductive proximity switches in industrial standard nickel-plated brass housings. They are able to handle applications where very long operating distance is requested.

Output is open collector NPN or PNP transistors. Less machine downtime thanks to lower risk of mechanical damage.

Housing style Housing material Housing size Housing length Thread length **Detection principle** Sensing distance **Output type** Output configuration

Type Selection

Connec- tion	Body style	Rated operating distance S _n	Ordering no. NPN, Normally open	Ordering no. PNP, Normally open	Ordering no. NPN, Normally closed	Ordering no. PNP, Normally closed
Cable	Short	6 mm ¹⁾	ICB12S30F06N0	ICB12S30F06P0	ICB12S30F06NC	ICB12S30F06PC
Cable	Short	10 mm ²⁾	ICB12S30N10N0	ICB12S30N10P0	ICB12S30N10NC	ICB12S30N10PC
Plug	Short	6 mm 1)	ICB12S30F06N0M1	ICB12S30F06P0M1	ICB12S30F06NCM1	ICB12S30F06PCM1
Plug	Short	10 mm ²⁾	ICB12S30N10N0M1	ICB12S30N10P0M1	ICB12S30N10NCM1	ICB12S30N10PCM1
Cable	Long	6 mm 1)	ICB12L50F06N0	ICB12L50F06P0	ICB12L50F06NC	ICB12L50F06PC
Cable	Long	10 mm ²⁾	ICB12L50N10N0	ICB12L50N10P0	ICB12L50N10NC	ICB12L50N10PC
Plug	Long	6 mm 1)	ICB12L50F06N0M1	ICB12L50F06P0M1	ICB12L50F06NCM1	ICB12L50F06PCM1
Plug	Long	10 mm ²⁾	ICB12L50N10N0M1	ICB12L50N10P0M1	ICB12L50N10NCM1	ICB12L50N10PCM1

¹⁾ For quasi-flush mounting in metal

Specifications

Data dan anatian alambana (III)	10 to 00 V/DO (vice to in all)	
Rated operational voltage (U _b)	10 to 36 VDC (ripple incl.)	
Ripple	≤ 10%	
Output current (I _e)	≤ 200 mA @ 50°C (≤ 150 mA @ 50-70°C)	
OFF-state current (I _r)	≤ 50 µA	
No load supply current (I _o)	≤ 15 mA	
Voltage drop (U₀)	Max. 2.5 VDC @ 200 mA	
Protection	Reverse polarity, short-circuit, transients	
Voltage transient	1 kV/0.5 J	
Power ON delay (t _v)	≤ 20 ms	
Operating frequency (f)	≤ 2000 Hz	

Indication for output ON NO version NC version	Activated LED, yellow Target present Target not present	
Indication for short circuit/ overload	LED blinking (f = 2 Hz)	
Assured operating sensing distance (S _a)	$0 \leq S_a \leq 0.81 \text{ x } S_n$	
Effective operating distance (S _r)	$0.9 \times S_n \le S_r \le 1.1 \times S_n$	
Usable operating distance (S _u)	$0.9 \ x \ S_r \le S_u \le 1.1 \ x \ S_r$	
Repeat accuracy (R)	≤ 10%	
Differential travel (H) (Hysteresis)	1 to 20% of sensing dist.	

²⁾ For non-flush mounting in metal

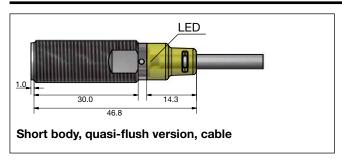


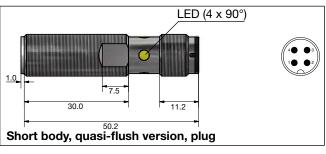
Specifications (cont.)

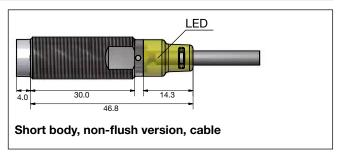
	•
Ambient temperature Operating Storage	-25° to +70°C (-13° to +158°F) -30° to +80°C (-22° to +176°F)
Shock and vibration	IEC 60947-5-2/7.4
Housing material Body Front	Nickel-plated brass Grey thermoplastic polyester
Connection Cable Plug	Ø4.1 x 2 m, 3 x 0.25 mm², grey PVC, oil proof M12 x 1
Degree of protection	IP 67
Weight (cable/nuts included) Cable Plug	Max. 85 g Max. 45 g
Dimensions	See diagrams below
Tightening torque Distance from sensing face from 2 mm to 7 mm > 7 mm	4 Nm 10 Nm
Setup function NO version LED flashing (f=0.67 Hz) LED lights continuously NC version LED flashing (f=0.67 Hz) LED OFF	$\begin{array}{l} 0.8 \; S_n < S_r \leq S_n \\ 0 \leq S_r \leq 0.8 \; S_n \; (*) \\ \\ 0.8 \; S_n < S_r \leq S_n \\ 0 \leq S_r \leq 0.8 \; S_n \; (*) \\ (*): \; \text{safer installation} \end{array}$

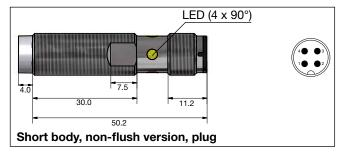
		¥
Approvals	c UL us	(UL508)
Note: The terminal (versionM1) was evaluated. The sui the terminal conne be determined in t application.	s not tability of ector should	As Process Control Equipment for Hazardous Locations Class I, Division 2, Groups A, B, C and D T5, Enclosure Type 4. Ambient temperature Ta: -25° to +60°C
		CCC is not required for products with a maximum operating voltage of ≤ 36 V
EMC protection IEC 61000-4-2 (E	SD)	According to IEC 60947-5-2 8 KV air discharge, 4 KV contact discharge
IEC 61000-4-3		3 V/m
IEC 61000-4-4		2 kV
IEC 61000-4-6		3 V
IEC 61000-4-8		30 A/m
MTTF _d		750 years @ 50°C (122°F)

Dimensions (mm)



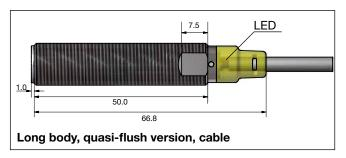


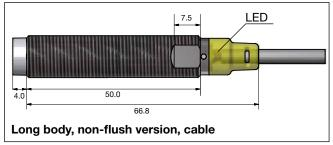


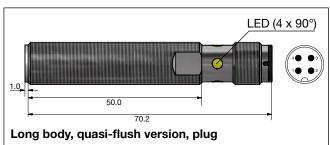


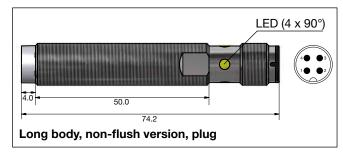


Dimensions (mm) (cont.)





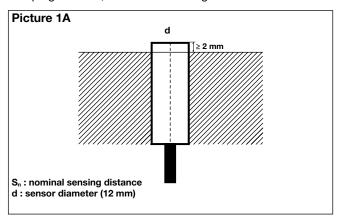


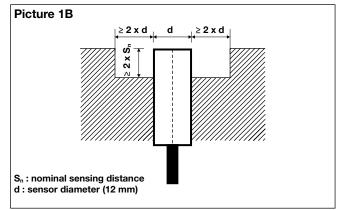


Installation

Quasi-flush mountable proximity switches, when installed in damping material, must be according to Picture 1A.

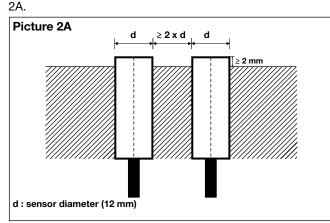
Non-flush mountable proximity switches, when installed in damping material, must be according to Picture 1B.

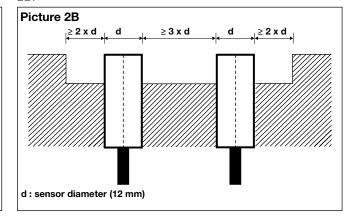




Quasi-flush mountable proximity switches, when installed together in damping material, must be according to Picture

Non-flush mountable proximity switches, when installed together in damping material, must be according to Picture 2B.

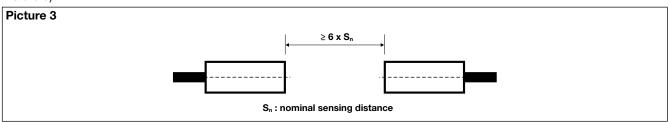




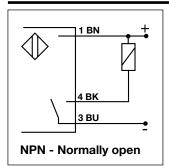


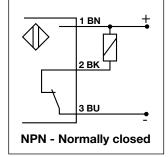
Installation (cont.)

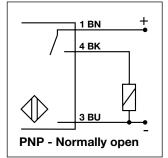
For sensors installed opposite each other, a minimum space of $6 \times S_n$ (the nominal sensing distance) must be observed (See Picture 3).

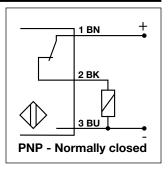


Wiring Diagram





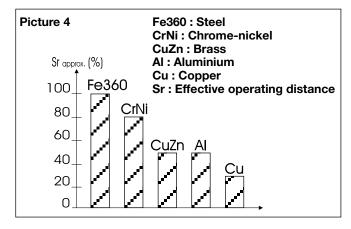




Reduction Factors

The rated operating distance is reduced by the use of metals and alloys other than Fe360.

The most important reduction factors for inductive proximity sensors are shown in Picture 4.



Delivery Contents

- Inductive proximity switch ICB.
- 2 nuts NPB
- 2 washers
- Packaging: plastic bag

Accessories for Plug Versions

	PVC	PUR
3-wire angled connector, 2 m cable	CONB13NF-A2	CONB13NF-A2P
3-wire angled connector,5 m cable	CONB13NF-A5	CONB13NF-A5P
3-wire angled connector,10 m cable	CONB13NF-A10	CONB13NF-A10P
3-wire angled connector, 15 m cable	CONB13NF-A15	CONB13NF-A15P
3-wire straight connector, 2 m cable	CONB13NF-S2	CONB13NF-S2P
3-wire straight connector, 5 m cable	CONB13NF-S5	CONB13NF-S5P
3-wire straight connector, 10 m cable	CONB13NF-S10	CONB13NF-S10P
3-wire straight connector, 15 m cable	CONB13NF-S15	CONB13NF-S15P

For any additional information or different options, please refer to the "General Accessories - Connector Cables -Type CONB1..." datasheets.