

Chipsmall Limited consists of a professional team with an average of over 10 year of expertise in the distribution of electronic components. Based in Hongkong, we have already established firm and mutual-benefit business relationships with customers from, Europe, America and south Asia, supplying obsolete and hard-to-find components to meet their specific needs.

With the principle of "Quality Parts, Customers Priority, Honest Operation, and Considerate Service", our business mainly focus on the distribution of electronic components. Line cards we deal with include Microchip, ALPS, ROHM, Xilinx, Pulse, ON, Everlight and Freescale. Main products comprise IC, Modules, Potentiometer, IC Socket, Relay, Connector. Our parts cover such applications as commercial, industrial, and automotives areas.

We are looking forward to setting up business relationship with you and hope to provide you with the best service and solution. Let us make a better world for our industry!



# Contact us

Tel: +86-755-8981 8866 Fax: +86-755-8427 6832

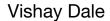
Email & Skype: info@chipsmall.com Web: www.chipsmall.com

Address: A1208, Overseas Decoration Building, #122 Zhenhua RD., Futian, Shenzhen, China











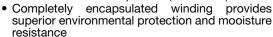
# **High Current, Surface Mount Inductors**



STANDARD ELECTRICAL SPECIFICATIONS								
IND. AT 1 kHz (µH)		RATED CURRENT MAX. (A)	INCREMENTAL CURRENT APPROX. (A)					
1.0	0.011	9.0	5.3					
1.2	0.012	8.8	4.8					
1.5	0.012	8.6	4.4					
1.8	0.013	8.5	4.0					
2.2	0.014	8.4	3.6					
2.7	0.016	8.2	3.2					
3.3	0.017	8.1	2.8					
3.9	0.02	7.3	2.6					
4.7	0.023	6.7	2.4					
5.6	0.025	6.0	2.3					
6.8	0.028	5.6	2.1					
8.2	0.032	5.3	1.9					
10.0	0.036	5.0	1.7					
12.0	0.04	4.8	1.5					
15.0	0.043	4.5	1.4					
18.0	0.047	4.2	1.3					
22.0	0.054	3.8	1.2					
27.0	0.074	3.4	1.1					
33.0	0.084	3.0	0.99					
39.0	0.095	2.8	0.93					
47.0	0.12	2.6	0.87					
56.0	0.14	2.4	0.82					
68.0	0.16	2.1	0.76					
82.0	0.184	1.9	0.72					
100.0 120.0	0.226 0.305	1.7	0.68 0.61					
150.0	0.362	1.5 1.4	0.54					
180.0	0.302	1.3	0.48					
220.0	0.536	1.1	0.46					
270.0	0.599	0.95	0.4					
330.0	0.714	0.86	0.36					
390.0	0.819	0.8	0.33					
470.0	1.1	0.74	0.31					
560.0	1.2	0.68	0.29					
680.0	1.58	0.63	0.26					
820.0	2.08	0.573	0.23					
1000.0	2.42	0.51	0.21					
1200.0	2.68	0.46	0.19					
1500.0	3.15	0.4	0.17					
1800.0	4.2	0.34	0.15					
2200.0	4.62	0.31	0.135					
2700.0	6.3	0.29	0.12					
3300.0	7.09	0.27	0.11					
3900.0	9.14	0.25	0.1					
4700.0	10.6	0.23	0.09					
5600.0	11.8	0.21	0.08					
6800.0	15.8	0.19	0.0775					
8200.0	21.8	0.17	0.0725					
10 000.0	24.6	0.16	0.07					
12 000.0	28.4	0.14	0.0625					
15 000.0	37.8	0.12	0.055					
18 000.0	44.1	0.11	0.05					

#### **FEATURES**

• Flame retardant encapsulant (UL 94 V-0)





RoHS

- High current unit in surface mount package compliant printed with model, inductance value and date code
- Compatible with infrared or conventional reflow soldering methods
- Pick and place compatible
- Compliant to RoHS directive 2002/95/EC

#### **APPLICATIONS**

Excellent power line noise filters, filters for switching regulated power supplies, DC/DC converters, SCR and triac controls and RFI suppression.

#### **ELECTRICAL SPECIFICATIONS**

Inductance: Measured at 1 V with no DC current

**Inductance Tolerance:** ± 15 %

**Incremental Current:** The typical current at which the inductance will be decreased by 5 % from its initial zero DC value

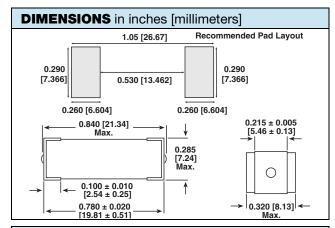
Operating Temperature: - 55  $^{\circ}$ C to + 125  $^{\circ}$ C (no load); - 55  $^{\circ}$ C to + 85  $^{\circ}$ C (at full rated current)

#### **MECHANICAL SPECIFICATIONS**

Core: High resistivity ferrite core

**Encapsulant:** Epoxy

Terminals: 100 % Sn over Ni



# PART MARKING - Model - Inductance value - Date code

DESCRIPTION								
IHSM-7832	3.9 µH	± 15 %	ER	e3				
MODEL	INDUCTANCE VALUE	INDUCTANCE TOLERANCE	PACKAGE CODE	JEDEC LEAD (Pb)-FREE STANDARD				
ALADAL BADE MUMEDED								

GLOBAL PART NUMBER								
PRODUCT FAMILY	7 8 3 2 SIZE	PACKAGE CODE	3 R 9 INDUCTANCE VALUE	TOL.				



# **Legal Disclaimer Notice**

Vishay

### **Disclaimer**

ALL PRODUCT, PRODUCT SPECIFICATIONS AND DATA ARE SUBJECT TO CHANGE WITHOUT NOTICE TO IMPROVE RELIABILITY, FUNCTION OR DESIGN OR OTHERWISE.

Vishay Intertechnology, Inc., its affiliates, agents, and employees, and all persons acting on its or their behalf (collectively, "Vishay"), disclaim any and all liability for any errors, inaccuracies or incompleteness contained in any datasheet or in any other disclosure relating to any product.

Vishay makes no warranty, representation or guarantee regarding the suitability of the products for any particular purpose or the continuing production of any product. To the maximum extent permitted by applicable law, Vishay disclaims (i) any and all liability arising out of the application or use of any product, (ii) any and all liability, including without limitation special, consequential or incidental damages, and (iii) any and all implied warranties, including warranties of fitness for particular purpose, non-infringement and merchantability.

Statements regarding the suitability of products for certain types of applications are based on Vishay's knowledge of typical requirements that are often placed on Vishay products in generic applications. Such statements are not binding statements about the suitability of products for a particular application. It is the customer's responsibility to validate that a particular product with the properties described in the product specification is suitable for use in a particular application. Parameters provided in datasheets and/or specifications may vary in different applications and performance may vary over time. All operating parameters, including typical parameters, must be validated for each customer application by the customer's technical experts. Product specifications do not expand or otherwise modify Vishay's terms and conditions of purchase, including but not limited to the warranty expressed therein.

Except as expressly indicated in writing, Vishay products are not designed for use in medical, life-saving, or life-sustaining applications or for any other application in which the failure of the Vishay product could result in personal injury or death. Customers using or selling Vishay products not expressly indicated for use in such applications do so at their own risk. Please contact authorized Vishay personnel to obtain written terms and conditions regarding products designed for such applications.

No license, express or implied, by estoppel or otherwise, to any intellectual property rights is granted by this document or by any conduct of Vishay. Product names and markings noted herein may be trademarks of their respective owners.

# **Material Category Policy**

Vishay Intertechnology, Inc. hereby certifies that all its products that are identified as RoHS-Compliant fulfill the definitions and restrictions defined under Directive 2011/65/EU of The European Parliament and of the Council of June 8, 2011 on the restriction of the use of certain hazardous substances in electrical and electronic equipment (EEE) - recast, unless otherwise specified as non-compliant.

Please note that some Vishay documentation may still make reference to RoHS Directive 2002/95/EC. We confirm that all the products identified as being compliant to Directive 2002/95/EC conform to Directive 2011/65/EU.

Vishay Intertechnology, Inc. hereby certifies that all its products that are identified as Halogen-Free follow Halogen-Free requirements as per JEDEC JS709A standards. Please note that some Vishay documentation may still make reference to the IEC 61249-2-21 definition. We confirm that all the products identified as being compliant to IEC 61249-2-21 conform to JEDEC JS709A standards.

Revision: 02-Oct-12 Document Number: 91000