

Chipsmall Limited consists of a professional team with an average of over 10 year of expertise in the distribution of electronic components. Based in Hongkong, we have already established firm and mutual-benefit business relationships with customers from, Europe, America and south Asia, supplying obsolete and hard-to-find components to meet their specific needs.

With the principle of "Quality Parts, Customers Priority, Honest Operation, and Considerate Service", our business mainly focus on the distribution of electronic components. Line cards we deal with include Microchip, ALPS, ROHM, Xilinx, Pulse, ON, Everlight and Freescale. Main products comprise IC, Modules, Potentiometer, IC Socket, Relay, Connector. Our parts cover such applications as commercial, industrial, and automotives areas.

We are looking forward to setting up business relationship with you and hope to provide you with the best service and solution. Let us make a better world for our industry!



## Contact us

Tel: +86-755-8981 8866 Fax: +86-755-8427 6832

Email & Skype: info@chipsmall.com Web: www.chipsmall.com

Address: A1208, Overseas Decoration Building, #122 Zhenhua RD., Futian, Shenzhen, China









#### **Features**

- 0603 0.6mm SMD LED
- High Brightness
- AllnGaP / InGaN Technology
- Small package
- High reliability
- Clear Lens

### **Applications**

- Consumer Electronics
- Wearables
- Automobile After Market
- Industrial Equipment

### **Description**

The IN-S63BT series is a popular low profile 0603 package with versatile design capabilities. It is a PCB type molding style LED which can be used in various applications.

#### **Recommended Solder Pattern**

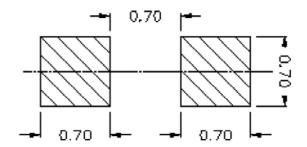


Figure 1. IN-S63BT Solder Pattern

### Package Dimensions in mm

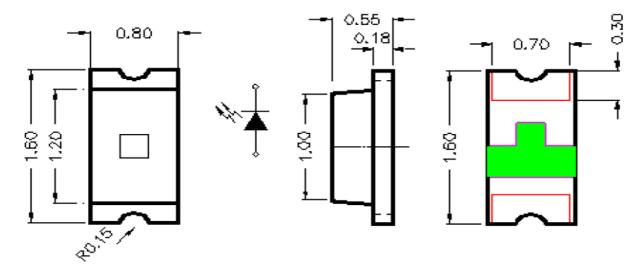


Figure 2. IN-S63BT Package Dimensions



### Absolute Maximum Rating at 25°C (Note 1)

Product	Emission Color	P <sub>d</sub> (mW)	I <sub>F</sub> (mA)	I <sub>FP</sub> * (mA)	V <sub>R</sub> (V)	Top (°C)	T <sub>ST</sub> (°C)
IN-S63BTYG	Yellow Green						
IN-S63BTY	Yellow	75	25	70			
IN-S63BTA	Amber	75 25	25	70			
IN-S63BTR	Red				5	-30°C~+85°C	-40°C~+90°C
IN-S63BT5B	Blue						
IN-S63BTG	Green	75	25	100			
IN-S63BT5UW	White						

#### **Notes**

1. Condition for IFP is pulse of 1/10 duty and 0.1msec width

#### **ESD Precaution**

ATTENTION: Electrostatic Discharge (ESD) protection



The symbol above denotes that ESD precaution is needed. ESD protection for GaP and AlGaAs based chips is necessary even though they are relatively safe in the presence of low static-electric discharge. Parts built with AllnGaP, GaN, or/and InGaN based chips are STATIC SENSITIVE devices. ESD precaution must be taken during design and assembly.

If manual work or processing is needed, please ensure the device is adequately protected from ESD during the process.

Please be advised that normal static precautions should be taken in the handling and assembly of this device to prevent damage or degradation which may be induced by electrostatic discharge (ESD).



### **Electrical Characteristics** $T_A = 25C$ (Note 1)

Duedoud	Emission	1 ( 1)	V <sub>F</sub> (V)		λ(nm)			Viewing Angel	I* <sub>∨</sub> (mcd)
Product	Color	I <sub>F</sub> (mA)	typ.	max	<b>λ</b> D	<b>λ</b> P	Δλ	<b>2</b> <i>\theta</i> 1/2	typ.
IN-S63BTYG	Yellow Green	20	2.0	2.6	573	576	20	120	35
IN-S63BTY	Yellow	20	2.0	2.6	591	592	15	120	100
IN-S63BTA	Amber	20	2.0	2.6	605	609	17	120	140
IN-S63BTR	Red	20	2.0	2.6	622	630	20	120	140
IN-S63BT5B	Blue	5	3.0	3.4	468	470	30	120	72
IN-S63BTG	Green	20	3.3	3.6	527	530	35	120	720
IN-S63BT5UW	White	5	3.0	3.1	X=0.29 Y=0.29	-	-	120	450

#### **Notes**

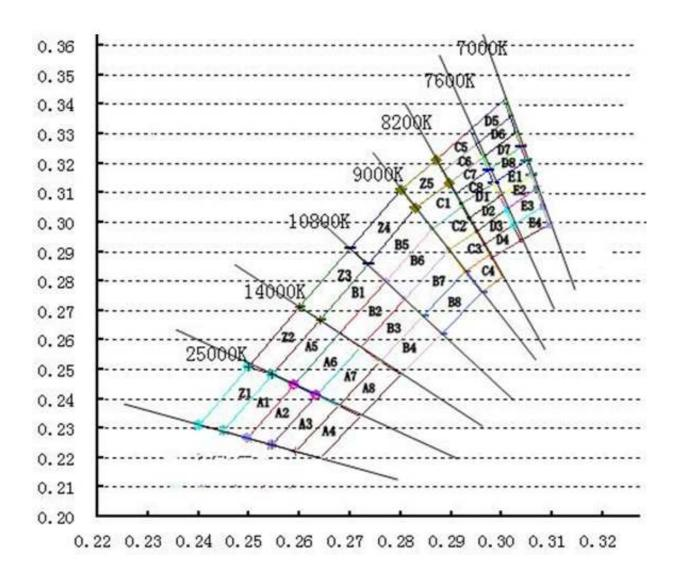
<sup>1.</sup> Performance guaranteed only under conditions listed in above tables.



## **Chromaticity Bin (for White only)**

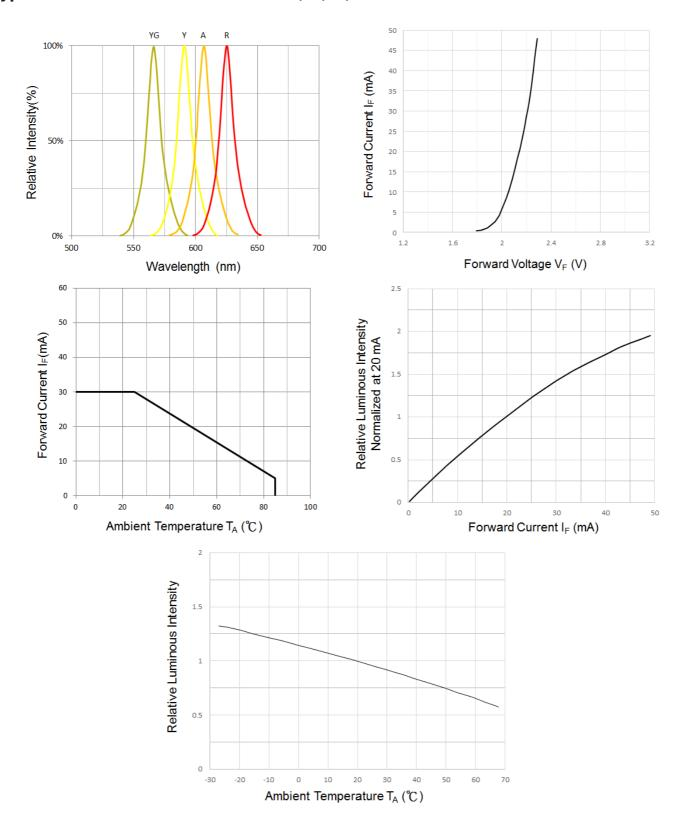
Bin Code	CIE-X	CIE-Y									
	0. 2545	0. 2480		0. 2640	0. 2670		0. 2830	0.3050		0. 2920	0. 3060
1 45	0. 2589	0. 2445	D1	0. 2680	0. 2623	C1	0. 2863	0. 2978	D1	0. 2935	0. 3015
A5	0.2680	0. 2623	B1	0. 2772	0. 2800		0. 2923	0.3052	] 1/1	0. 2997	0. 3088
	0.2640	0. 2670		0. 2735	0. 2860		0. 2895	0.3134		0. 2984	0. 3133
	0. 2589	0. 2445		0. 2720	0. 2575		0.2863	0. 2978		0. 2935	0. 3015
16	0. 2633	0. 2410	DO.	0. 2680	0. 2623	C2	0. 2895	0. 2905		0. 2950	0. 2970
A6	0. 2720	0. 2575	B2	0. 2772	0. 2800	C2	0.2950	0. 2970	D2	0.3009	0. 3042
	0.2680	0. 2623		0. 2808	0. 2740		0.2923	0.3052		0. 2997	0. 3088
	0. 2677	0. 2375		0. 2720	0. 2575		0. 2895	0. 2905		0. 2950	0. 2970
A7	0. 2633	0. 2410	В3	0. 2760	0. 2528	C3	0. 2928	0. 2833	D3	0. 2965	0. 2925
A.	0.2720	0. 2575	БЭ	0. 2844	0. 2680	(3	0.2977	0. 2891	рз	0.3023	0. 2990
	0.2760	0. 2528		0. 2808	0. 2740		0.2950	0. 2970		0.3009	0. 3042
	0. 2720	0. 2340		0.2760	0. 2528		0. 2928	0. 2833		0. 2965	0. 2925
10	0.2677	0. 2375	D4	0. 2844	0. 2680	C4	0. 2977	0. 2891	D.	0. 2980	0. 2880
A8	0.2760	0. 2528	B4	0. 2880	0. 2620	C4	0.3003	0. 2812	D4	0. 3037	0. 2937
	0. 2800	0. 2480		0. 2800	0. 2480		0. 2960	0.2760	1	0. 3023	0. 2990
	0. 2984	0. 3133		0. 2735	0. 2860		0. 2883	0.3172		0. 2937	0. 3312
l	0. 2997	0. 3088	D.E.	0. 2772	0. 2800		0. 2870	0.3210	D5	0. 2950	0. 3266
E1	0.3058	0.3160	В5	0. 2863	0. 2978	C5	0. 2937	0. 3312		0.3017	0. 3360
	0.3048	0. 3207		0. 2830	0. 3050		0. 2950	0. 3266	1	0.3005	0. 3415
	0. 2997	0. 3088		0. 2772	0. 2800		0. 2883	0.3172		0. 2950	0. 3266
Po.	0.3009	0. 3042	D.C.	0. 2808	0. 2740	C6	0. 2950	0. 3266		0. 2962	0. 3220
E2	0.3068	0. 3113	В6	0. 2895	0. 2905		0. 2962	0. 3220	D6	0. 3028	0. 3304
	0.3058	0.3160		0. 2863	0. 2978		0. 2895	0.3134	1	0.3017	0. 3360
	0.3009	0. 3042		0. 2808	0. 2740		0. 2895	0.3134		0. 2962	0. 3220
	0. 3023	0. 2990		0. 2844	0. 2680		0. 2908	0.3097	i	0. 2973	0. 3177
E3	0.3081	0. 3053	В7	0. 2928	0. 2833	C7	0. 2973	0.3177	D7	0. 3038	0. 3256
	0.3068	0. 3113		0. 2895	0. 2905		0. 2962	0. 3220	1	0. 3028	0. 3304
	0. 3023	0. 2990		0. 2844	0. 2680		0. 2908	0.3097		0. 2973	0. 3177
	0.3037	0. 2937		0. 2928	0. 2833		0. 2920	0.3060	1	0. 2984	0. 3133
E4	0.3093	0. 2993	В8	0. 2960	0. 2760	C8	0. 2984	0. 3133	D8	0. 3048	0. 3207
	0.3081	0. 3053		0. 2880	0. 2620		0. 2973	0.3177	1	0. 3038	0. 3256
	0. 25	0. 251		0. 26	0. 271		0. 27	0. 291		0. 28	0.311
70	0. 26	0. 271	70	0.27	0. 291		0. 28	0.311		0. 2871	0.321
Z2	0. 264	0. 267	Z3	0. 2735	0. 286	Z4	0. 283	0. 305	Z5	0. 2895	0.3134
	0. 2545	0. 248		0. 264	0. 267		0. 2735	0. 286	1	0. 283	0.305
	0.2497	0. 2267		0. 2497	0. 2267		0. 2593	0. 2223		0. 2640	0. 2200
,.	0. 245	0. 229		0. 2589	0. 2445		0. 2677	0. 2375	1	0. 2593	0. 2223
A1	0. 2545	0. 248	A2	0. 2633	0. 241	A3	0. 2633	0. 2410	A4	0. 2677	0. 2375
	0. 2589	0. 2445		0. 2545	0. 2245		0. 2545	0. 2245	1	0. 2720	0. 2340
	0. 24	0. 231									
	0. 25	0. 251									
Z1	0. 2545	0. 248									
	0. 245	0. 2291									
	0. 240	0. 2291									





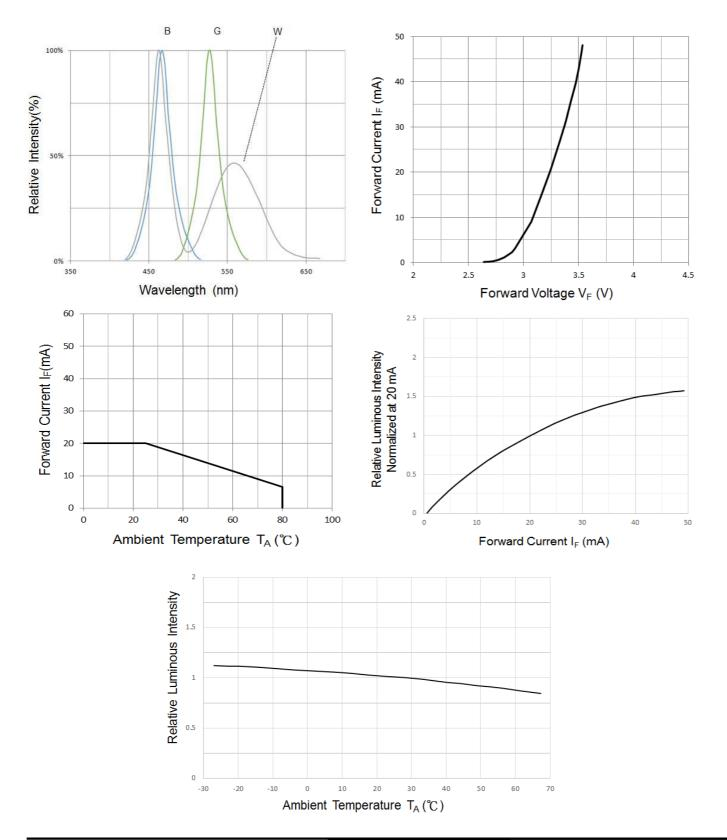


### Typical Characteristic Curves – YG, Y, A, R



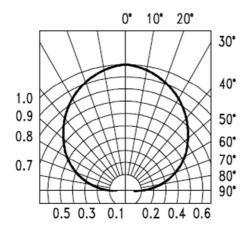


### Typical Characteristic Curves - B, G, W





### **Typical Characteristic Curves – Radiation Pattern**

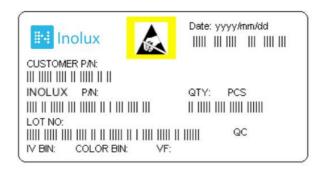


### **Ordering Information**

Product	Emission Color	Technolog y	Test Current I <sub>F</sub> (mA)	Luminous Intensity I <sub>V</sub> (mcd) (Typ.)	Forward Voltage V <sub>F</sub> (V) (Typ.)	Orderable Part Number
IN-S63BTYG	Yellow Green	AllnGaP	20	35	2.0	IN-S63BTYG
IN-S63BTY	Yellow	AllnGaP	20	100	2.0	IN-S63BTY
IN-S63BTA	Amber	AllnGaP	20	140	2.0	IN-S63BTA
IN-S63BTR	Red	AllnGaP	20	140	2.0	IN-S63BTR
IN-S63BT5B	Blue	InGaN	5	72	3.0	IN-S63BT5B
IN-S63BTG	Green	InGaN	20	720	3.3	IN-S63BTG
IN-S63BT5UW	White	InGaN	5	450	3.0	IN-S63BT5UW



### **Label Specifications**



### Inolux P/N:

I	N	-	S	6	3	В	T			Х	-	Χ	Х	X	Х
			Material	Pacl	kage	Variation	Orientation	Current	Lens	Color				omi: np-c	
	olux MD		S = PCB Type	63B =	= 1.6 x (	0.8 x 0.6mm	T = Top Mount	(Blank) = 20mA 5=5mA	(Blank) = Clear U = Diffused	R=630nm A=609nm Y=592nm YG=576nm G=530nm B=470nm W=White					

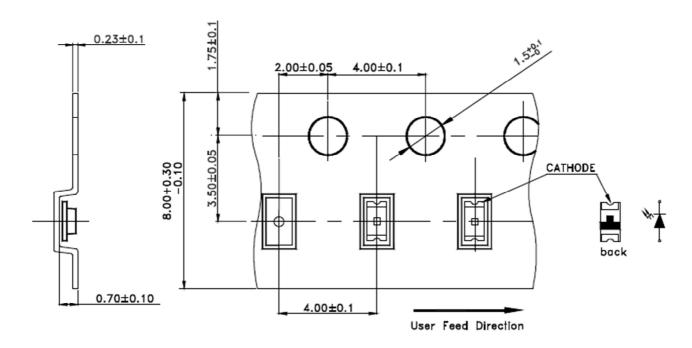
#### Lot No.:

Z	2	0	1	7	01	24	001
Internal		Voor /2017	Month	Data	Coriol		
Tracker		Year (2017	, 2018,)		Month	Date	Serial

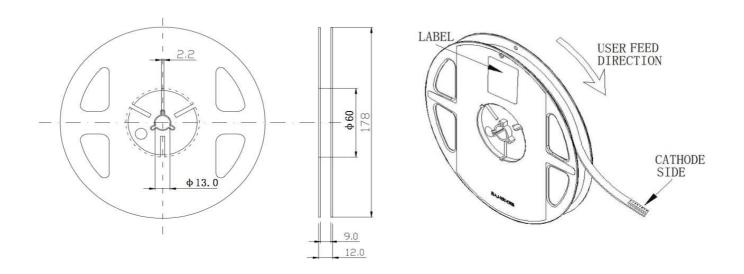


### Packaging Information: 4000pcs Per Reel

### Tape Dimension

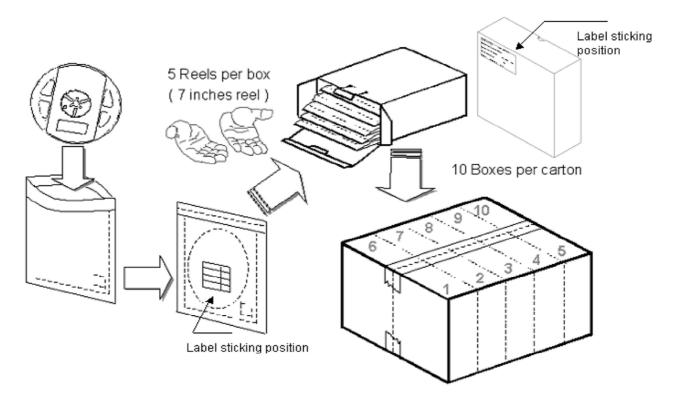


### **Reel Dimension**





### **Packing Dimension**



5 boxes per carton are available depending on shipment quantity.

	Specification	Material	Quantity
Carrier tape	Per EIA 481-1A specs	Conductive black tape	4000pcs per reel
Reel	Per EIA 481-1A specs	Conductive black	
Label	IN standard	Paper	
Packing bag	220x240mm	Aluminum laminated bag/ no-zipper	One reel per bag
Carton	IN standard	Paper	Non-specified
Othoro	•	·	

Others:

Each immediate box consists of 5 reels. The 5 reels may not necessarily have the same lot number or the same bin combinations of Iv, λ<sub>D</sub> and Vf. Each reel has a label identifying its specification; the immediate box consists of a product label as well.

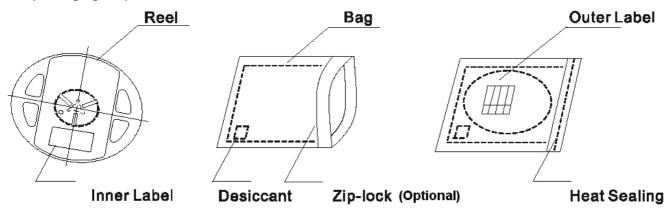


#### **Dry Pack**

All SMD optical devices are **MOISTURE SENSITIVE**. Avoid exposure to moisture at all times during transportation or storage. Every reel is packaged in a moisture protected anti-static bag. Each bag is properly sealed prior to shipment.

Upon request, a humidity indicator will be included in the moisture protected anti-static bag prior to shipment.

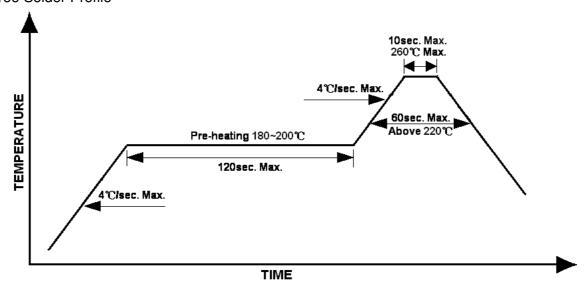
The packaging sequence is as follows:



### **Reflow Soldering**

- Recommended tin glue specifications: melting temperature in the range of 178~192 °C
- The recommended reflow soldering profile is as follows (temperatures indicated are as measured on the surface of the LED resin):

#### Lead-free Solder Profile





#### **Precautions**

- Avoid exposure to moisture at all times during transportation or storage.
- Anti-Static precaution must be taken when handling GaN, InGaN, and AllnGaP products.
- It is suggested to connect the unit with a current limiting resistor of the proper size. Avoid applying a reverse voltage.
- Avoid operation beyond the limits as specified by the absolute maximum ratings.
- Avoid direct contact with the surface through which the LED emits light.
- If possible, assemble the unit in a clean room or dust-free environment.

#### Reworking

- Rework should be completed within 5 seconds under 260 °C.
- The iron tip must not come in contact with the copper foil.
- Twin-head type is preferred.

#### Cleaning

Following are cleaning procedures after soldering:

- An alcohol-based solvent such as isopropyl alcohol (IPA) is recommended.
- Temperature x Time should be 50°C x 30sec. or <30°C x 3min
- Ultra sonic cleaning: < 15W/ bath; bath volume ≤ 1liter
- Curing: 100 °C max, <3min

#### **Cautions of Pick and Place**

- Avoid stress on the resin at elevated temperature.
- Avoid rubbing or scraping the resin by any object.
- Electro-static may cause damage to the component. Please ensure that the equipment is properly grounded. Use of an ionizer fan is recommended.



### IN-S63BT series Top View SMD LED 0603 PCB Type

### Reliability

equency/ lots/ samples/	Standarde	
' ' '	Standards	Conditions
	Reference	
	J-STD-020	1.) Baking at 85℃ for 24hrs
		2.) Moisture storage at 85℃/60% R.H. for
JEDEC Level 2		168hrs
Q/ 1/ 22/ 0	JESD22-B102-B	Accelerated aging 155℃/ 24hrs
	And CNS-5068	Tinning speed: 2.5+0.5cm/s
		Tinning: A: 215℃/ 3+1s or B: 260℃/ 10+1s
	CNS-5067	Dipping soldering terminal only
		Soldering bath temperature
		A: 260+/-5℃; 10+/-1s
		B: 350+/-10°C; 3+/-0.5s
Q/ 1/ 40/ 0	CNS-11829	1.) Precondition: 85°C bakin g for 24hrs
		85℃/ 60%R.H. for 168hrs
		2.) Tamb25°C; IF=20mA; duration 1000hrs
O/ 1/ 45/ 0	JESD-A101-B	Tamb: 85℃
2, 1, 10, 0	0205711015	Humidity: 85% R.H., IF=5mA
		Duration: 1000hrs
7/ 1/ 20	IN specs	Tamb: 55℃
x/ 1/ 20	пу эрссэ.	IF=20mA
		Duration: 1000hrs
7/1/40/0		Tamb25℃, If=20mA,, Ip=100mA, Duty
2/ 1/ 40/ 0		cycle=0.125 (tp=125 $\mu$ s,T=1sec)
2/4/70/0	IEOD A404 A	Duration 500hrs)
		A cycle: -40 degree C 15min; +85 degree C
	IEC 68-2-14, Nb	15min
		Thermal steady within 5 min
		300 cycles
		2 chamber/ Air-to-air type
2/ 1/ 40/ 0	CNS-6117	60+3℃
		90+5/-10% R.H. for 500hrs
Q/ 1/ 40/ 0	CNS-554	100+10℃ for 500hrs
Q/ 1/ 40/ 0	CNS-6118	-40+5℃ for 500hrs
	r all reliability pointoring tests according JEDEC Level 2 pl 1/22/0 pl 1/40/0	r all reliability positioning tests according JEDEC Level 2     1



# IN-S63BT series Top View SMD LED 0603 PCB Type

**Revision History** 

Changes since last revision	Page	Version No.	Revision Date
Initial Release		V1.0	02-07-2017

#### **DISCLAIMER**

INOLUX reserves the right to make changes without further notice to any products herein to improve reliability, function or design. INOLUX does not assume any liability arising out of the application or use of any product or circuit described herein; neither does it convey any license under its patent rights, nor the rights of others.

#### LIFE SUPPORT POLICY

INOLUX's products are not authorized for use as critical components in life support devices or systems without the express written approval of the President of INOLUX or INOLUX CORPORATION. As used herein:

- 1. Life support devices or systems are devices or systems which, (a) are intended for surgical implant into the body, or (b) support or sustain life, and (c) whose failure to perform when properly used in accordance with instructions for use provided in the labeling, can be reasonably expected to result in a significant injury of the user.
- 2. A critical component in any component of a life support device or system whose failure to perform can be reasonably expected to cause the failure of the life support device or system, or to affect its safety or effectiveness.