

Chipsmall Limited consists of a professional team with an average of over 10 year of expertise in the distribution of electronic components. Based in Hongkong, we have already established firm and mutual-benefit business relationships with customers from, Europe, America and south Asia, supplying obsolete and hard-to-find components to meet their specific needs.

With the principle of "Quality Parts, Customers Priority, Honest Operation, and Considerate Service", our business mainly focus on the distribution of electronic components. Line cards we deal with include Microchip, ALPS, ROHM, Xilinx, Pulse, ON, Everlight and Freescale. Main products comprise IC, Modules, Potentiometer, IC Socket, Relay, Connector. Our parts cover such applications as commercial, industrial, and automotives areas.

We are looking forward to setting up business relationship with you and hope to provide you with the best service and solution. Let us make a better world for our industry!



Contact us

Tel: +86-755-8981 8866 Fax: +86-755-8427 6832

Email & Skype: info@chipsmall.com Web: www.chipsmall.com

Address: A1208, Overseas Decoration Building, #122 Zhenhua RD., Futian, Shenzhen, China









Technical Data Sheet

Infrared Remote control Receiver Module Own Inner Shield

IRM-26xxT SERIES

Features

- Photo detector and preamplifier in one package
- Internal filter for PCM frequency
- Improved inner shielding against electrical field disturbance
- TTL and CMOS compatibility
- Low power consumption
- Improved immunity against ambient light
- Suitable burst length ≥ 10 cycles/burst
- Pb free
- BiCMOS manufacture IC; ESD HBM>4000V; MM>250V
- The product itself will remain within RoHS compliant version.



Descriptions

The IRM-26xxT is miniaturized receivers for infrared remote control systems. PIN diode and preamplifier are assembled on lead frame, the epoxy package is designed as IR filter. The demodulated output signal can directly be decoded by a microprocessor.IRM-26xxT is the standard IR remote control receiver series, supporting all major transmission codes.

Applications

- Light detecting portion of remote control
- AV instruments such as Audio, TV, VCR, CD, MD, etc.
- Home appliances such as Air-conditioner, Fan, etc.
- The other equipments with wireless remote control.
- CATV set top boxes
- Multi-media Equipment

PART	MATERIAL	COLOR
Chip	Silicon	Black
Compound	Ероху	Black

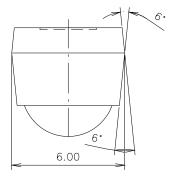
Everlight Electronics Co., Ltd. http://www.everlight.com Rev 1 Page: 1 of 10

Device No: SZDMO-026-070 Prepared date: 2-Mar-2007 Prepared by: Zhang Meijuan

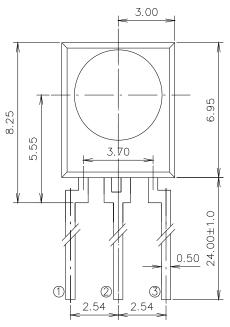


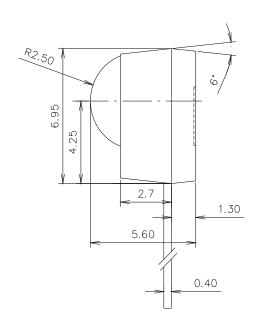
IRM-26xxT SERIES

Package Dimensions



- ① OUTPUT
- 2 GND
- 3 Vcc





Unit:mm

Notes: 1.All dimensions are in millimeters.

2. Tolerances unless dimensions ±0.3mm.

Available Types For Different Carrier Frequencies

Туре	Carrier Frequencies (Typ)
IRM-2636T	36 kHz
IRM-2638T	38 kHz
IRM-2640T	40 kHz
IRM-2656T	56 kHz

Everlight Electronics Co., Ltd. http://www.everlight.com Rev 1 Page: 2 of 10

Device No: SZDMO-026-070 Prepared date: 2-Mar-2007 Prepared by: Zhang Meijuan



IRM-26xxT SERIES

Absolute Maximum Ratings (Ta=25°C)

Parameter	Symbol	Rating	Unit	Notice
Supply Voltage	Vec	0~6	V	
Operating Temperature	Topr	-25 ~ +80	$^{\circ}\!\mathbb{C}$	
Storage Temperature	Tstg	-40 ~ +85	$^{\circ}\!\mathbb{C}$	
Soldering Temperature	Tsol	260	$^{\circ}\!\mathbb{C}$	4mm from mold body less than 10

Recommended Operating Condition

Supply Voltage Rating: Vcc 4.5V to 5.5V

Electro-Optical Characteristics (Ta=25°C, and Vcc=5V)

Parameter	Symbol	MIN.	TYP.	MAX.	Unit	Condition	
Consumption Current	Icc		1.0	1.2	mA	No signal input	
Peak Wavelength	λp		940		nm		
Reception Distance	L_0	14					
	L ₄₅	6			m		
Half Angle(Horizontal)	Θ_h		45		deg	At the ray axis *1	
Half Angle(Vertical)	$\Theta_{\rm v}$		45		deg		
High Level Pulse Width	T_{H}	400		800	μ s	At the ray axis	
Low Level Pulse Width	$T_{ m L}$	400		800	μ s	*2	
High Level Output Voltage	V_{H}	4.7			V		
Low Level Output Voltage	$V_{\rm L}$			0.5	V		

Notes:

Everlight Electronics Co., Ltd. http://www.everlight.com Rev 1 Page: 3 of 10

Device No: SZDMO-026-070 Prepared date: 2-Mar-2007 Prepared by: Zhang Meijuan

^{*1:}The ray receiving surface at a vertex and relation to the ray axis in the range of θ = 0° and θ =45°.

^{*2:}A range from 30cm to the arrival distance. Average value of 50 pulses.



IRM-26xxT SERIES

Test Method:

The specified electro-optical characteristics is satisfied under the following Conditions at the controllable distance.

①Measurement place

A place that is nothing of extreme light reflected in the room.

②External light

Project the light of ordinary white fluorescent lamps which are not high Frequency lamps and must be less then 10 Lux at the module surface. ($Ee \le 10Lux$)

Standard transmitter

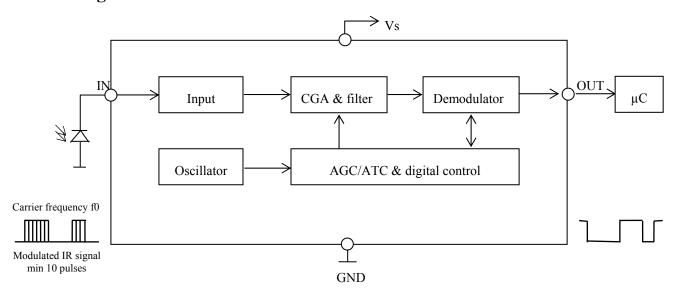
A transmitter whose output is so adjusted as to **Vo=400mVp-p** and the output Wave form shown in Fig.-1.According to the measurement method shown in Fig.-2 the standard transmitter is specified.

However , the infrared photodiode to be used for the transmitter should be $\lambda p=940$ nm, $\Delta\lambda=50$ nm. Also, photodiode is used of PD438B(Vr=5V). (Standard light / Light source temperature 2856°K).

Measuring system

According to the measuring system shown in Fig.-3

Block Diagram:

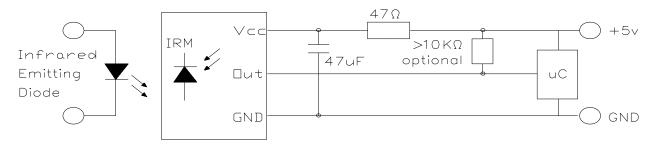


Everlight Electronics Co., Ltd. http://www.everlight.com Rev 1 Page: 4 of 10

Device No: SZDMO-026-070 Prepared date: 2-Mar-2007 Prepared by: Zhang Meijuan

IRM-26xxT SERIES

Application Circuit:



RC Filter should be connected closely between Vcc pin and GND pin.

Fig.-1 Transmitter Wave Form

D.U.T output Pulse


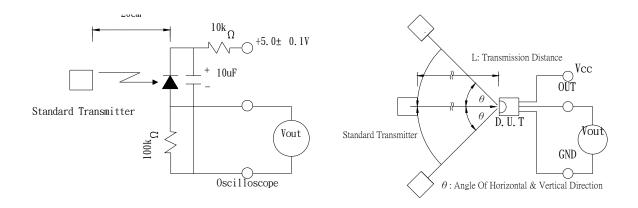


Fig.-2 Measuring Method

Fig.-3 Measuring System



Everlight Electronics Co., Ltd. http://www.everlight.com Rev 1 Page: 5 of 10

Device No: SZDMO-026-070 Prepared date: 2-Mar-2007 Prepared by: Zhang Meijuan

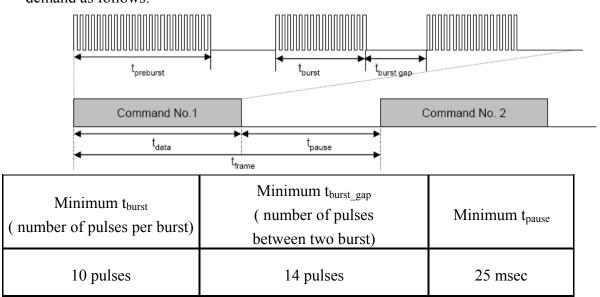


IRM-26xxT SERIES

The Notice of Application:

Transmission of remote control signal consist of four parts: Encode Part, IR Transmitter Source, IRM device, Decode Part

- 1. When IRM-26xxT SERIES code select frequency, it need to well understand the center system of encode part.
- 2. Strong or weak light of IR Transmitter can affect distance of transmission.
- 3. When using IRM-26xxT SERIES device, it requires the composition of code pattern to reach the demand as follows:



4. It needs to ensure the translation range of decode part if it is applied to the pulse-width range.

If the above items hardly assure of its application, it'll cause NG(no good) message from the edge of signal.

IRM-26xxT SERIES Code Property:

Data format		Data format	
NEC	О	Sony 12 Bit	О
RC5 _ Philips	О	Sony 15 Bit	X
RC6 _ Philips	О	Sony 20 Bit	X
RCA _ Thomson	X	Matsushita	О
Toshiba	О	Mitsubishi	О
Sharp	О	Zenith	О
JVC	О	High data rate (4000 bit/s)	X

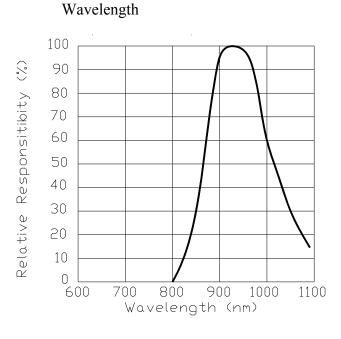
Everlight Electronics Co., Ltd. http://www.everlight.com Rev 1 Page: 6 of 10

Device No: SZDMO-026-070 Prepared date: 2-Mar-2007 Prepared by: Zhang Meijuan

IRM-26xxT SERIES

Typical Electro-Optical Characteristics Curves

Fig.-4 Relative Spectral Sensitivity vs.



Transmission Fig.-5 Relative Distance Direction

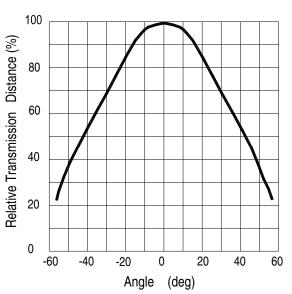
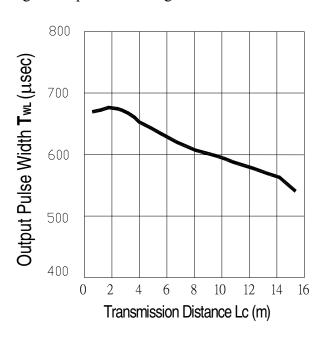
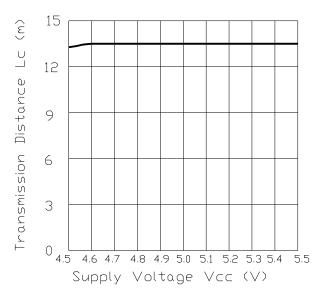


Fig.-6 Output Pulse Length vs. Arrival Distance Fig.-7 Arrival Distance vs. Supply Voltage



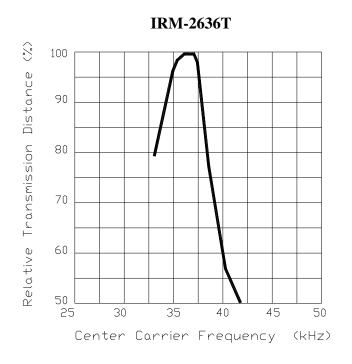


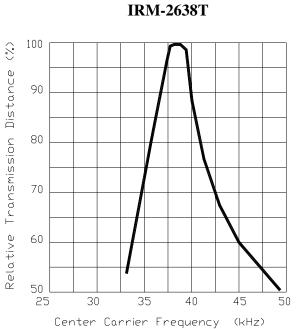
Everlight Electronics Co., Ltd. http://www.everlight.com Rev 1 Page: 7 of 10 Device No: SZDMO-026-070 Prepared date: 2-Mar-2007 Prepared by : Zhang Meijuan

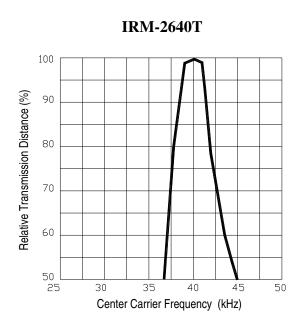
IRM-26xxT SERIES

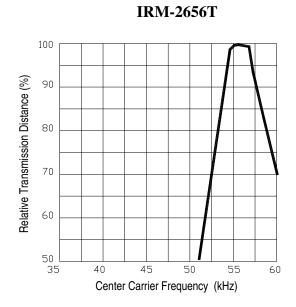
Typical Electro-Optical Characteristics Curves

Fig.-8 Relative Transmission Distance vs. Center Carrier Frequency









Everlight Electronics Co., Ltd. http://www.everlight.com Rev 1 Page: 8 of 10

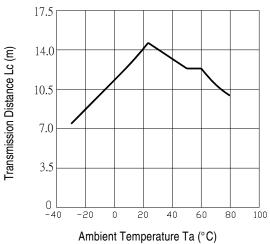
Device No: SZDMO-026-070 Prepared date: 2-Mar-2007 Prepared by: Zhang Meijuan



IRM-26xxT SERIES

Typical Electro-Optical Characteristics Curves

Fig.-9 Arrival Distance vs. Ambient Temperature



Reliability Test Item And Condition

The reliability of products shall be satisfied with items listed below.

Confidence level: 90%

LTPD: 10%

Test Items	Test Conditions	Failure Judgement Criteria	Samples(n) Defective(c)
Temperature cycle	1 cycle -40° C \longrightarrow $+100^{\circ}$ C $(15\text{min})(5\text{min})(15\text{min})$ 300 cycle test		n=22,c=0
High temperature test	Temp: +100°C Vcc:6V 1000hrs	$L_0 \le Lx0.8$ $L_{45} \le Lx0.8$	n=22,c=0
Low temperature storage	Temp: -40°C 1000hrs	L: Lower	n=22,c=0
High temperature High humidity	Ta: 85°C,RH:85% 1000hrs	specification limit	n=22,c=0
Solder heat	Temp: 260±5°C 10sec 4mm From the bottom of the package.		n=22,c=0

Everlight Electronics Co., Ltd. http://www.everlight.com Rev 1 Page: 9 of 10

Device No: SZDMO-026-070 Prepared date: 2-Mar-2007 Prepared by: Zhang Meijuan

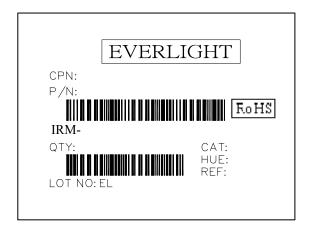


IRM-26xxT SERIES

Packing Quantity Specification

- 1. 1500 PCS/1Box
- 2. 10 Boxes/1Carton

Label Form Specification



CPN: Customer's Production Number

P/N: Production Number QTY: Packing Quantity

CAT: Ranks HUE: None

REF: Reference

LOT No: Lot Number

MADE IN TAIWAN: Production Place

Notes

- 1. Above specification may be changed without notice. EVERLIGHT will reserve authority on material change for above specification.
- 2. When using this product, please observe the absolute maximum ratings and the instructions for using outlined in these specification sheets. EVERLIGHT assumes no responsibility for any damage resulting from use of the product which does not comply with the absolute maximum ratings and the instructions included in these specification sheets.
- 3. These specification sheets include materials protected under copyright of EVERLIGHT corporation. Please don't reproduce or cause anyone to reproduce them without EVERLIGHT's consent.

EVERLIGHT ELECTRONICS CO., LTD.

Office: No 25, Lane 76, Sec 3, Chung Yang Rd, Tucheng, Taipei 236, Taiwan, R.O.C Tel: 886-2-2267-2000, 2267-9936

Fax: 886-2267-6244, 2267-6189, 2267-6306

http:\\www.everlight.com

Everlight Electronics Co., Ltd. http://www.everlight.com Rev 1 Page: 10 of 10 Device No: SZDMO-026-070 Prepared date: 2-Mar-2007 Prepared by: Zhang Meijuan