

Chipsmall Limited consists of a professional team with an average of over 10 year of expertise in the distribution of electronic components. Based in Hongkong, we have already established firm and mutual-benefit business relationships with customers from, Europe, America and south Asia, supplying obsolete and hard-to-find components to meet their specific needs.

With the principle of "Quality Parts, Customers Priority, Honest Operation, and Considerate Service", our business mainly focus on the distribution of electronic components. Line cards we deal with include Microchip, ALPS, ROHM, Xilinx, Pulse, ON, Everlight and Freescale. Main products comprise IC, Modules, Potentiometer, IC Socket, Relay, Connector. Our parts cover such applications as commercial, industrial, and automotives areas.

We are looking forward to setting up business relationship with you and hope to provide you with the best service and solution. Let us make a better world for our industry!



Contact us

Tel: +86-755-8981 8866 Fax: +86-755-8427 6832

Email & Skype: info@chipsmall.com Web: www.chipsmall.com

Address: A1208, Overseas Decoration Building, #122 Zhenhua RD., Futian, Shenzhen, China









Broadband Wireless Antenna

J23016S00-90N

Innovative **Technology** for a **Connected** World



2.5 GHz HIGH-PERFORMANCE 90° BEAMWIDTH DUAL 45° SLANT SECTOR

The Laird Technologies J23016S00-90N 2.5 GHz wide-band, dual slant sector antenna covers frequencies from 2.3-2.7 GHz. Extremely low-side lobes, null fill below the horizon, and uniform energy distribution with the coverage area are achieved thanks to our highly skilled engineering staff and the utilization of our proprietary Artificial Intelligence RF Optimizing development tool. The antenna meets all aspects of ETSI EN 301.326-3 SS. Laird Technologies' suite of high-performance sector antennas features proprietary design elements resulting in extremely high levels of system performance and ruggedness while maintaining very slim profiles with low wind and ice loading.

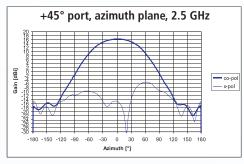
FEATURES ✓ RoHS

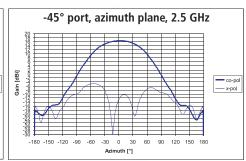
- Low-side lobe performance
- Null fill below the horizon
- Excellent f/b ratio
- High level antenna-to-antenna co-located isolation
- Optimized for maximum ratio combining
- Rugged tilt mount hardware included

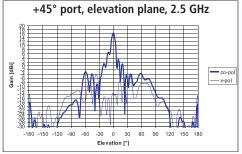
MARKETS

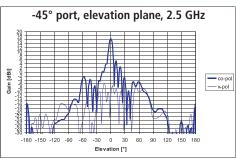
- High multi-path environment
- Large carrier class deployment
- WiMax service provider
- Ideal base station antenna for high density wireless network coverage in mobile and fixed applications

ANTENNA PATTERNS









global solutions: local support ™

Americas: +1.847 839.6907 IAS-AmericasEastSales@lairdtech.com

Europe: +1.32.80.7866.12 IAS-EUSales@lairdtech.com Asia: +1.65.6.243.8022 IAS-AsiaSales@lairdtech.com

www.lairdtech.com



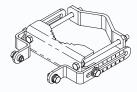
Broadband Wireless Antenna

J23016S00-90N

Innovative **Technology** for a **Connected** World

SPECIFICATIONS

PARAMETER	SPECIFICATIONS
Antenna part number	J23016S00-90N
Frequency range	2.3-2.7 GHz
Gain @ 2.5GHz	16 dBi
Maximum VSWR	1.8:1
3 dB beamwidth- azimuth	90°
3 dB beamwidth- elevation	7°
Elevation null fill	Down to 25°
Azimuth sidelobes	ETSI EN 301.326-3 SS
Polarization	+45° and -45°
Port-to-port isolation	> 25 dB
Front-to-back ratio	> 35 dB
Maximum input power	40 W average, 480 W peak
Input impedance	50 ohm
Typical cross polarization	< -20 dB
Mechanical size	40 in x 8.2 in x 4.5 in
Antenna weight	3.9 kg (8.5 lbs); 6.3 kg (13.0 lbs) with bracket
Wind survival rating	Operational 100 mph/ Survival 136 mph
Antenna connection	Type N female
Radome	ASA light grey
Mount style	Mast mount
Mounting hardware	Tilt mount kit 1.5 in to 4.5 in dia.
Temperature	-40°C to +70°C
Lightning protection	DC-grounded



Mounting Kit: JBXRK-01-TM5

