

Chipsmall Limited consists of a professional team with an average of over 10 year of expertise in the distribution of electronic components. Based in Hongkong, we have already established firm and mutual-benefit business relationships with customers from, Europe, America and south Asia, supplying obsolete and hard-to-find components to meet their specific needs.

With the principle of "Quality Parts, Customers Priority, Honest Operation, and Considerate Service", our business mainly focus on the distribution of electronic components. Line cards we deal with include Microchip, ALPS, ROHM, Xilinx, Pulse, ON, Everlight and Freescale. Main products comprise IC, Modules, Potentiometer, IC Socket, Relay, Connector. Our parts cover such applications as commercial, industrial, and automotives areas.

We are looking forward to setting up business relationship with you and hope to provide you with the best service and solution. Let us make a better world for our industry!



Contact us

Tel: +86-755-8981 8866 Fax: +86-755-8427 6832

Email & Skype: info@chipsmall.com Web: www.chipsmall.com

Address: A1208, Overseas Decoration Building, #122 Zhenhua RD., Futian, Shenzhen, China









DL2000

High Brightness 6" LED Downlight Module



Overview

Heatron's Innovation Series DL2000 recessed downlight module helps luminaire manufacturers expand their product lines and bring new LED fixtures to market quickly and affordably. The Innovation Series provides OEM's access to an advanced technology platform that has met LM79 approvals and is UL8750 recognized.

The advanced optical system offers a visually comfortable presentation while delivering 2100 lumens using a mere 40 watts of energy. Lighting class LEDs are used in conjunction with a mixing chamber and diffusing lens which shields direct view of LEDs. The reflector design balances the luminaire's brightness and provides a uniform, glare-free appearance.

The downlight module features an integrated cast aluminum thermal design, which efficiently transfers heat away from the LEDs using natural convection and ensures optimal performance and long life.

The DL2000 is designed to last 50,000 hours at L70 and is backed by a 5 year limited warranty.

Transforming Your Vision into Higher Performance Solutions





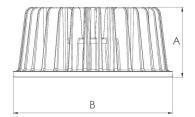


DL2000 6" LED Downlight Module

Mechanical Dimensions

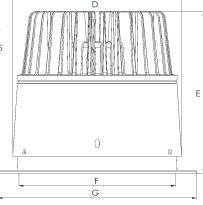
Option 1

Lens, diffuser and retaining ring

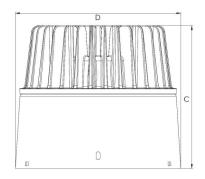


Option 2

Lens, diffuser, lower housing, spring clips and trim ring



Option 3Lens, diffuser and lower housing



| Dimensions | Inches | Millimeters |
|------------|--------|-------------|
| Α | 2.70 | 68.58 |
| В | Ø 6.15 | Ø 156.21 |
| С | 5.60 | 142.24 |
| D | Ø 6.50 | Ø 165.10 |
| Е | 6.25 | 158.75 |
| F | Ø 6.00 | Ø 152.40 |
| G | Ø 7.64 | Ø 194.06 |
| Н | 16.89 | 429.06 |

Indoor Applications

- Retail
- Commercial
- Hospitality
- Institutions
- Health Care

Key Features

- Light intensity exceeds a 150W incandescent or 32W Watt CFL lamp
- 80 CR
- Optimized thermal management for maximum performance, long life and reliability
- 5 year limited warranty
- Rapid regulatory approval of final luminaire enabled by using a UL 8750 class II recognized light module
- Contains no mercury

Product Features

Wiring

- Side exit wiring port supplied with 15" armored aluminum BX cable
- Top exit wiring port supplied with 18" 18-gage wire with strain relief

Lens

- Impact-resistant polycarbonate
- High lumen transmission
- Diffusing for uniform illumination

Heat Sink

 High efficiency integrated heat sink effectively transfers heat away from the LED for reliable operation

Weight

• 2.5 lbs. (1.13 kg)

Testing

• Tested in accordance with IESNA LM79 by an independent laboratory

Lifetime

 Estimated Lumen Depreciation (LM80 standard) 70% of initial lumens (L70) at 50,000 hours

LED Module

1. Integrated cast aluminum heat sink

2. Optical mixing chamber with diffuser and lens

- 3. Lower housing
- 4. Trim ring
- 5. Retaining ring

| Ordering | g Inforn | nation [| | | | | | |
|----------|----------|----------|-------------|---------|-------|-------------|--|----------|
| Internal | Sorios | Internal | Color | Minimum | Beam | Wiring Port | Option | Internal |
| memai | series | internal | Temperature | CRI | Angle | Location | Option | internal |
| JDHT | 6R | A14 | 30 - 3000 K | 80 | 70° | Т Тор | 01 - lens, diffuser and retaining ring | NSA |
| | | | 35 - 3500 K | 80 | | S Side | 02 - lens, diffuser, lower housing and trim ring | |
| | | | 40 - 4000 K | 80 | | | 03 - lens, diffuser and lower housing | |

DL2000 6" LED Downlight Module

Technical Details

| Optical Parameters | |
|---------------------------------|------------------------|
| CCT (Kelvin) | 3000 K, 3500 K, 4000 K |
| Lumen Values | 2100 |
| CRI (min) | 80 |
| Beam Angle | 70 |
| Flectrical Parameters Ta = 25°C | Nominal Maximum |

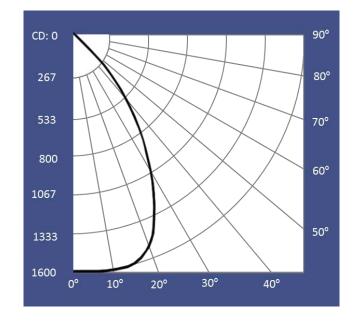
| Electrical Parameters Ta = 25°C | Nominal | Maximum |
|---------------------------------|---------|---------|
| Forward Voltage Volts DC | 38.10 | 40.80 |
| Forward Current Amps | 1.05 | 1.05 |
| Power Consumption Watts (W) | 38.10 | 40.80 |

Operate with a 1050mA constant current LED driver capable of operating up to 48 Watts. Actual wattage may vary by +/-10%. Driver not supplied by Heatron.

| Operating Conditions | Typical | Maximum | | |
|----------------------------------|--------------------|---------|--|--|
| Ambient Operating Temperature °C | 25° | 35° | | |
| Case Temperature °C (Tc) | | 70° | | |
| Storage Temperature Range °C | ge °C -25° to +50° | | | |

Operation beyond recommended maximum levels may result in a reduction of product performance and lifetime.

| Initial Footcandles | | | | | | | | | | |
|--------------------------------------|----------------------------|------------------------|--------------------------|--|--|--|--|--|--|--|
| Distance to Illuminated Plane (feet) | Footcandles Beam Center | Vertical Beam Width | Horizontal Beam Width | | | | | | | |
| <u>\</u> | 24.6 | 11.2 | 11.2 | | | | | | | |
| /10\ | 15.7 | 14.0 | 14.0 | | | | | | | |
| / 12'\ | 10.9 | 16.8 | 16.8 | | | | | | | |
| / 14' | 8.0 | 19.6 | 19.6 | | | | | | | |
| / 16' | 6.2 | 22.4 | 22.4 | | | | | | | |
| / 18' | 4.9 | 25.2 | 25.2 | | | | | | | |
| 20' | 3.9 | 28.0 | 28.0 | | | | | | | |
| / 22' | 3.3 | 30.8 | 30.8 | | | | | | | |



| | men Sumi iges at 25 | |
|--------|------------------------|----------------|
| Zone | Lumens | % of Luminaire |
| 0 - 30 | 1212 | 59.8 |
| 0 - 40 | 1740 | 85.8 |

| Zone | Lumaana | % OI | | | | |
|-------------|---------|-----------|--|--|--|--|
| Zone | Lumens | Luminaire | | | | |
| 0 - 30 | 1212 | 59.8 | | | | |
| 0 - 40 | 1740 | 85.8 | | | | |
| 0 - 60 | 2021 | 99.7 | | | | |
| 0 - 90 2027 | | 100 | | | | |
| Luminan | ce Data | | | | | |


| Candela/M ² | |
|------------------------|------------|
| Angle | Average 0° |
| 45° | 27651 |
| 55° | 1232 |
| 65° | 544 |
| 75° | 339 |
| 85° | 126 |

| Candela Distribution | | | | | | | | |
|----------------------|--|--|--|--|--|--|--|--|
| Candela | | | | | | | | |
| 1573 | | | | | | | | |
| 1582 | | | | | | | | |
| 1596 | | | | | | | | |
| 1353 | | | | | | | | |
| 845 | | | | | | | | |
| 357 | | | | | | | | |
| 13 | | | | | | | | |
| 4 | | | | | | | | |
| 2 | | | | | | | | |
| 0 | | | | | | | | |
| 0 | | | | | | | | |
| | | | | | | | | |

| 1573 |
|------|
| 1582 |
| 1596 |
| 1353 |
| 845 |
| 357 |
| 13 |
| 4 |
| 2 |
| 0 |
| 0 |
| |

Specifications subject to change.

| Coeff | icien | its of | Utili: | zatio | n | | | | | | | | | | | | | |
|-------------------|-------|--|--------|-------|-----|-----|--------|--------|--------|-------|-------|-------|------|-----|-----|-----|-----|-----|
| /it/ | | % Effective Ceiling Cavity Reflectance | | | | | | | | | | | | | | | | |
| m Cavity Ratio | | 80 | % | | | 70 | 0% | | | 50% | | | 30% | | | 10% | | 0% |
| Room | | | | | | 20% | Effect | tive F | loor (| Cavit | y Ref | lecto | ınce | | | | | |
| Ro | 70 | 50 | 30 | 10 | 70 | 50 | 30 | 10 | 50 | 30 | 10 | 50 | 30 | 10 | 50 | 30 | 10 | 0 |
| 0 | 119 | 119 | 119 | 119 | 116 | 116 | 116 | 116 | 111 | 111 | 111 | 106 | 106 | 106 | 102 | 102 | 102 | 100 |
| 1 | 113 | 110 | 108 | 105 | 111 | 108 | 106 | 103 | 104 | 102 | 100 | 100 | 99 | 97 | 97 | 96 | 94 | 93 |
| 2 | 107 | 102 | 97 | 94 | 105 | 100 | 96 | 93 | 97 | 93 | 91 | 94 | 91 | 89 | 91 | 89 | 87 | 85 |
| 3 | 101 | 94 | 89 | 84 | 99 | 93 | 88 | 84 | 90 | 86 | 82 | 88 | 84 | 81 | 88 | 82 | 80 | 78 |
| 4 | 95 | 87 | 81 | 77 | 93 | 86 | 80 | 76 | 84 | 79 | 75 | 82 | 78 | 74 | 80 | 76 | 73 | 72 |
| 5 | 90 | 81 | 75 | 70 | 88 | 80 | 74 | 70 | 78 | 73 | 69 | 76 | 72 | 68 | 75 | 71 | 68 | 66 |
| 6 | 85 | 75 | 69 | 64 | 83 | 74 | 68 | 64 | 73 | 67 | 63 | 71 | 67 | 63 | 70 | 66 | 62 | 61 |
| 7 | 80 | 70 | 63 | 59 | 79 | 69 | 63 | 59 | 68 | 62 | 58 | 67 | 62 | 58 | 66 | 61 | 58 | 56 |
| 8 | 76 | 65 | 59 | 54 | 74 | 65 | 59 | 54 | 64 | 58 | 54 | 63 | 57 | 54 | 62 | 57 | 54 | 52 |
| 9 | 72 | 61 | 55 | 50 | 70 | 61 | 55 | 50 | 60 | 54 | 50 | 59 | 54 | 50 | 58 | 53 | 50 | 48 |
| 10 | 68 | 57 | 51 | 47 | 67 | 57 | 51 | 47 | 56 | 50 | 47 | 55 | 50 | 47 | 54 | 50 | 46 | 45 |







About Heatron LED Integration

Heatron LED Integration helps OEMs reduce costs, speed time to market and ensure superior quality and performance. Heatron LED Integration leverages the engineering disciplines of optical, electrical and mechanical design, with expertise in thermal management.

Offering various levels of integration ranging from design and manufacture of component level LED light engines to turnkey lighting solutions, Heatron designs for a broad range of uses, including indoor, outdoor, commercial, industrial, healthcare and transportation lighting applications.

Heatron, Inc. – Transforming Your Vision into Higher Performance Solutions. For more information about Heatron LED Integration, its products, services and manufacturing, visit www.heatron.com

3000 Wilson Avenue Leavenworth, KS 66048-4637 USA 877.553.9070

P: 1.913.651.4420 • F: 1.913.651.5352 www.heatron.com • sales@heatron.com

ISO 9001 • Registered by Underwriters Laboratories, Inc.

