

Chipsmall Limited consists of a professional team with an average of over 10 year of expertise in the distribution of electronic components. Based in Hongkong, we have already established firm and mutual-benefit business relationships with customers from, Europe, America and south Asia, supplying obsolete and hard-to-find components to meet their specific needs.

With the principle of "Quality Parts, Customers Priority, Honest Operation, and Considerate Service", our business mainly focus on the distribution of electronic components. Line cards we deal with include Microchip, ALPS, ROHM, Xilinx, Pulse, ON, Everlight and Freescale. Main products comprise IC, Modules, Potentiometer, IC Socket, Relay, Connector. Our parts cover such applications as commercial, industrial, and automotives areas.

We are looking forward to setting up business relationship with you and hope to provide you with the best service and solution. Let us make a better world for our industry!



Contact us

Tel: +86-755-8981 8866 Fax: +86-755-8427 6832

Email & Skype: info@chipsmall.com Web: www.chipsmall.com

Address: A1208, Overseas Decoration Building, #122 Zhenhua RD., Futian, Shenzhen, China










Radial Lead Type, Lower Resistance

- Lower resistance type of JUM.
- Suited for Smart Meters.
- Lower temperature range (− 40 to +70°C).
- Adapted to the RoHS directive (2011/65/EU).

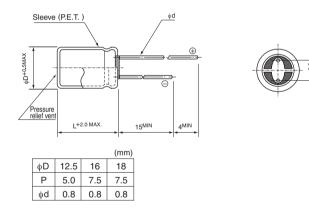




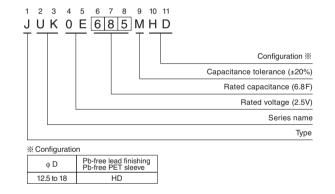
Specifications

Item	Performance Characteristics						
Category Temperature Range	- 40 to +70°C						
Rated Voltage	2.5V						
Rated Capacitance	6.8 to 27F See Note						
Capacitance Tolerance	±20%,20°C						
Stability at Low Temperature	Capacitance (- 40°C) / Capacitance (+20°C) ×100 ≥ 70% ESR (- 40°C) / ESR (+20°C) ≤ 7						
ESR, DCR*	Refer to the table below (20°C). *DC internal resistance						
Endurance	The specifications listed at right shall be met when the capacitors	Capacitance change	Within ±30% of the initial capacitance value				
	are restored to 20°C after the rated voltage is applied for 1000 hours	ESR	300% or less than the initial specified value				
	at 70°C.						
Shelf Life	The specifications listed at right shall be met when the capacitors	Capacitance change	Within ±30% of the initial capacitance value				
	are restored to 20°C after storing the capacitors under no load	ESR	300% or less than the initial specified value				
	for 1000 hours at 70°C.						
Humidity Endurance	The specifications listed at right shall be met when the capacitors are restored to 20°C after the rated voltage is applied for 500 hours	Capacitance change	Within ±30% of the initial capacitance value				
		ESR	300% or less than the initial specified value				
	at 40°C 90%RH.						
Marking	Printed with white color letter on black sleeve.						

Drawing



Type numbering system (Example: 2.5V 6.8F)



• Please refer to page 20 about the end seal configuration.

Dimensions

Rated Voltage (Code)	Rated Capacitance (F)	Code	ESR (Ω) (at 1kHz)	DCR* Typical (Ω)	Case size φ D × L (mm)
	6.8	685	0.075	0.085	12.5 × 31.5
2.5V	12	126	0.060	0.065	16 × 31.5
(0E)	18	186	0.055	0.055	18 × 31.5
	27	276	0.040	0.035	18 × 40

^{*} The listed DCR value is typical and therefore not a guaranteed value.

Note:

The capacitance calculated from discharge time (ΔT) with constant current (i) after 30minuite charge with rated voltage (2.5V).

The discharge current (i) is $0.01 \times \text{rated capacitance}$ (F).

The discharge time (ΔT) measured between 2V and 1V with constant current.

The capacitance calculated bellow.

Capacitance (F) = $i \times \Delta T$