

Chipsmall Limited consists of a professional team with an average of over 10 year of expertise in the distribution of electronic components. Based in Hongkong, we have already established firm and mutual-benefit business relationships with customers from, Europe, America and south Asia, supplying obsolete and hard-to-find components to meet their specific needs.

With the principle of "Quality Parts, Customers Priority, Honest Operation, and Considerate Service", our business mainly focus on the distribution of electronic components. Line cards we deal with include Microchip, ALPS, ROHM, Xilinx, Pulse, ON, Everlight and Freescale. Main products comprise IC, Modules, Potentiometer, IC Socket, Relay, Connector. Our parts cover such applications as commercial, industrial, and automotives areas.

We are looking forward to setting up business relationship with you and hope to provide you with the best service and solution. Let us make a better world for our industry!



### Contact us

Tel: +86-755-8981 8866 Fax: +86-755-8427 6832

Email & Skype: info@chipsmall.com Web: www.chipsmall.com

Address: A1208, Overseas Decoration Building, #122 Zhenhua RD., Futian, Shenzhen, China









# **ODU MEDI-SNAP®**

Miniature circular connectors with Push-Pull locking as well as Break-Away function.

PLASTIC HOUSING METAL HOUSING



### **ODU MEDI-SNAP®**

### **FEATURES**

- 75% lighter than comparable metal connectors
- Minimal requirements in terms of installation and maintenance
- · Space-saving product design
- High chemical resistance
- Fully sterilizable
- Quick mating via Push-Pull locking
- Easy-to-release Break-Away function

### **APPLICATIONS**

- Medical
- Industrial
- Digital test and measurement



All shown connectors are according to IEC 61984:2008 (VDE 0627:2009); connectors without breaking capacity (COC).

ODU MEDI-SNAP is UL-approved under File E110586.

All dimensions are in mm.

Some figures are for illustrative purposes only.
Subject to change without notice. Errors and omissions excepted.
We reserve the right to change our products and their technical specifications at any time in the interest of technical improvement.
This publication supersedes all prior publications.

This publication is also available as a PDF file that can be downloaded from  ${\bf www.odu\text{-}usa.com}.$ 

Issue: 2018-05

# TABLE OF CONTENTS

	numbers
THE ODU CORPORATE GROUP	<u>4</u>
PRODUCT INFORMATION	10
The complete series of ODU connectors at a glance	
The circular connector with plastic and metal housing	
Functional principle of the Push-Pull locking	
Functional principle of the Break-Away function	
Facts & figures	
CONFIGURATION GUIDELINE	18
Correct configuring — step by step	
ODU MEDI-SNAP® WITH PLASTIC HOUSING	24
SIZE 1	
Summary	26
Styles	
Keyings	37
Contact inserts and PCB layouts	
Cable collet system	44
Accessories	<u>45</u>
SIZE 2	
Summary	<u>54</u>
Styles	
Keyings	<u>60</u>
Contact inserts and PCB layouts	<u>61</u>
Cable collet system	
Accessories	<u>67</u>
ODU MEDI-SNAP® WITH METAL HOUSING	<u>72</u>
SIZE 1	
Summary	
Styles	76
Keyings	<u>80</u>
Contact inserts and PCB layouts	
Cable collet system	
Accessories	<u>87</u>
TOOLS, CRIMP INFORMATION, PROCESSING INSTRUCTIONS, ACCESSORIES	92
Crimping tools/assembly tools	94
Spanner wrench	
Wrench for device front nuts	
Removal tools for crimp-clip-contacts	<u>97</u>
TECHNICAL INFORMATION	. <u>98</u>
International protection classes acc. IEC 60529:2013 (VDE 0470-1:2014)	100
Housing materials and insulator materials	
Termination technologies	
Conversions/AWG	
Current load of turned contacts	
Operating voltage	
Autoclaving	
Tochnical torms	100

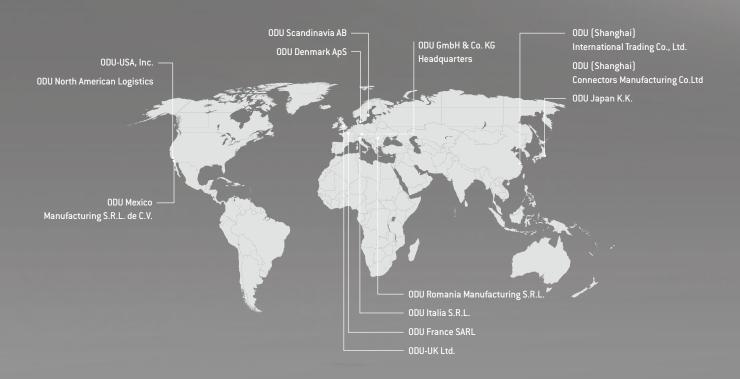
# APERFECT ALLIANCE.

CREATING CONNECTIONS, BUILDING ALLIANCES, COLLABO-RATING INTO THE FUTURE: WHETHER TWO TECHNICAL COMPONENTS COME TOGETHER TO FORM A UNIT OR PEOPLE COME TOGETHER TO STRIVE FOR GREAT RESULTS — THE KEY IS TO ASPIRE IN ACHIEVING SUPERB RESULTS. THIS GOAL DRIVES OUR WORK. PERFECT CONNECTIONS THAT INSPIRE AND DELIVER ON THE PROMISES.





# ODU WORLDWIDE



### **ODU GROUP OVERVIEW**

- More than 75 years of experience in connector technology
- A turnover of 170 million Euro
- Over 1,900 employees worldwide
- 9 sales subsidiaries in China, Denmark, France, Germany, Italy, Japan, Sweden, the UK and the US as well as
   5 production and logistics sites
- All technologies under one roof: Design and development, machine tool and special machine construction, injection, stamping, turning, surface technology, assembly and cable assembly

As of February 2018

### **CERTIFIED QUALITY**

- DIN EN ISO 9001
- IATF 16949
- DIN EN ISO 14001
- ISO 13485
- Wide range of UL, CSA, VG and DVA licenses
- UL certified cable assembly

For a complete list of our certifications, please visit our website.

ODU'S PRODUCT PORTFOLIO.





### COMPACT MODULAR CONNECTOR SOLUTIONS

- Application-specific hybrid interface
- For manual mating and automatic docking
- The highest packing density
- Flexible modular construction
- Multitude of data transmission modules
- · Variety of locking options available
- For the transmission of signals, power, high current, high voltage, coax, high-speed data, fiber optics and other media such as air or fluid.
- Mating cycles scalable as required from 10,000 to over 100,000 (1 million)



### PUSH-PULL CIRCULAR CONNECTORS

- · Circular connector series in robust metal or plastic housing
- Contacts for soldering, crimping and PCB termination
- Optional selectable Push-Pull locking ensuring a secure connection at all times as well as easy to release Break-Away function
- 2 up to 55 contacts
- · Autoclavable for medical applications
- Hybrid inserts for combined transmission



### **ELECTRICAL CONTACTS**

- · Versatile connector technologies
- · Outstanding reliability, lifetime and durability
- Up to 1 million mating cycles
- Current-carrying capacity of up to 2,400 amperes and more
- Rugged contact systems, suitable even for harsh environments
- · Economical solutions for automatic processing





### HEAVY-DUTY & DOCKING AND ROBOTIC CONNECTOR SOLUTIONS

- Extremely durable even under extreme / harsh environments
- Interference-free and secure connection, even under vibration
- Up to 500 A (higher currents upon request)
- High contact security due to the springwire technology
- High pin density due to a minimum contact
  diameter.
- Low contact resistance



### APPLICATION AND CUSTOMER-SPECIFIC SOLUTIONS

- Contacts, connectors and assemblies for the highest technical requirements as well as special applications
- First-class implementation expertise
- High level of vertical manufacturing all competences and key technologies under one roof
- Expert advice based on mutual partnership
- Fast development and production



### CABLE ASSEMBLY

- Complete systems from a single source based on years of assembly expertise
- State-of-the-art production facilities with 100% end testing, high-voltage testing, component testing and pressure testing up to 100 bar
- Cleanroom production
- Hot-melt and high-pressure injection molding
- Customer-specific labeling
- Rapid prototyping of samples



### HIGH PERFORMANCE CONNECTOR TECHNOLOGY FOR DEMANDING KEY MARKETS

Customers rely on ODU technology wherever first-class, high-performance connector solutions are required. All our skills go into our products to ensure your success. In addition to the top quality, reliable stability and maximum flexibility in customer-specific requirements, our products also stand for dynamics, reliability, safety, precision, efficiency and sustainability. And they guarantee unrestricted functionality for the final product due to our high quality connectors. ODU — A PERFECT ALLIANCE.

### APPLICATION-SPECIFIC SOLUTIONS

Demands that can't be pigeon-holed call for creative specialists who think outside the box. ODU offers the type of expertise that focuses solely on the specific requirements of our customers. For every development order we get, we not only perform a thorough check to make sure it's feasible, we intensively incorporate our customers in the ongoing design process. This guarantees an impressive, custom-fit final result. Our solutions are frequently based on the modifications of our products, especially for the ODU MINI-SNAP and ODU-MAC connectors.



### HIGH LEVEL OF VERTICAL INTEGRATION

ODU combines all the competences and key technologies for the connector manufacturing. These include design and development, machine tool and special machine construction, injection, stamping, turning, surface technology, assembly and cable assembly and our own test laboratory.

### INDIVIDUAL CABLE ASSEMBLY

Our production skills together with our cutting edge production facilities from Europe, China and the USA enable us to deliver to our customers locally tested assemblies and also global ones.



ODU MEDI-SNAP®



# PRODUCT INFORMATION

The complete series of UDU connectors at a glance	12
The circular connector with plastic and metal housing	<u>13</u>
Functional principle of the Push-Pull locking	<u>14</u>
Functional principle of the Break-Away function	<u>15</u>
Facts & figures	16

## THE COMPLETE SERIES OF **ODU CONNECTORS AT A GLANCE**

	Keying	Size	No. of possible mechanical keyings	Plug diameter in mm	Max. cable diameter in mm	Number of max. contacts	Solder	Crimp	PCB	IP protection degree IEC 60529:2013 in mated condition	IP protection degree IEC 60529:2013 in unmated condition	Housing material	From page
ODU MEDI-SNAP® PLASTIC	, ve									Un to		PSU Gray, Black, White	<u>24</u>
	Pin and groove	1	6	13.7	6.5	14	•	•	•	Up to IP 67	IP 50	PEI Gray, Black	
	Pin and groove	2	3	18.5	9.2	26	•		•	Up to IP 64	IP 50	PSU Gray	<u>52</u>
ODU MEDI-SNAP® METAL	Pin and groove	1	3	14	6.5	14	•	•	•	Up to IP 64	Up to IP 68	Metal (Brass)	<u>72</u>

### FURTHER PRODUCTS OF THE ODU PUSH-PULL CIRCULAR CONNECTOR SERIES.











- Keying over pin and groove
- 2-40 contacts
- 6 sizes
- IP 50 and IP 68
- Contacts for solder, crimp Plastic connector plug and PCB termination
- Keying over half-shell
- 2–27 contacts
- Low weight
- IP 67
- 3 sizes
- housing
- Keying over half-shell
- 2-27 contacts/ mixed inserts
- 5 sizes
- IP 50 and IP 68 with same IP 50 and IP 68 with same outer diameter possible
- Contacts for solder, crimp Contacts for solder, crimp and PCB termination
- Keying over insulator
- 2-10 contacts/ mixed inserts
- 3 sizes
- outer diameter possible
  - and PCB termination
- Push-Pull and Break-Away version
- 3-55 contacts
- 6 sizes
- Watertight IP 68
- Easy-Clean and High-Density version
- Tested acc. MIL
- Low weight (aluminium connector plug housing)

# THE CIRCULAR CONNECTOR WITH PLASTIC AND METAL HOUSING



The ODU MEDI-SNAP combines distinctive coding options with over 2,000 mating cycles. The efficient plastic connector is available both with user-friendly Push-Pull locking and the easy-to-release Break-Away function, which comes as a premolded plug & play solution.

Its space-saving product design enables top performance even in the smallest available construction space. Further due to its plastic housing, this connector is up to 75% lighter than comparable metal products.

The great diversity makes the ODU MEDI-SNAP perfectly suited to your requirements in medical technology, industrial electronics as well as digital test and measurement technology.

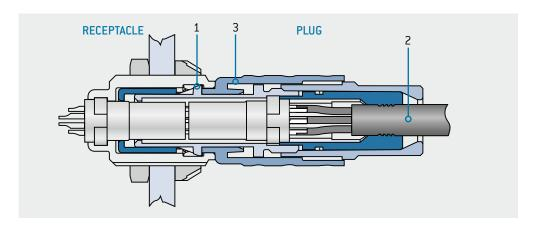
### **VERSATILE CONFIGURATION OPTIONS**

There are 7 color keyings, up to 6 mechanical keyings, 2 sizes, 3 termination types and a wide range of different contact inserts available

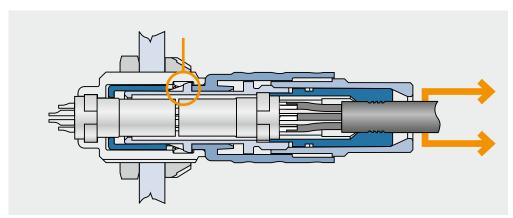
# FUNCTIONAL PRINCIPLE OF THE PUSH-PULL LOCKING

Push-Pull locking systems have a **highly user-friendly locking mechanism**. When the connector is mated with the receptacle, the connector's locking fingers 1 will lock into place in the receptacle and form a **dependable connection** between both parts. It **cannot be separated** by pulling on the connector's cable 2. Instead, the connector can easily be separated from the receptacle **by pulling on the outer housing 3**. Push-pull connectors from ODU are available in 2 different standard sizes with diameters from 13.7 mm to 18.5 mm.

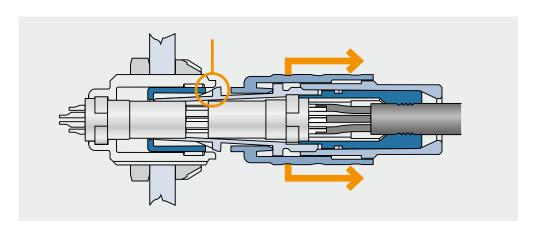
Connector in **mated** condition



Pulling on the cable or back nut will lock the "fingers" firmly in place in the receptacle's locking groove. This prevents the connector from being disconnected.




But pulling on the outer housing will cause the fingers to emerge from the locking groove, making it easy to disconnect the connector.



# FUNCTIONAL PRINCIPLE OF THE BREAK-AWAY FUNCTION

The ODU MEDI-SNAP with Break-Away function was designed for connections that can be mated or unmated in seconds.

One pull on the cable is enough to unmate the connection. If the cable is slightly pulled, then the connector is held in place via the snap fits in the receptacle. If greater force is exerted when pulling the cable, then the snap-in connection and the connector are unmated. The ODU Break-Away connectors are available in 2 different standard sizes in diameters from 13.4 to 18 mm.



Connector in **unmated** condition

# IMPORTANT ISSUES AT A GLANCE

#### **CERTIFICATION**

ODU is certified in accordance with DIN EN ISO 9001, ISO/TS 16949, DIN EN ISO 14001, ISO 13485.

We also have various certifications for cable assembly from UL, CSA, VG and VDE, UL.

#### WIDE VARIETY OF VERSION

- Plastic housing in 2 sizes
- Metal housing in one size
- Outer diameter of 13.4 mm to 18.5 mm
- 2 to 26 contacts
- IP 50, IP 64 and IP 67
- Overmolded as well as freely configurable solutions

#### APPLICATIONS AND MATERIALS

The ODU MEDI-SNAP housings are available in plastic (PSU gray/black as well as PEI black) or brass. Special material housing in PSU white or PEI gray available on request.

The variety of the ODU MEDI-SNAP allows it to adapt to your requirements in medical technology, industrial electronics as well as digital measurement and testing technology.

Under general application conditions, the temperature range of the ODU MEDI-SNAP lies between  $-50\,^{\circ}\text{C}$  and a maximum of  $+120\,^{\circ}\text{C}$ , even up to  $+134\,^{\circ}\text{C}$  in the case of autoclavable connectors (see pag  $\underline{107}$ ).

### **TURNED CONTACTS**

Turned contacts are available in diameter 0.5 mm to 2 mm in the following termination types:

#### Solder, crimp and PCB

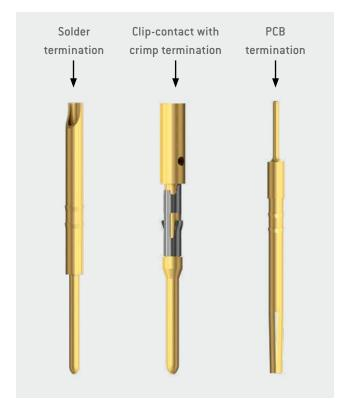
Mating cycles > 5.000
Material Brass
Plating Ni and Au

#### **TERMINATION TECHNOLOGIES**

	Insulator material PEEK	Contact material <sup>Ms</sup>
Crimp termination <sup>1</sup>	•	•
Solder termination	•	•
PCB termination (on PCB)	•	•

 $<sup>^{\</sup>rm 1}$  Crimp-clip contacts available with diameters of 0.7 mm and 0.9 mm.

### STANDARD PIN CONTACTS



Information on diameters, termination types and current carrying capacity can be found after the inserts.

# FOR YOUR NOTES



ODU MEDI-SNAP®




# **CONFIGURATION GUIDELINE**

Correct configuring – step by step

# BIT BY BIT TO THE PERFECT CONNECTION

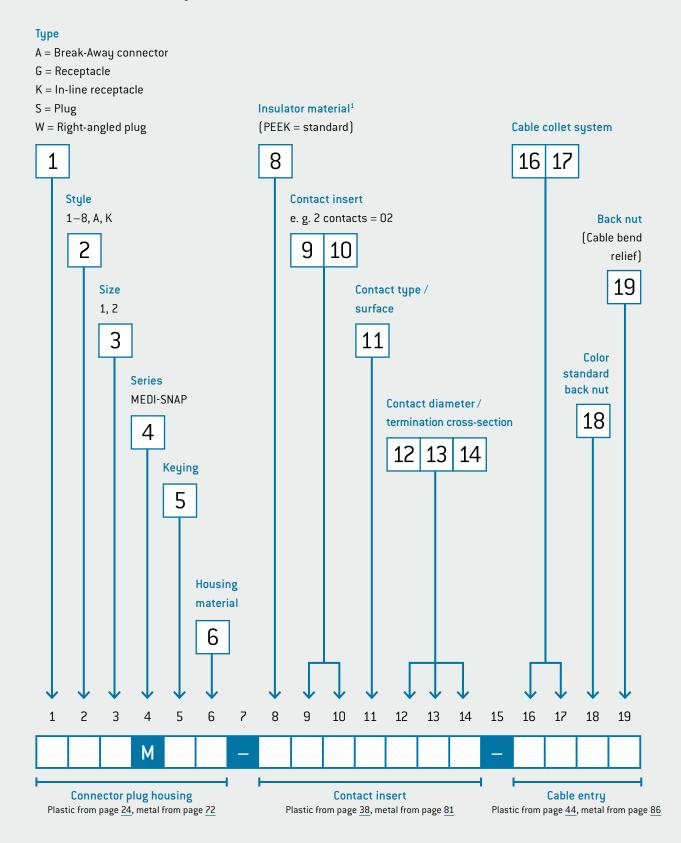
ODU offers you high-quality connectors and comprehensive service for the complete assembly. From connectors to watertight grouting, we provide the complete system from a single source.



### YOUR WAY TO AN INDIVIDUAL CONNECTION:

### HOW TO CONFIGURE WITH THE PART NUMBER KEY

This shows you how ODU's part number key is composed. In the first part of the configuration, select the connector plug housing (such as style and size) of the connector. In the middle part of the part number key, you configure the contact insert and then the cable entry.



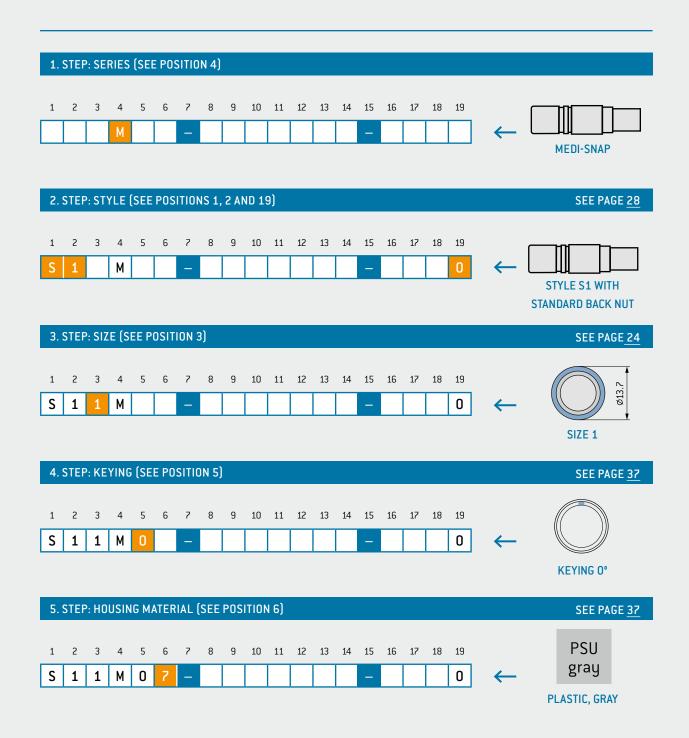
 $<sup>^{\</sup>mbox{\scriptsize 1}}$  Other insulation materials on request.

### CORRECT CONFIGURING — STEP BY STEP

The perfect product for you in just a few steps. These stepby-step instructions show you how to configure your own individual product with the ODU part number key based on a sample configuration.



Connector in style 1/size 1/series ODU MEDI-SNAP/keying 0°/connector plug housing plastic, gray/insulator PEEK / 14 contacts / pin (solder) Au / termination cross-section AWG 28 / cable diameter 5.3–6.5 mm / standard back nut in the color blue



**BLUE** 

#### 6. STEP: INSULATOR MATERIAL (SEE POSITION 8) 5 6 7 8 9 10 11 12 13 14 15 16 17 18 19 S 1 1 М 0 7 0 **PEEK** 7. STEP: CONTACT INSERT (SEE POSITIONS 9 AND 10) SEE PAGE 38 1 2 3 4 5 6 7 8 9 10 11 12 13 14 15 16 17 18 19 S 1 1 M 0 7 Р 0 14 CONTACTS 8. STEP: CONTACT TYPE / SURFACE (SEE POSITION 11) 6 7 8 9 10 11 12 13 14 15 16 17 18 19 1 4 S 1 0 0 1 SOLDER (PIN) 9. STEP:CONTACT DIAMETER (SEE POSITION 12) 1 2 3 4 5 6 7 8 9 10 11 12 13 14 15 16 17 18 19 S 1 0 7 1 M 1 4 М 0 DIAMETER 0.5 mm 10. STEP: TERMINATION CROSS-SECTION (SEE POSITIONS 13 AND 14) 1 2 3 4 5 6 7 8 9 10 11 12 13 14 15 16 17 18 19 S | 1 | 7 С 0 1 М 0 1 4 М **AWG 28** 11. STEP: CABLE COLLET SYSTEM (SEE POSITIONS 16 AND 17) 3 4 6 7 8 9 10 11 12 13 14 15 16 17 18 19 S | 1 | 1 М 0 7 1 4 М С С 0 0 MIN. CABLE DIAMETER 5.3 mm MAX. CABLE DIAMETER 6.5 mm 12. STEP: COLOR STANDARD BACK NUT (SEE POSITION 18) SEE PAGE 45 9 10 11 12 13 14 15 16 17 18 19 3 8 回 6 7 С 1 1 М 0 1 4 С 0 М



ODU MEDI-SNAP®



# ODU MEDI-SNAP® WITH PLASTIC HOUSING SIZE 1

Summary	26
Styles	28
Geyings	37
Contact inserts and PCB layouts	38
Cable collet system	44
Accessories	45