# imall

Chipsmall Limited consists of a professional team with an average of over 10 year of expertise in the distribution of electronic components. Based in Hongkong, we have already established firm and mutual-benefit business relationships with customers from, Europe, America and south Asia, supplying obsolete and hard-to-find components to meet their specific needs.

With the principle of "Quality Parts, Customers Priority, Honest Operation, and Considerate Service", our business mainly focus on the distribution of electronic components. Line cards we deal with include Microchip, ALPS, ROHM, Xilinx, Pulse, ON, Everlight and Freescale. Main products comprise IC, Modules, Potentiometer, IC Socket, Relay, Connector. Our parts cover such applications as commercial, industrial, and automotives areas.

We are looking forward to setting up business relationship with you and hope to provide you with the best service and solution. Let us make a better world for our industry!



## Contact us

Tel: +86-755-8981 8866 Fax: +86-755-8427 6832 Email & Skype: info@chipsmall.com Web: www.chipsmall.com Address: A1208, Overseas Decoration Building, #122 Zhenhua RD., Futian, Shenzhen, China





# KBJ4005G - KBJ410G

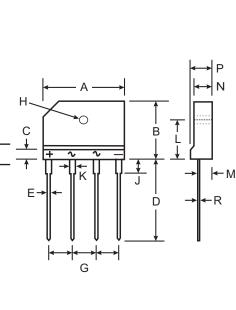
### 4.0A GLASS PASSIVATED BRIDGE RECTIFIER

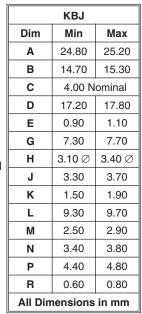
#### **Features**

- Glass Passivated Die Construction
- High Case Dielectric Strength of 1500V<sub>RMS</sub>
- Low Reverse Leakage Current
- Surge Overload Rating to 120A Peak
- Ideal for Printed Circuit Board Applications
- UL Listed Under Recognized Component Index, File Number E94661
- Lead Free Finish, RoHS Compliant (Note 4)

#### **Mechanical Data**

- Case: KBJ
- Case Material: Molded Plastic. UL Flammability Classification Rating 94V-0
- Moisture Sensitivity: Level 1 per J-STD-020C
- Terminals: Finish Tin. Plated Leads, Solderable per MIL-STD-202, Method 208 (23)
- Polarity: Molded on Body
- Mounting: Through Hole for #6 Screw
- Mounting Torque: 5.0 in-lbs Maximum
- Ordering Information: See Last Page
- Marking: Type Number
- Weight: 4.6 grams (approximate)





### Maximum Ratings and Electrical Characteristics @ T<sub>A</sub> = 25°C unless otherwise specified

Single phase, half wave, 60Hz, resistive or inductive load. For capacitive load, derate current by 20%.

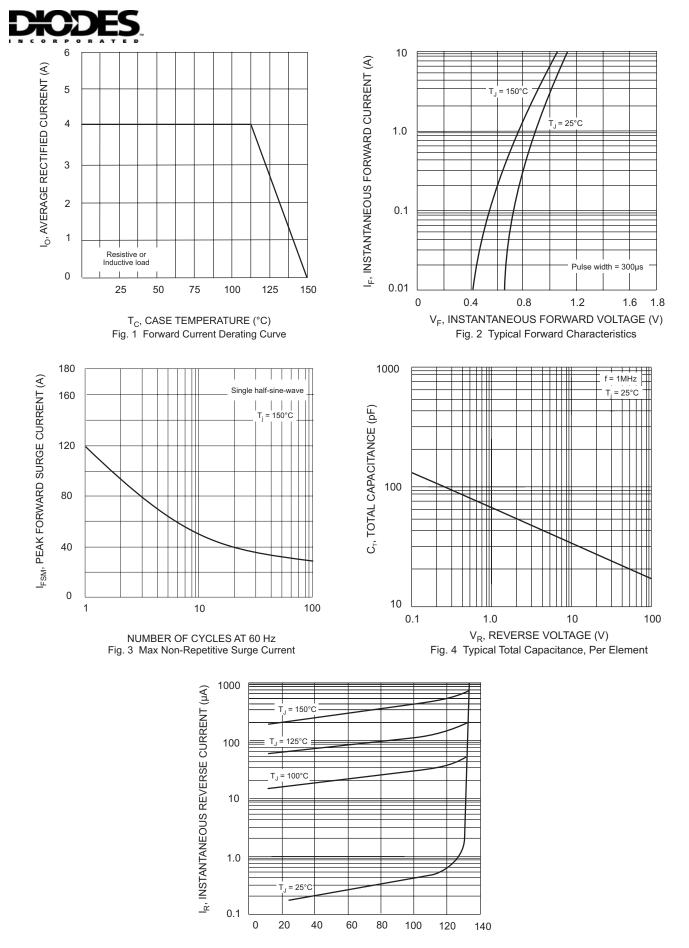
Characteristic	Symbol	KBJ 4005G	KBJ 401G	KBJ 402G	KBJ 404G	KBJ 406G	KBJ 408G	KBJ 410G	Unit
Peak Repetitive Reverse Voltage Working Peak Reverse Voltage DC Blocking Voltage	V <sub>RRM</sub> V <sub>RWM</sub> V <sub>R</sub>	50	100	200	400	600	800	1000	V
RMS Reverse Voltage	V <sub>R(RMS)</sub>	35	70	140	280	420	560	700	V
Average Rectified Output Current @ $T_C = 115^{\circ}C$	I <sub>O</sub>	4.0				Α			
Non-Repetitive Peak Forward Surge Current, 8.3 ms single half-sine-wave superimposed on rated load	I <sub>FSM</sub>	120			А				
Forward Voltage per element @ I <sub>F</sub> = 2.0A	V <sub>FM</sub>	1.0			V				
$ \begin{array}{ccc} \mbox{Peak Reverse Current} & @ T_C = 25^\circ\mbox{C} \\ \mbox{at Rated DC Blocking Voltage} & @ T_C = 125^\circ\mbox{C} \\ \end{array} $	I <sub>RM</sub>	5.0 500			μA				
I <sup>2</sup> t Rating for Fusing, t <8.3ms (Note 3)	l <sup>2</sup> t	60			A <sup>2</sup> s				
Typical Total Capacitance per Element (Note 1)	CT	40			pF				
Typical Thermal Resistance (Note 2)	R <sub>0</sub> JC	5.5		°C/W					
Operating and Storage Temperature Range	Tj, TSTG	-65 to +150			°C				

Notes: 1. Measured at 1.0 MHz and applied reverse voltage of 4.0V DC.

2. Thermal resistance from junction to case per element. Unit mounted on 75 x 75 x 1.6mm aluminum plate heat sink.

3. Non-repetitive, for t >1ms and <8.3ms.

4. RoHs revision 13.2.2003. Glass and High Temperature Solder Exemptions Applied, see EU Directive Annex Notes 5 and 7.



PERCENT OF RATED PEAK REVERSE VOLTAGE (%) Fig. 5 Typical Reverse Characteristics



#### Ordering Information (Note 5)

Device	Packaging	Shipping		
KBJ4005G	KBJ	20/Tube		
KBJ401G	KBJ	20/Tube		
KBJ402G	KBJ	20/Tube		
KBJ404G	KBJ	20/Tube		
KBJ406G	KBJ	20/Tube		
KBJ408G	KBJ	20/Tube		
KBJ410G	KBJ	20/Tube		

Notes: 5. For packaging details, visit our website at http://www.diodes.com/datasheets/ap02008.pdf

#### IMPORTANT NOTICE

Diodes Incorporated and its subsidiaries reserve the right to make modifications, enhancements, improvements, corrections or other changes without further notice to any product herein. Diodes Incorporated does not assume any liability arising out of the application or use of any product described herein; neither does it convey any license under its patent rights, nor the rights of others. The user of products in such applications shall assume all risks of such use and will agree to hold Diodes Incorporated and all the companies whose products are represented on our website, harmless against all damages.

#### LIFE SUPPORT

Diodes Incorporated products are not authorized for use as critical components in life support devices or systems without the expressed written approval of the President of Diodes Incorporated.