

Chipsmall Limited consists of a professional team with an average of over 10 year of expertise in the distribution of electronic components. Based in Hongkong, we have already established firm and mutual-benefit business relationships with customers from, Europe, America and south Asia, supplying obsolete and hard-to-find components to meet their specific needs.

With the principle of "Quality Parts, Customers Priority, Honest Operation, and Considerate Service", our business mainly focus on the distribution of electronic components. Line cards we deal with include Microchip, ALPS, ROHM, Xilinx, Pulse, ON, Everlight and Freescale. Main products comprise IC, Modules, Potentiometer, IC Socket, Relay, Connector. Our parts cover such applications as commercial, industrial, and automotives areas.

We are looking forward to setting up business relationship with you and hope to provide you with the best service and solution. Let us make a better world for our industry!



Contact us

Tel: +86-755-8981 8866 Fax: +86-755-8427 6832

Email & Skype: info@chipsmall.com Web: www.chipsmall.com

Address: A1208, Overseas Decoration Building, #122 Zhenhua RD., Futian, Shenzhen, China







Glass Passivated Bridge Rectifiers



KBP2005G-G Thru. KBP210G-G

Reverse Voltage: 50 to 1000V

Forward Current: 2.0 Amp

RoHS Device

Features

-Surge overload rating -60 amperes peak.

-Ideal for printed circuit board.

-UL recognized file # E349301



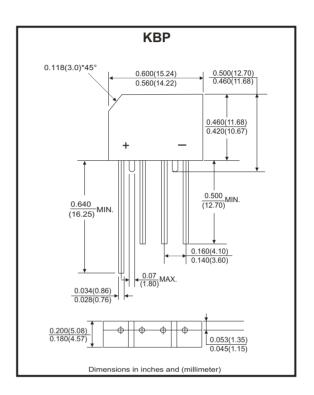
Mechanical Data

-Case: Molded plastic body over passivated junctions.

-Epoxy: UL 94V-0 rate flame retardant.

-Polarity: Polarity symbols marked on case.

-Mounting position: Any



Maximum ratings and electrical characteristics

Rating at 25°C ambient temperature unless otherwise specified. Single phase, half wave ,60Hz, resistive or inductive load. For capacitive load, derate current by 20%

Parameter	Symbol	KBP 2005G-G	KBP 201G-G	KBP 202G-G	KBP 204G-G	KBP 206G-G	KBP 208G-G	KBP 210G-G	Unit
Maximum Recurrent Peak Reverse Voltage	V _{RRM}	50	100	200	400	600	800	1000	V
Maximum RMS Bridge Input Voltage	V _{RMS}	35	70	140	280	420	560	700	V
Maximum DC Blocking Voltage	VDC	50	100	200	400	600	800	1000	V
Maximum Average Forward Rectified Output Current @T _A =50°C	I _(AV)	2.0			А				
Peak Forward Surge Current , 8.3ms Single Half Sine-Wave Super Imposed On Rated Load	Ігѕм	60			А				
Maximum Forward Voltage Drop Per Bridge Element at 2.0A Peak	VF	1.1			V				
Maximum Reverse Current at Rated DC Blocking Voltage Per Element	lr	10.0			μA				
Maximum Reverse Current at Rated DC Blocking Voltage Per Element @TJ=100°C	IR	1.0			mA				
Operating Temperature Range	TJ	-55 to +150			°C				
Storage Temperature Range	Тѕтс	-55 to +150			°C				

Company reserves the right to improve product design, functions and reliability without notice.

Glass Passivated Bridge Rectifiers



Rating and Characteristics Curves (KBP2005G-G Thru. KBP210G-G)

Fig.1 - Derating Curve Output Rectified Current

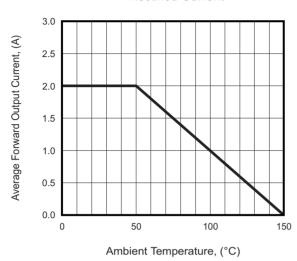


Fig.3 - Typical Forward Characteristics

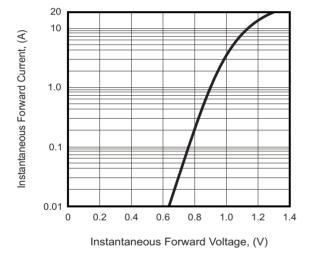


Fig.2 - Max. Forward Surge Current

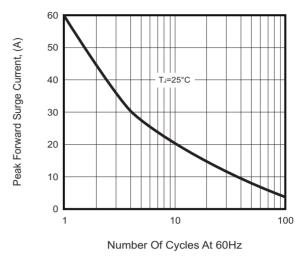
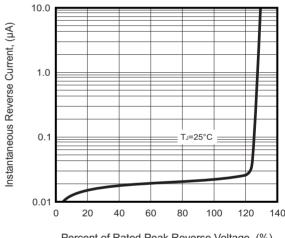


Fig.4 - Typical Reverse Characteristics

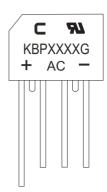


Percent of Rated Peak Reverse Voltage, (%)



Marking Code

Part Number	Marking code	Packaging
KBP2005GB-G	KBP2005G	BULK
KBP201GB-G	KBP201G	BULK
KBP202GB-G	KBP202G	BULK
KBP204GB-G	KBP204G	BULK
KBP206GB-G	KBP206GB	BULK
KBP208GB-G	KBP208G	BULK
KBP210GB-G	KBP210G	BULK
KBP2005GP-G	KBP2005G	TUBE
KBP201GP-G	KBP201G	TUBE
KBP202GP-G	KBP202G	TUBE
KBP204GP-G	KBP204G	TUBE
KBP206GP-G	KBP206G	TUBE
KBP208GP-G	KBP208G	TUBE
KBP210GP-G	KBP210G	TUBE



XXX / XXXX = Product type marking code

☐ = Compchip Logo

Note:

1) Suffix code after part number to specify packaging item .

Packaging	Code
BULK PACK	В
TUBE PACK	Р

Standard Packaging

Case Type	BULK PACK			
	BOX (pcs)	CARTON (pcs)		
КВР	500	5,000		

Case Type	TUBE PACK			
	TUBE (pcs)	BOX (pcs)		
КВР	30	1,200		